Trin

ech

₫

റ

**OFFICIAL BALLOT** General Election Tuesday, November 2, 2010 Tuscola County, Michigan Akron Township, Precinct 1

TO VOTE: Complete the arrow opposite each choice as shown: -----

Trim

PER

Page-

IMPORTANT: To mark your ballot, use only a black or blue ink pen. DO NOT USE ANY OTHER INK COLOR!

- PARTISAN SECTION: To vote the partisan section of the ballot, you may cast a "straight ticket," a "split ticket" or a "mixed ticket."
- Straight Ticket: Vote the party of your choice. Nothing further need be done in the partisan section.
- Split Ticket: You may vote a straight ticket AND vote for individual candidates of your choice.
- Mixed Ticket: Vote for the individual candidates of your choice in each office.

NONPARTISAN and PROPOSAL SECTIONS of the ballot (if any) must be voted separately.

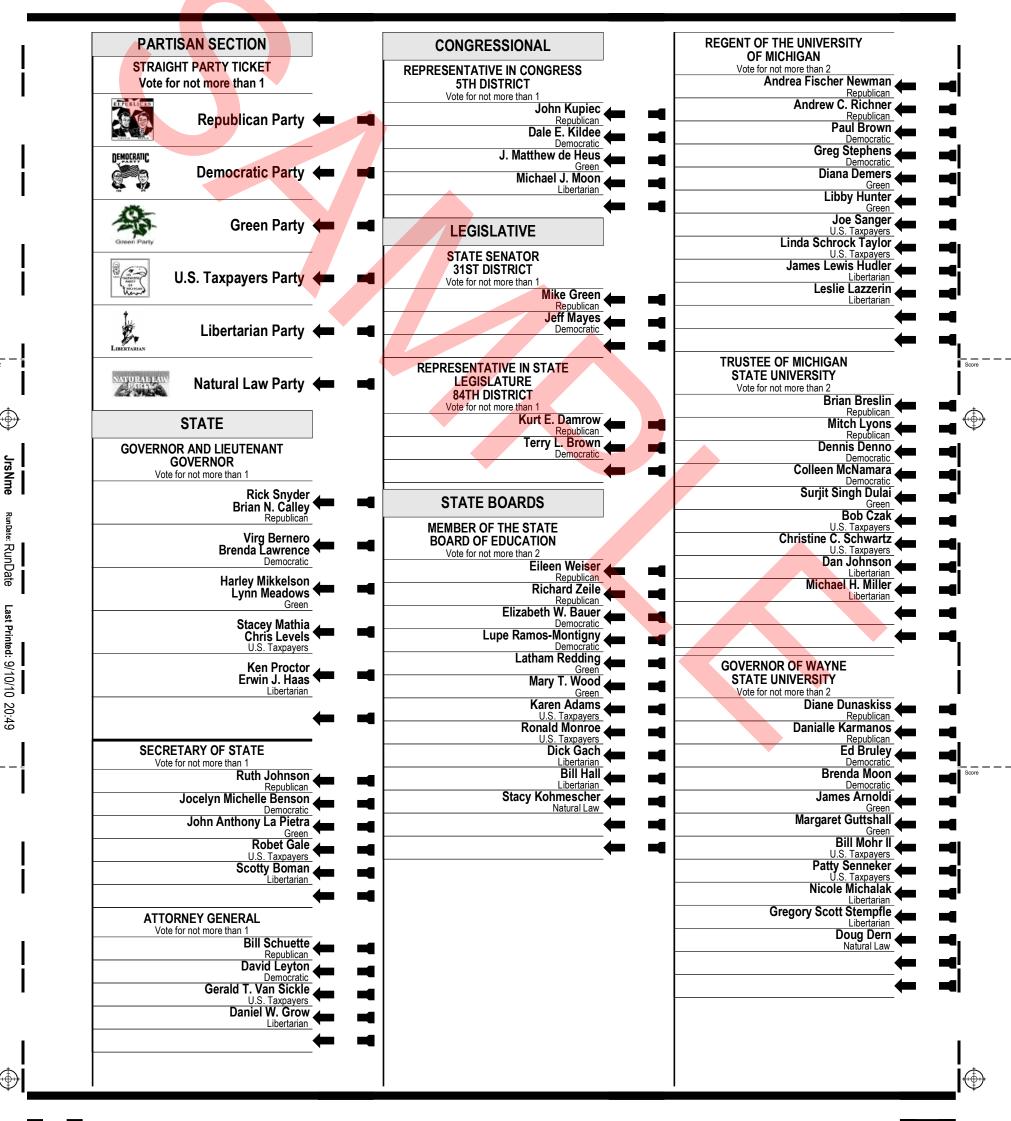
DO NOT vote for more candidates than indicated under each office title.

WRITE-IN CANDIDATES: To vote for a candidate whose name is not printed on the ballot, write or place the name of that candidate in the blank space provided and complete the arrow. This must be done even if you cast a straight party vote. Do not cast a write-in vote for a candidate whose name is already printed on the ballot for that office.

CHECK BOTH SIDES OF BALLOT: This ballot has two sides. Be certain to check the reverse side of the ballot.

WHEN YOU HAVE COMPLETED VOTING: Place the ballot in the secrecy sleeve so that votes cannot be seen and the numbered stub is visible. Return the ballot to the election official stationed at the tabulator. (If voting by absentee ballot, follow the instructions provided by the clerk for returning the ballot.)

NOTE: If you make a mistake, return your ballot to the election official and obtain a new ballot. Do not attempt to erase or correct any marks made in error.



VOTE BOTH FRONT AND BACK OF BALLOT

Run Date:

» RunDate

Last Printed: 9/10/\*

Trin

Optech

Trim

PER

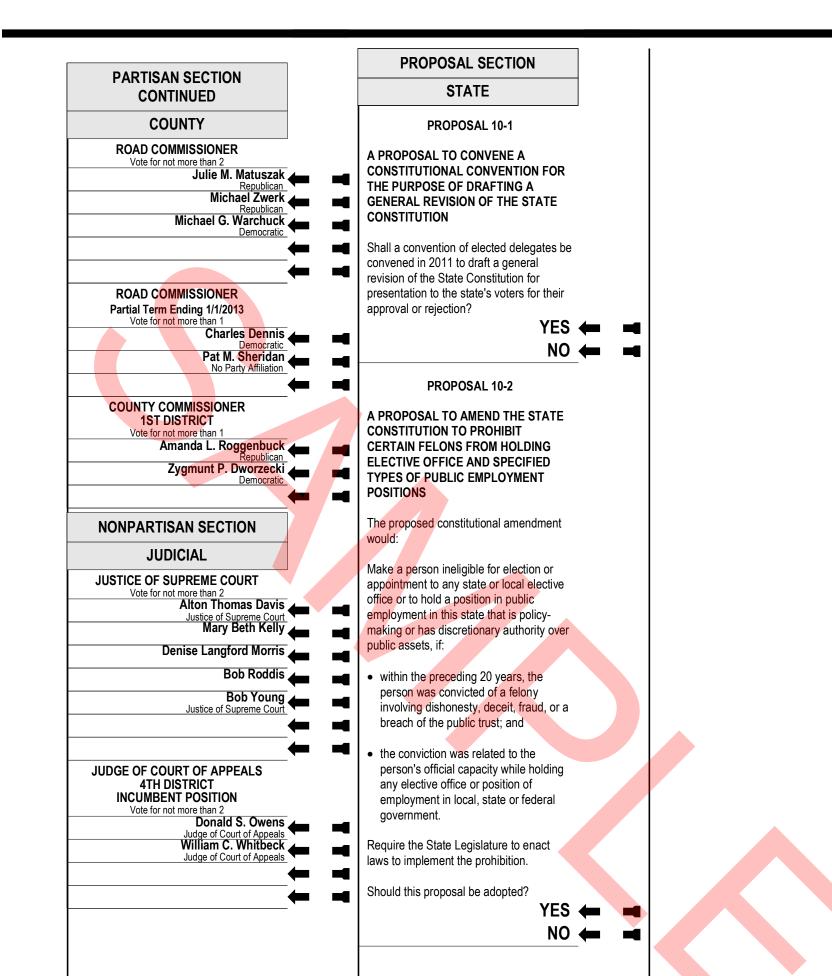
Score 3


Score 2

JrsNme

RunDate: RunDate

Last Printed: 9/10/\*





# **OFFICIAL BALLOT General Election** Tuesday, November 2, 2010 Tuscola County, Michigan Almer Charter Township, Precinct 1

TO VOTE: Complete the arrow opposite each choice as shown: -----

Trim

PER

Page-

IMPORTANT: To mark your ballot, use only a black or blue ink pen. DO NOT USE ANY OTHER INK COLOR!

PARTISAN SECTION: To vote the partisan section of the ballot, you may cast a "straight ticket," a "split ticket" or a "mixed ticket."

Straight Ticket: Vote the party of your choice. Nothing further need be done in the partisan section.

Split Ticket: You may vote a straight ticket AND vote for individual candidates of your choice.

Mixed Ticket: Vote for the individual candidates of your choice in each office.

NONPARTISAN and PROPOSAL SECTIONS of the ballot (if any) must be voted separately.

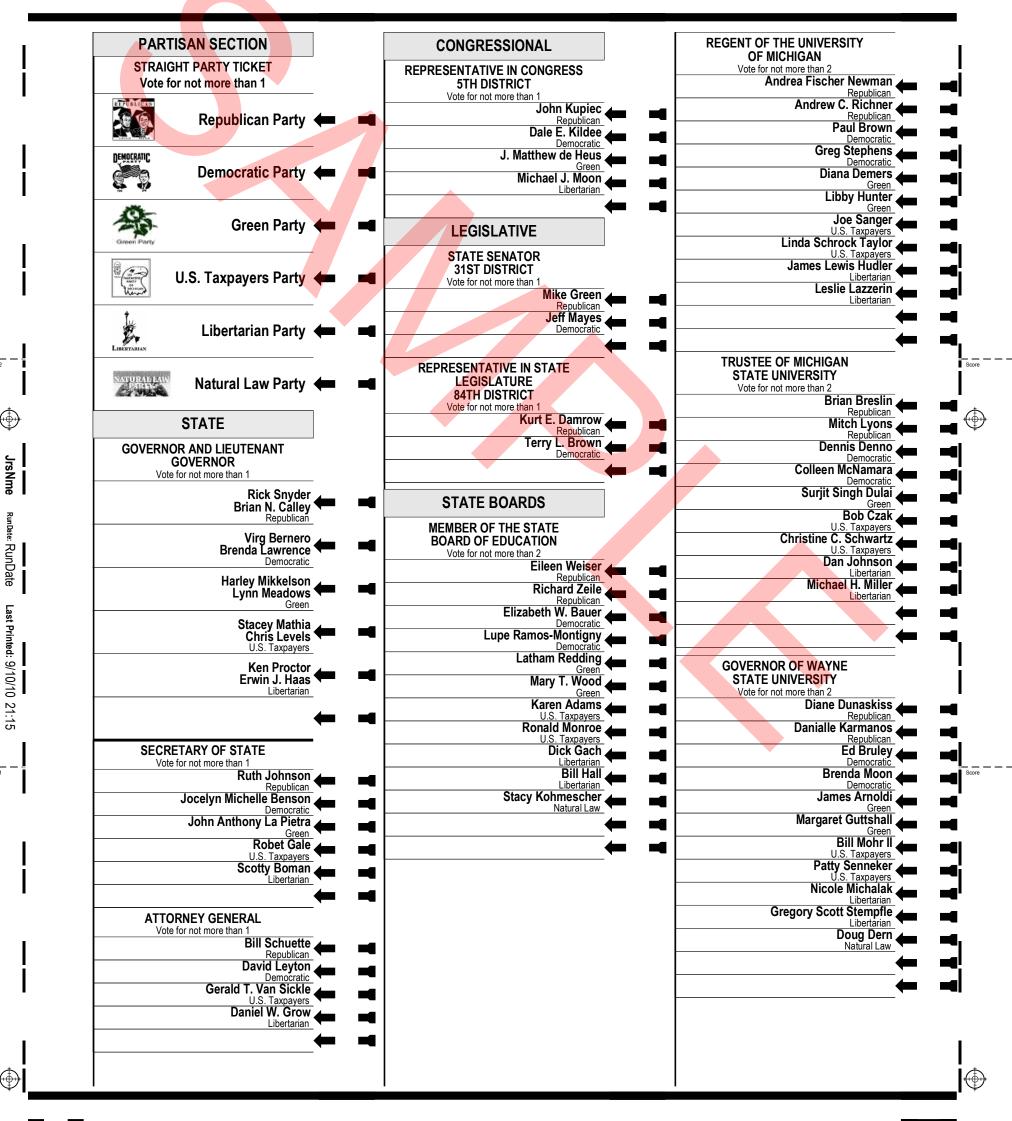
DO NOT vote for more candidates than indicated under each office title.

WRITE-IN CANDIDATES: To vote for a candidate whose name is not printed on the ballot, write or place the name of that candidate in the blank space provided and complete the arrow. This must be done even if you cast a straight party vote. Do not cast a write-in vote for a candidate whose name is already printed on the ballot for that office.

CHECK BOTH SIDES OF BALLOT: This ballot has two sides. Be certain to check the reverse side of the ballot.

WHEN YOU HAVE COMPLETED VOTING: Place the ballot in the secrecy sleeve so that votes cannot be seen and the numbered stub is visible. Return the ballot to the election official stationed at the tabulator. (If voting by absentee ballot, follow the instructions provided by the clerk for returning the ballot.)

NOTE: If you make a mistake, return your ballot to the election official and obtain a new ballot. Do not attempt to erase or correct any marks made in error.



ech ₫ റ

Trin

VOTE BOTH FRONT AND BACK OF BALLOT

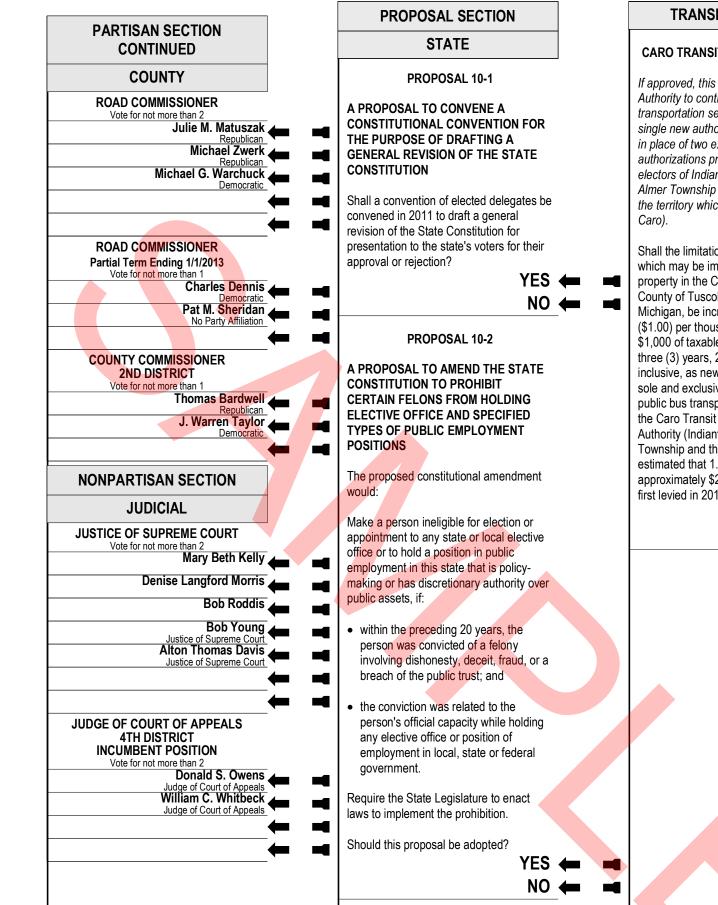
Trim

Score 3

Score 2

JrsNme

RunDate: RunDate



# **TRANSIT AUTHORITY**

Trin

Optech

# CARO TRANSIT MILLAGE PROPOSAL


If approved, this proposal will permit the Authority to continue to fund public transportation services by substituting a single new authorization in place of two existing millage authorizations previously approved by the electors of Indianfields Township and Almer Township (which included the territory which was the Village of Caro).

Shall the limitation on the amount of taxes which may be imposed on taxable property in the Caro Transit Authority, County of Tuscola, Michigan, be increased by One Dollar (\$1.00) per thousand dollars (\$1.00 per \$1,000 of taxable value) for a period of

three (3) years, 2010 to 2012, inclusive, as new additional millage for the sole and exclusive purpose of providing public bus transportation services within the Caro Transit

Authority (Indianfields Township, Almer Township and the City of Caro)? It is estimated that 1.00 mill would raise approximately \$231,524 when first levied in 2010.

YES



# **OFFICIAL BALLOT** General Election Tuesday, November 2, 2010 Tuscola County, Michigan Arbela Township, Precinct 1A

TO VOTE: Complete the arrow opposite each choice as shown:

Trim

PER

Page-

IMPORTANT: To mark your ballot, use only a black or blue ink pen. DO NOT USE ANY OTHER INK COLOR!

- PARTISAN SECTION: To vote the partisan section of the ballot, you may cast a "straight ticket," a "split ticket" or a "mixed ticket."
  - Straight Ticket: Vote the party of your choice. Nothing further need be done in the partisan section.

Split Ticket: You may vote a straight ticket AND vote for individual candidates of your choice.

Mixed Ticket: Vote for the individual candidates of your choice in each office.

NONPARTISAN and PROPOSAL SECTIONS of the ballot (if any) must be voted separately.

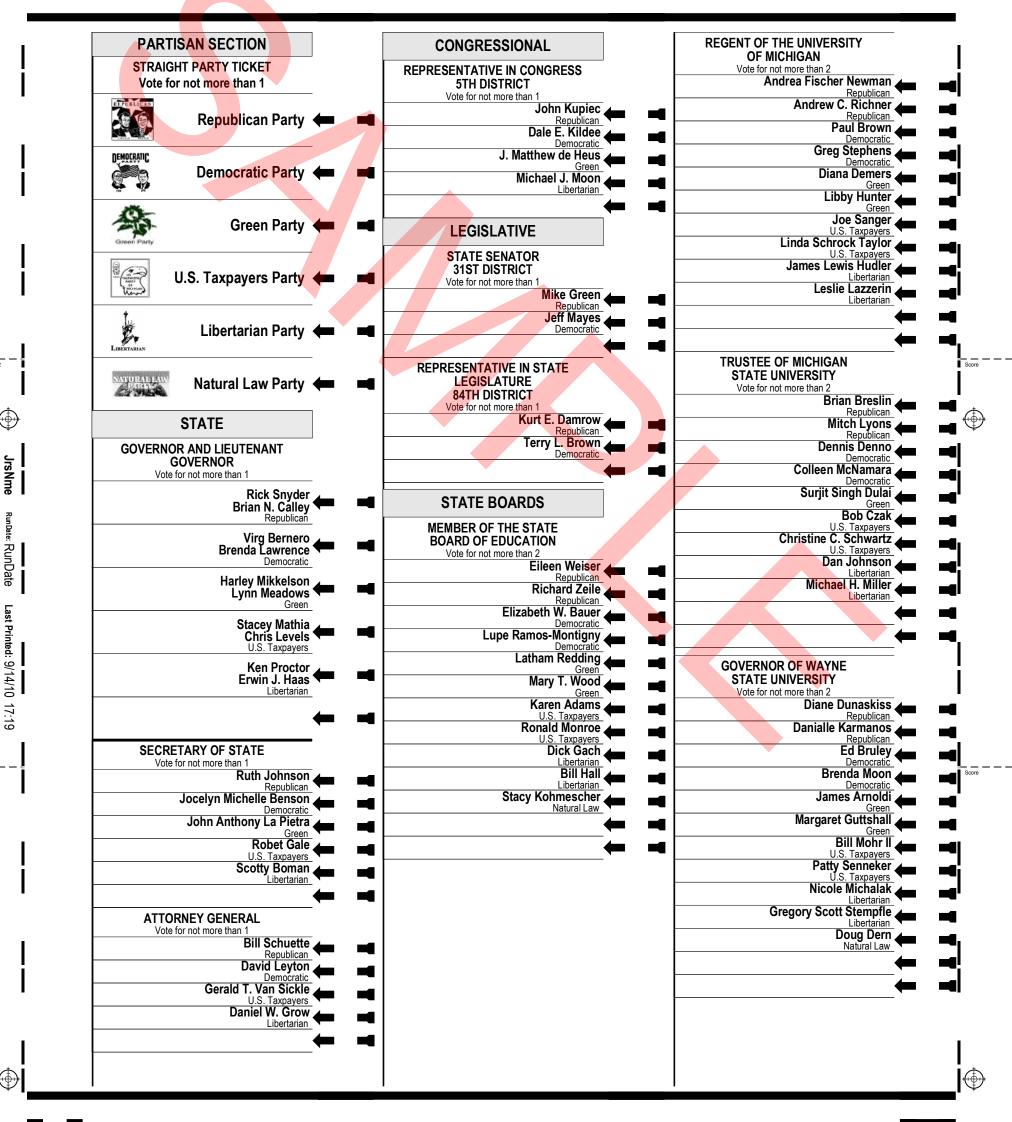
DO NOT vote for more candidates than indicated under each office title.

WRITE-IN CANDIDATES: To vote for a candidate whose name is not printed on the ballot, write or place the name of that candidate in the blank space provided and complete the arrow. This must be done even if you cast a straight party vote. Do not cast a write-in vote for a candidate whose name is already printed on the ballot for that office.

CHECK BOTH SIDES OF BALLOT: This ballot has two sides. Be certain to check the reverse side of the ballot.

WHEN YOU HAVE COMPLETED VOTING: Place the ballot in the secrecy sleeve so that votes cannot be seen and the numbered stub is visible. Return the ballot to the election official stationed at the tabulator. (If voting by absentee ballot, follow the instructions provided by the clerk for returning the ballot.)

NOTE: If you make a mistake, return your ballot to the election official and obtain a new ballot. Do not attempt to erase or correct any marks made in error.

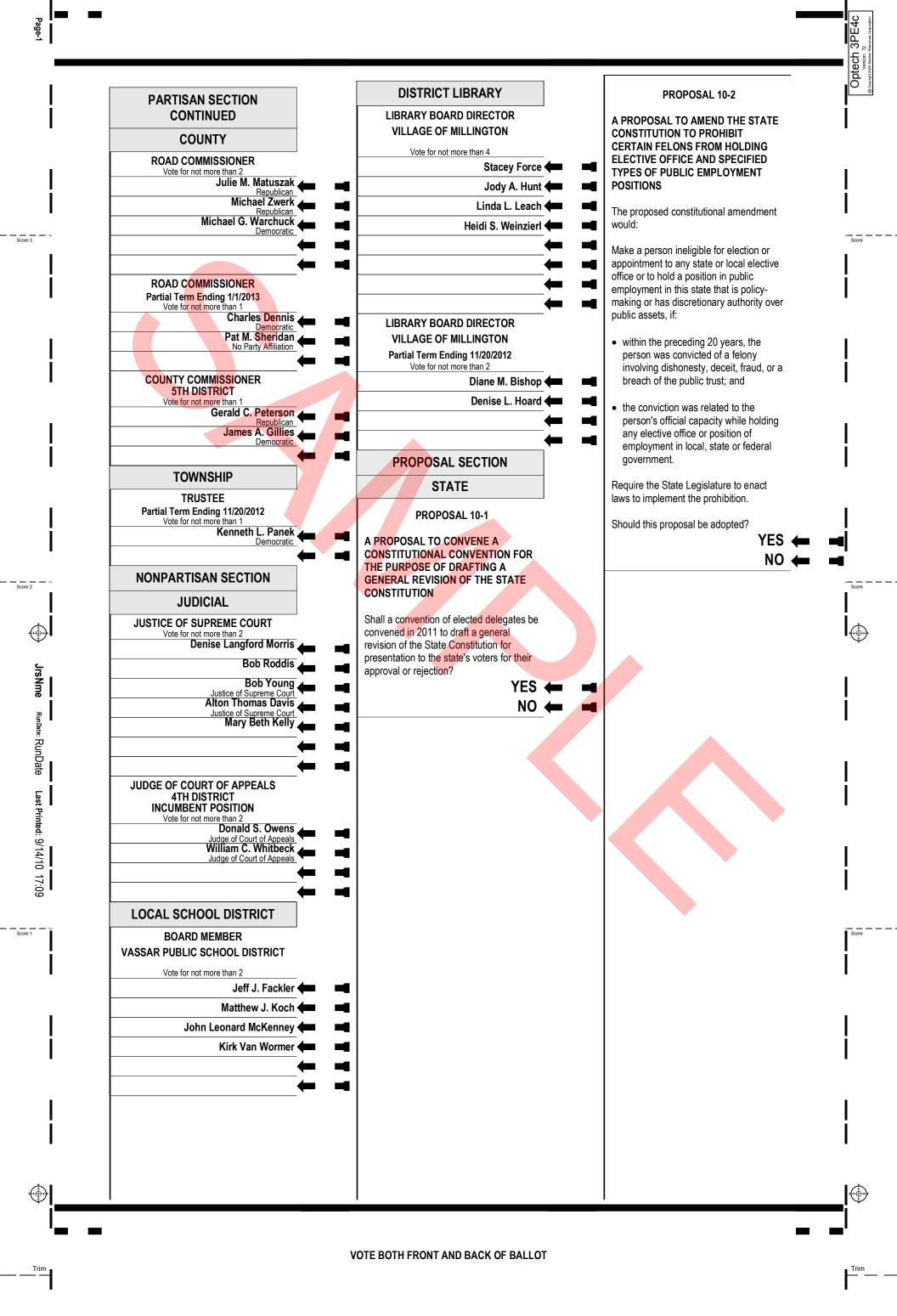




Trin

VOTE BOTH FRONT AND BACK OF BALLOT

Trim



Trin

<u>ec</u>

₫

 $\cap$ 

# **OFFICIAL BALLOT** General Election Tuesday, November 2, 2010 Tuscola County, Michigan Arbela Township, Precinct 1B

TO VOTE: Complete the arrow opposite each choice as shown:

Trim

PER

Page-

IMPORTANT: To mark your ballot, use only a black or blue ink pen. DO NOT USE ANY OTHER INK COLOR!

- PARTISAN SECTION: To vote the partisan section of the ballot, you may cast a "straight ticket," a "split ticket" or a "mixed ticket."
- Straight Ticket: Vote the party of your choice. Nothing further need be done in the partisan section.

Split Ticket: You may vote a straight ticket AND vote for individual candidates of your choice.

Mixed Ticket: Vote for the individual candidates of your choice in each office.

NONPARTISAN and PROPOSAL SECTIONS of the ballot (if any) must be voted separately.

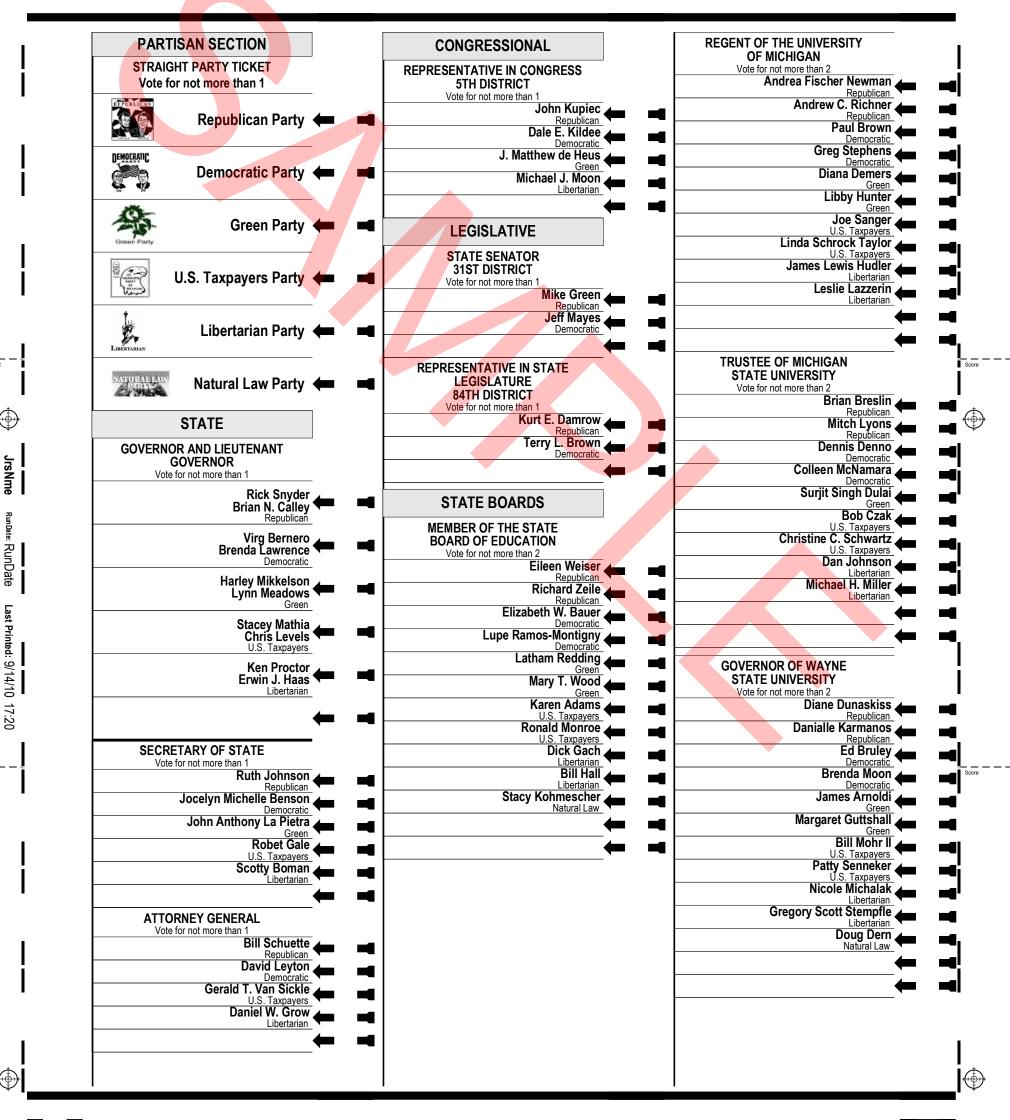
DO NOT vote for more candidates than indicated under each office title.

WRITE-IN CANDIDATES: To vote for a candidate whose name is not printed on the ballot, write or place the name of that candidate in the blank space provided and complete the arrow. This must be done even if you cast a straight party vote. Do not cast a write-in vote for a candidate whose name is already printed on the ballot for that office.

CHECK BOTH SIDES OF BALLOT: This ballot has two sides. Be certain to check the reverse side of the ballot.

WHEN YOU HAVE COMPLETED VOTING: Place the ballot in the secrecy sleeve so that votes cannot be seen and the numbered stub is visible. Return the ballot to the election official stationed at the tabulator. (If voting by absentee ballot, follow the instructions provided by the clerk for returning the ballot.)

NOTE: If you make a mistake, return your ballot to the election official and obtain a new ballot. Do not attempt to erase or correct any marks made in error.



VOTE BOTH FRONT AND BACK OF BALLOT

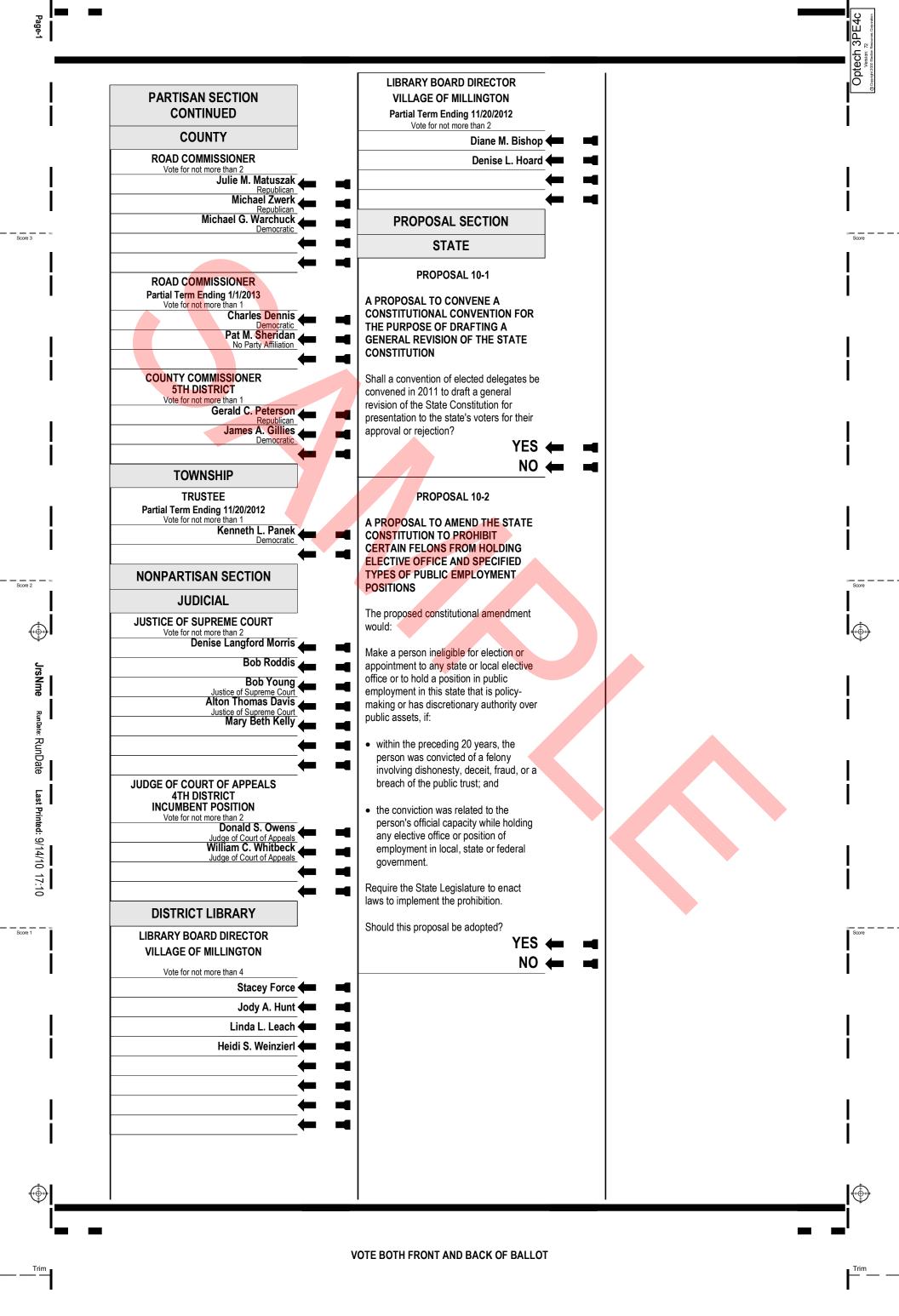
Run Date:

» RunDate

Last Printed: 9/14/\*

Trim

PER



Trim

Trin

등

ð

 $\cap$ 

**OFFICIAL BALLOT** General Election Tuesday, November 2, 2010 Tuscola County, Michigan Arbela Township, Precinct 2

TO VOTE: Complete the arrow opposite each choice as shown:

Trim

PER

Page-

IMPORTANT: To mark your ballot, use only a black or blue ink pen. DO NOT USE ANY OTHER INK COLOR!

- PARTISAN SECTION: To vote the partisan section of the ballot, you may cast a "straight ticket," a "split ticket" or a "mixed ticket."
  - Straight Ticket: Vote the party of your choice. Nothing further need be done in the partisan section.
- Split Ticket: You may vote a straight ticket AND vote for individual candidates of your choice.
- Mixed Ticket: Vote for the individual candidates of your choice in each office.

NONPARTISAN and PROPOSAL SECTIONS of the ballot (if any) must be voted separately.

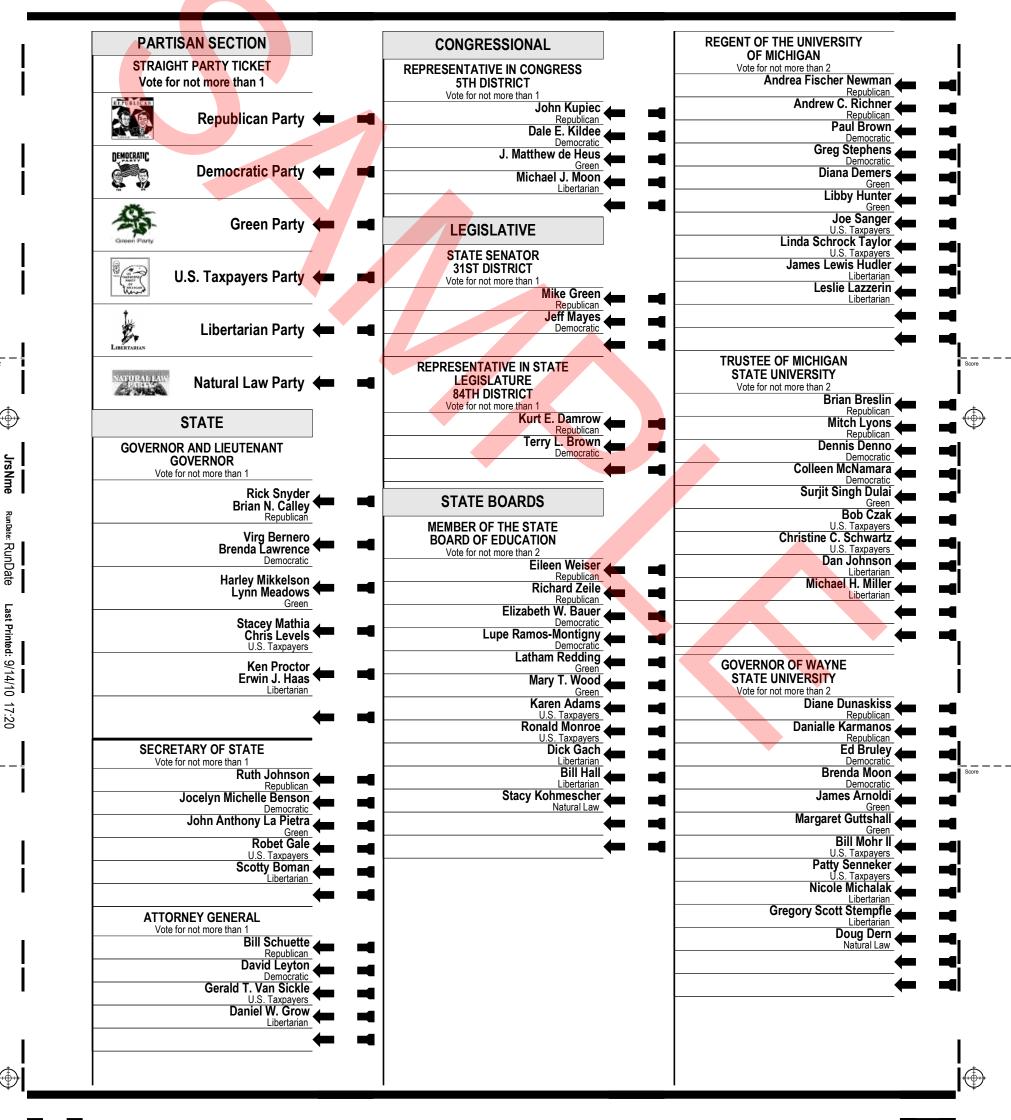
DO NOT vote for more candidates than indicated under each office title.

WRITE-IN CANDIDATES: To vote for a candidate whose name is not printed on the ballot, write or place the name of that candidate in the blank space provided and complete the arrow. This must be done even if you cast a straight party vote. Do not cast a write-in vote for a candidate whose name is already printed on the ballot for that office.

CHECK BOTH SIDES OF BALLOT: This ballot has two sides. Be certain to check the reverse side of the ballot.

WHEN YOU HAVE COMPLETED VOTING: Place the ballot in the secrecy sleeve so that votes cannot be seen and the numbered stub is visible. Return the ballot to the election official stationed at the tabulator. (If voting by absentee ballot, follow the instructions provided by the clerk for returning the ballot.)

NOTE: If you make a mistake, return your ballot to the election official and obtain a new ballot. Do not attempt to erase or correct any marks made in error.



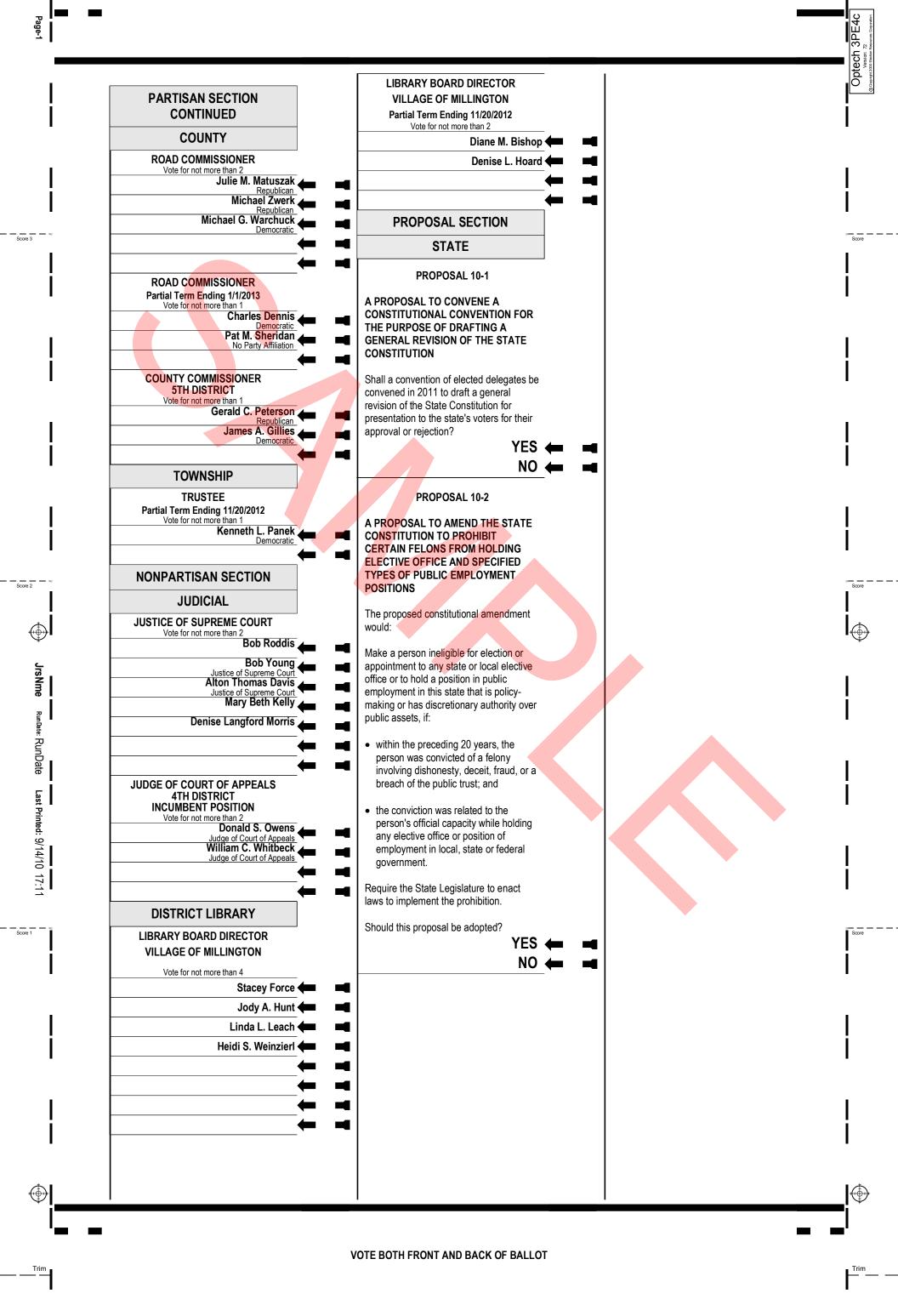
VOTE BOTH FRONT AND BACK OF BALLOT

Run Date:

» RunDate

Last Printed: 9/14/\*

Trim



Trir

Trin

등

ð

 $\cap$ 

# **OFFICIAL BALLOT** General Election Tuesday, November 2, 2010 Tuscola County, Michigan Columbia Township, Precinct 1A

TO VOTE: Complete the arrow opposite each choice as shown: -----

Trim

PER

Page-

IMPORTANT: To mark your ballot, use only a black or blue ink pen. DO NOT USE ANY OTHER INK COLOR!

- PARTISAN SECTION: To vote the partisan section of the ballot, you may cast a "straight ticket," a "split ticket" or a "mixed ticket."
  - Straight Ticket: Vote the party of your choice. Nothing further need be done in the partisan section.
- Split Ticket: You may vote a straight ticket AND vote for individual candidates of your choice.

Mixed Ticket: Vote for the individual candidates of your choice in each office.

NONPARTISAN and PROPOSAL SECTIONS of the ballot (if any) must be voted separately.

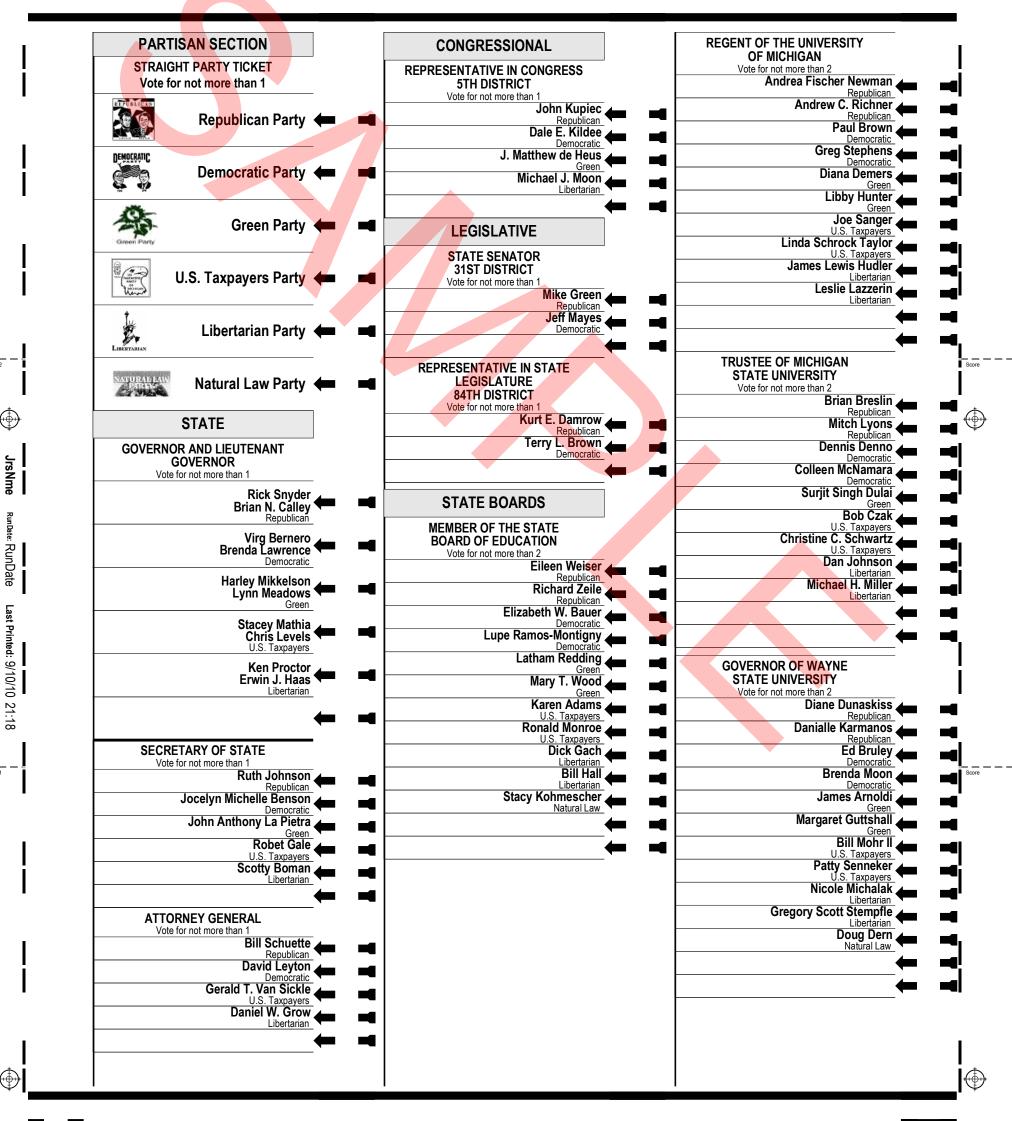
DO NOT vote for more candidates than indicated under each office title.

WRITE-IN CANDIDATES: To vote for a candidate whose name is not printed on the ballot, write or place the name of that candidate in the blank space provided and complete the arrow. This must be done even if you cast a straight party vote. Do not cast a write-in vote for a candidate whose name is already printed on the ballot for that office.

CHECK BOTH SIDES OF BALLOT: This ballot has two sides. Be certain to check the reverse side of the ballot.

WHEN YOU HAVE COMPLETED VOTING: Place the ballot in the secrecy sleeve so that votes cannot be seen and the numbered stub is visible. Return the ballot to the election official stationed at the tabulator. (If voting by absentee ballot, follow the instructions provided by the clerk for returning the ballot.)

NOTE: If you make a mistake, return your ballot to the election official and obtain a new ballot. Do not attempt to erase or correct any marks made in error.



VOTE BOTH FRONT AND BACK OF BALLOT

Trin

Optech

Trim

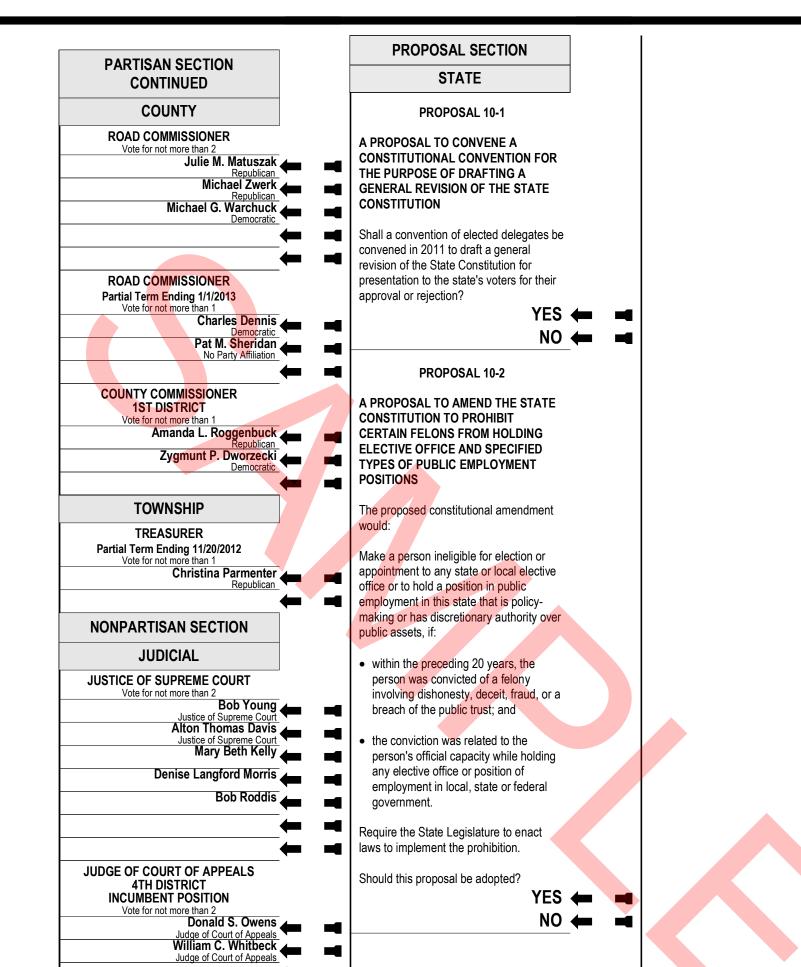
Score 3


Score 2

JrsNme

RunDate: RunDate

Last Printed: 9/11/1





# **OFFICIAL BALLOT** General Election Tuesday, November 2, 2010 Tuscola County, Michigan Columbia Township, Precinct 1B

TO VOTE: Complete the arrow opposite each choice as shown: -----

Trim

PER

Page-

IMPORTANT: To mark your ballot, use only a black or blue ink pen. DO NOT USE ANY OTHER INK COLOR!

- PARTISAN SECTION: To vote the partisan section of the ballot, you may cast a "straight ticket," a "split ticket" or a "mixed ticket."
- Straight Ticket: Vote the party of your choice. Nothing further need be done in the partisan section.
- Split Ticket: You may vote a straight ticket AND vote for individual candidates of your choice.

Mixed Ticket: Vote for the individual candidates of your choice in each office.

NONPARTISAN and PROPOSAL SECTIONS of the ballot (if any) must be voted separately.

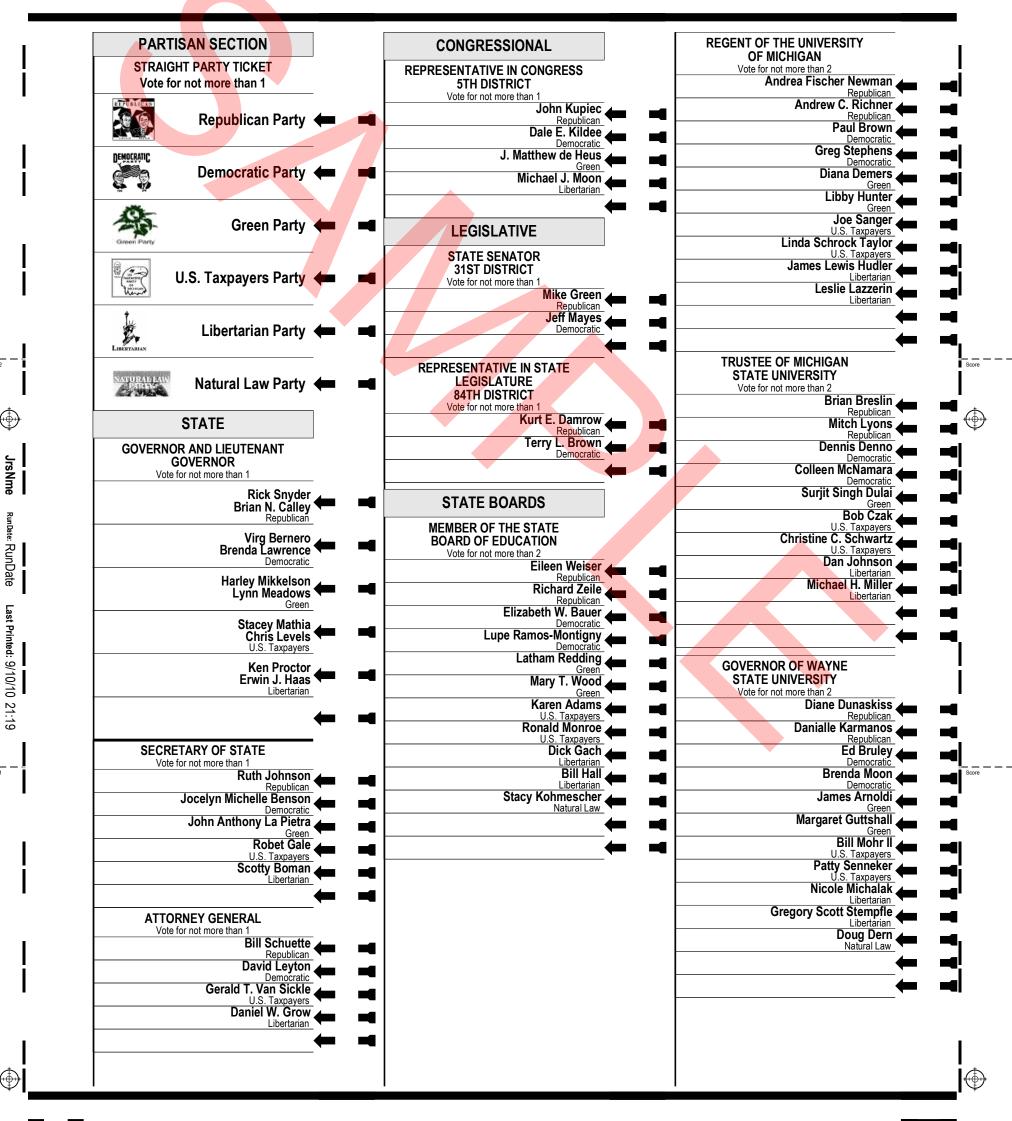
DO NOT vote for more candidates than indicated under each office title.

WRITE-IN CANDIDATES: To vote for a candidate whose name is not printed on the ballot, write or place the name of that candidate in the blank space provided and complete the arrow. This must be done even if you cast a straight party vote. Do not cast a write-in vote for a candidate whose name is already printed on the ballot for that office.

CHECK BOTH SIDES OF BALLOT: This ballot has two sides. Be certain to check the reverse side of the ballot.

WHEN YOU HAVE COMPLETED VOTING: Place the ballot in the secrecy sleeve so that votes cannot be seen and the numbered stub is visible. Return the ballot to the election official stationed at the tabulator. (If voting by absentee ballot, follow the instructions provided by the clerk for returning the ballot.)

NOTE: If you make a mistake, return your ballot to the election official and obtain a new ballot. Do not attempt to erase or correct any marks made in error.



등

Trin

Đ

 $\cap$ 

VOTE BOTH FRONT AND BACK OF BALLOT

Trin

Optech

Trim

PER

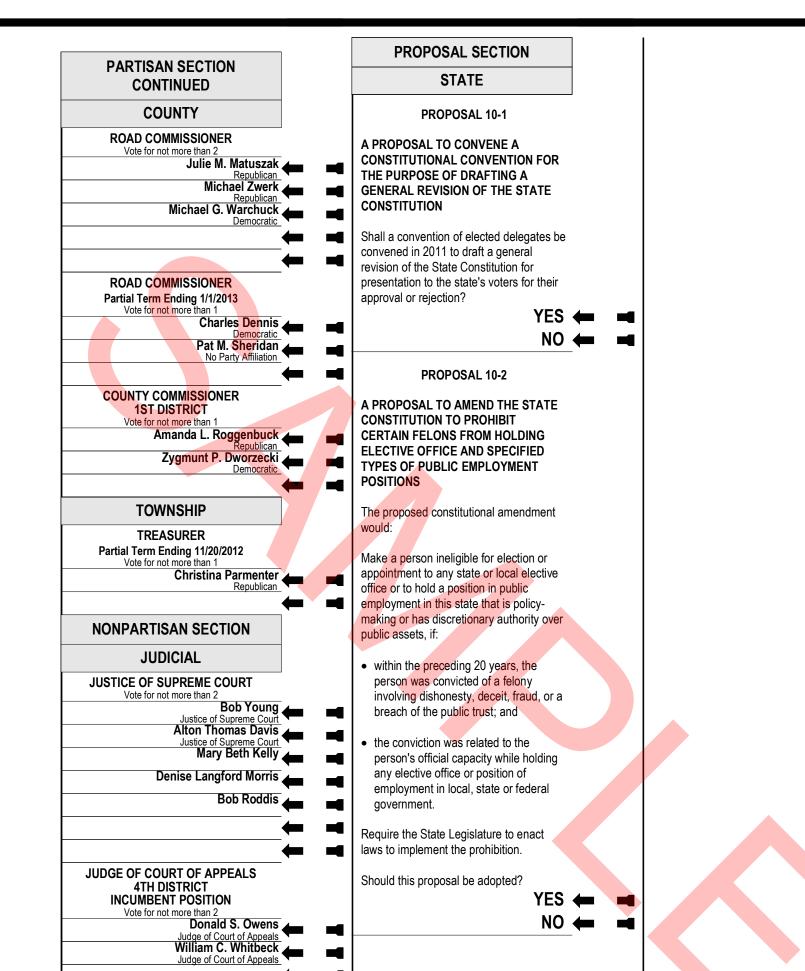
Score 3


Score 2

JrsNme

RunDate: RunDate

Last Printed: 9/10/1





**OFFICIAL BALLOT** General Election Tuesday, November 2, 2010 Tuscola County, Michigan **Dayton Township, Precinct 1** 

TO VOTE: Complete the arrow opposite each choice as shown: -----

Trim

PER

Page-

IMPORTANT: To mark your ballot, use only a black or blue ink pen. DO NOT USE ANY OTHER INK COLOR!

- PARTISAN SECTION: To vote the partisan section of the ballot, you may cast a "straight ticket," a "split ticket" or a "mixed ticket."
- Straight Ticket: Vote the party of your choice. Nothing further need be done in the partisan section.
- Split Ticket: You may vote a straight ticket AND vote for individual candidates of your choice.

Mixed Ticket: Vote for the individual candidates of your choice in each office.

NONPARTISAN and PROPOSAL SECTIONS of the ballot (if any) must be voted separately.

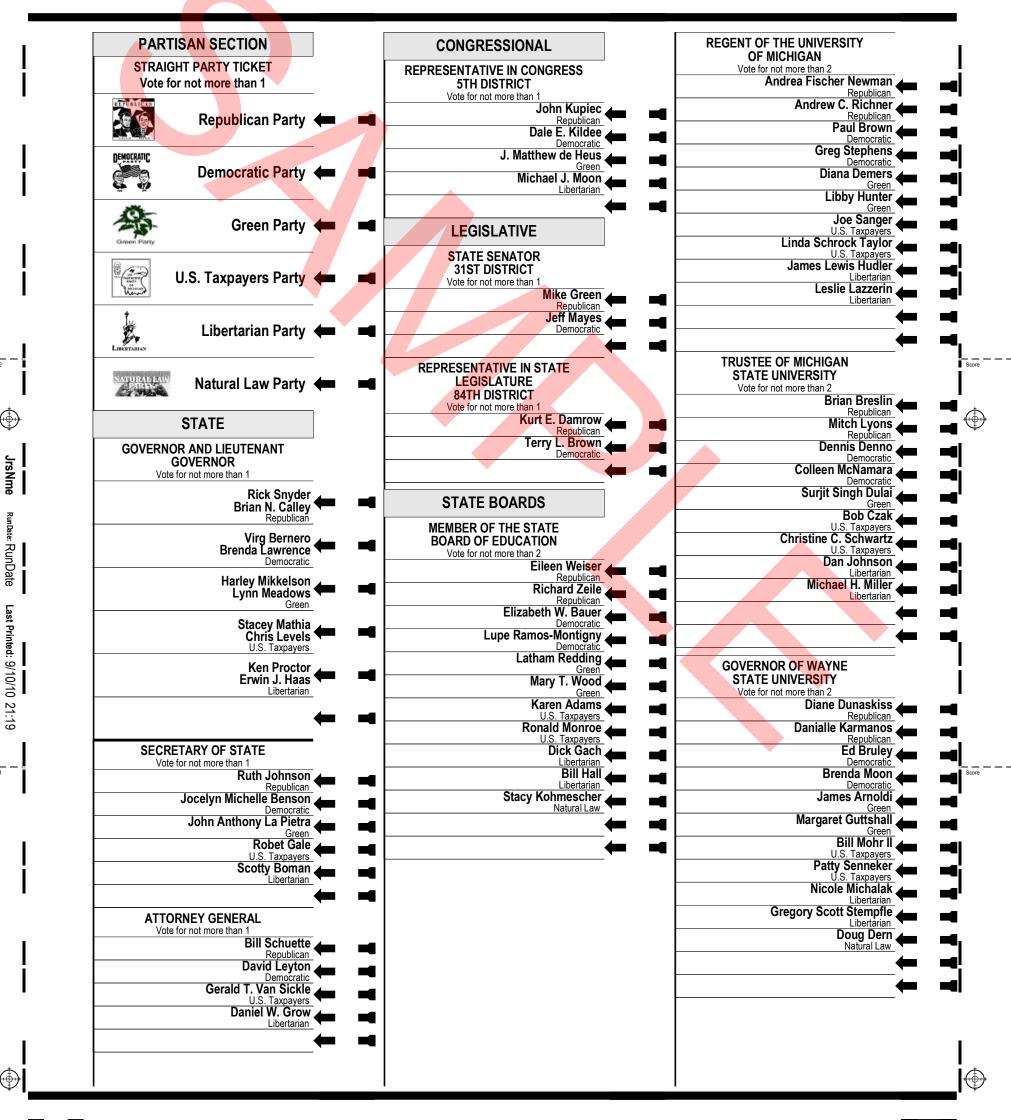
DO NOT vote for more candidates than indicated under each office title.

WRITE-IN CANDIDATES: To vote for a candidate whose name is not printed on the ballot, write or place the name of that candidate in the blank space provided and complete the arrow. This must be done even if you cast a straight party vote. Do not cast a write-in vote for a candidate whose name is already printed on the ballot for that office.

CHECK BOTH SIDES OF BALLOT: This ballot has two sides. Be certain to check the reverse side of the ballot.

WHEN YOU HAVE COMPLETED VOTING: Place the ballot in the secrecy sleeve so that votes cannot be seen and the numbered stub is visible. Return the ballot to the election official stationed at the tabulator. (If voting by absentee ballot, follow the instructions provided by the clerk for returning the ballot.)

NOTE: If you make a mistake, return your ballot to the election official and obtain a new ballot. Do not attempt to erase or correct any marks made in error.





Trin

VOTE BOTH FRONT AND BACK OF BALLOT

Trim

PER

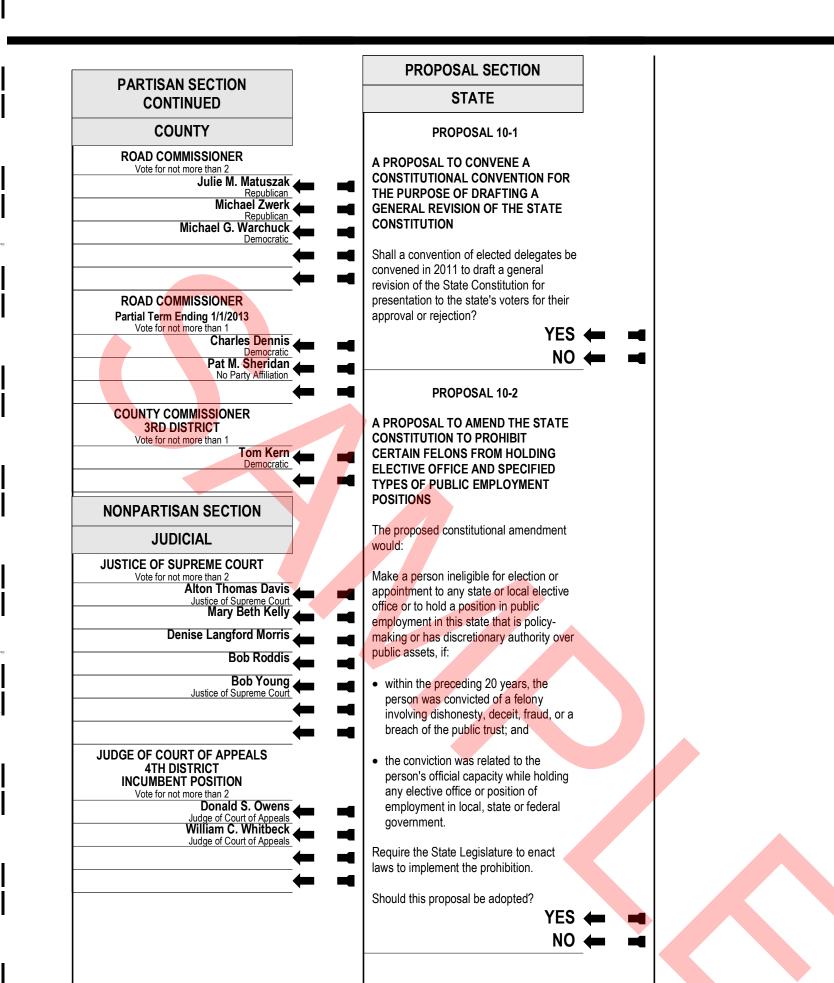
Score 3

Score 2

JrsNme


RunDate: RunDate

Last Printed: 9/10/\*



Trim

Optech



Trin

등

ð

 $\cap$ 

# **OFFICIAL BALLOT** General Election Tuesday, November 2, 2010 Tuscola County, Michigan **Denmark Township, Precinct 1A**

TO VOTE: Complete the arrow opposite each choice as shown:

Trim

PER

Page-

IMPORTANT: To mark your ballot, use only a black or blue ink pen. DO NOT USE ANY OTHER INK COLOR!

- PARTISAN SECTION: To vote the partisan section of the ballot, you may cast a "straight ticket," a "split ticket" or a "mixed ticket."
  - Straight Ticket: Vote the party of your choice. Nothing further need be done in the partisan section.

Split Ticket: You may vote a straight ticket AND vote for individual candidates of your choice.

Mixed Ticket: Vote for the individual candidates of your choice in each office.

NONPARTISAN and PROPOSAL SECTIONS of the ballot (if any) must be voted separately.

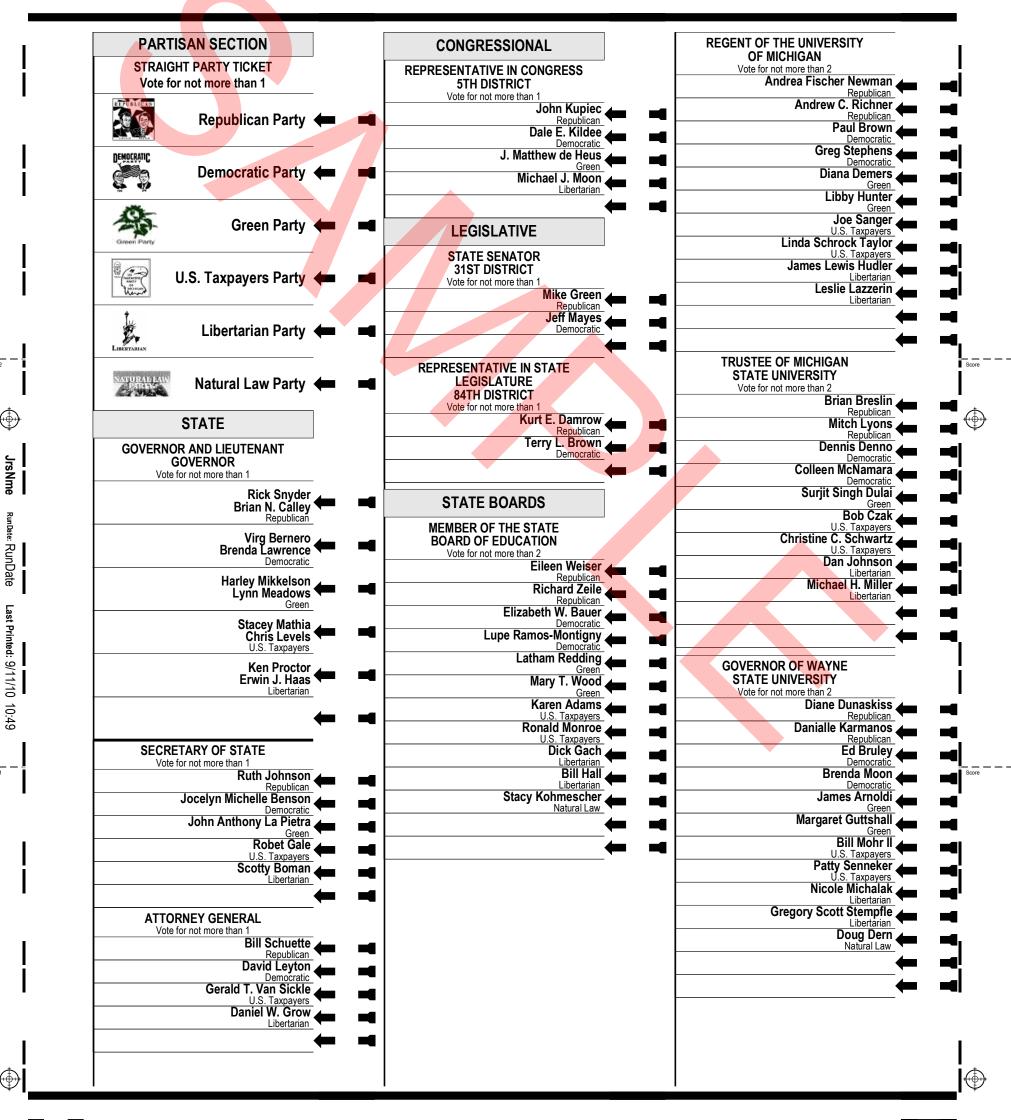
DO NOT vote for more candidates than indicated under each office title.

WRITE-IN CANDIDATES: To vote for a candidate whose name is not printed on the ballot, write or place the name of that candidate in the blank space provided and complete the arrow. This must be done even if you cast a straight party vote. Do not cast a write-in vote for a candidate whose name is already printed on the ballot for that office.

CHECK BOTH SIDES OF BALLOT: This ballot has two sides. Be certain to check the reverse side of the ballot.

WHEN YOU HAVE COMPLETED VOTING: Place the ballot in the secrecy sleeve so that votes cannot be seen and the numbered stub is visible. Return the ballot to the election official stationed at the tabulator. (If voting by absentee ballot, follow the instructions provided by the clerk for returning the ballot.)

NOTE: If you make a mistake, return your ballot to the election official and obtain a new ballot. Do not attempt to erase or correct any marks made in error.



VOTE BOTH FRONT AND BACK OF BALLOT

Run Date:

» RunDate

Trin

Optech

Trim

PER

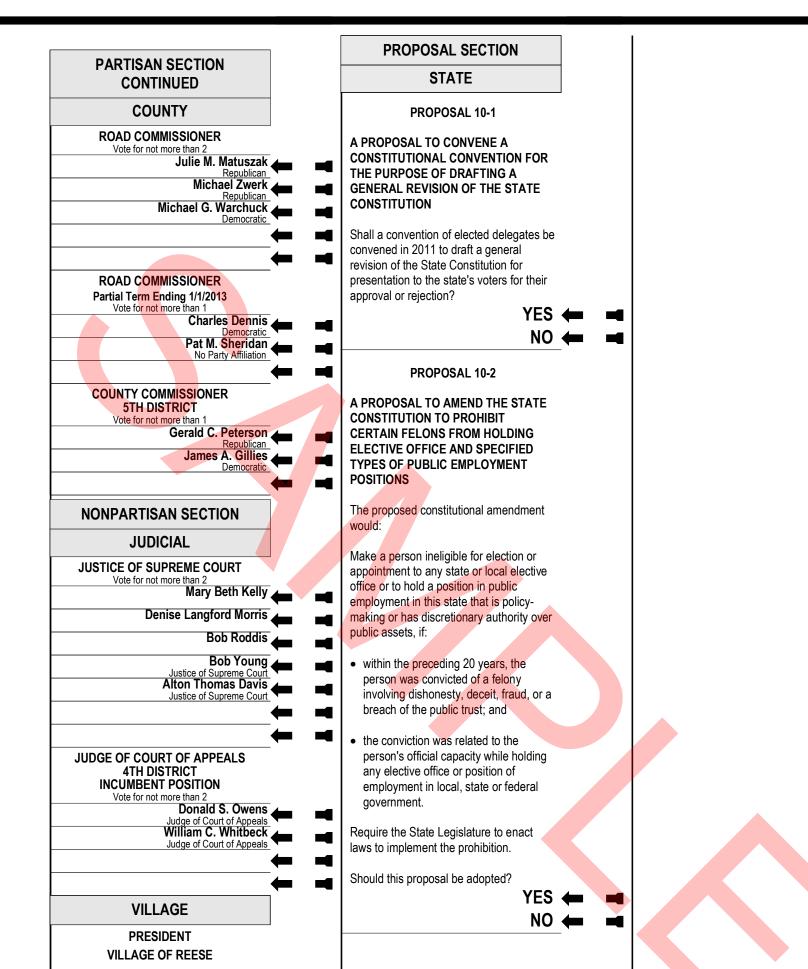
Score 3

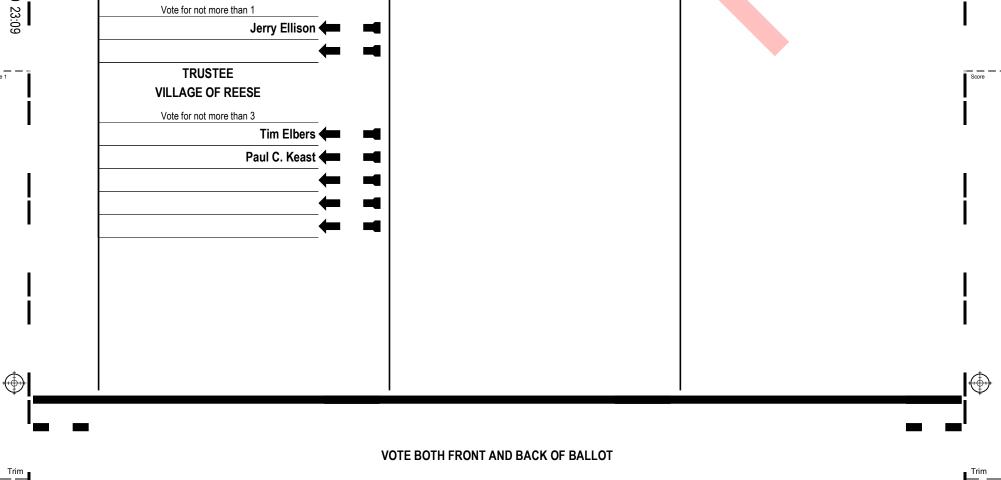
Score 2

JrsNme

RunDate: RunDate

Last Printed: 9/11/1





Trin

등

ð ō

റ

# **OFFICIAL BALLOT** General Election Tuesday, November 2, 2010 Tuscola County, Michigan **Denmark Township, Precinct 1B**

TO VOTE: Complete the arrow opposite each choice as shown:

Trim

PER

Page-

IMPORTANT: To mark your ballot, use only a black or blue ink pen. DO NOT USE ANY OTHER INK COLOR!

- PARTISAN SECTION: To vote the partisan section of the ballot, you may cast a "straight ticket," a "split ticket" or a "mixed ticket."
- Straight Ticket: Vote the party of your choice. Nothing further need be done in the partisan section.
- Split Ticket: You may vote a straight ticket AND vote for individual candidates of your choice.

Mixed Ticket: Vote for the individual candidates of your choice in each office.

NONPARTISAN and PROPOSAL SECTIONS of the ballot (if any) must be voted separately.

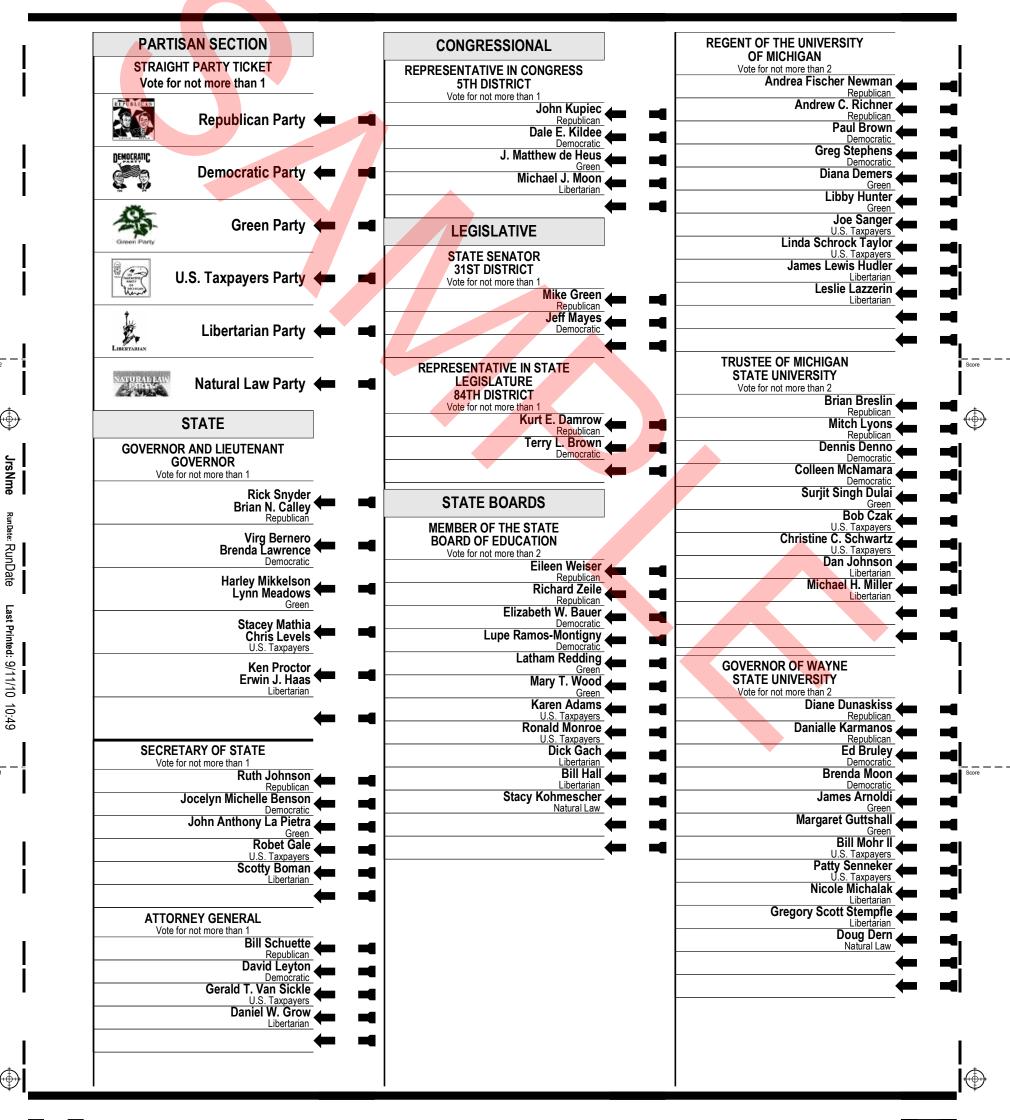
DO NOT vote for more candidates than indicated under each office title.

WRITE-IN CANDIDATES: To vote for a candidate whose name is not printed on the ballot, write or place the name of that candidate in the blank space provided and complete the arrow. This must be done even if you cast a straight party vote. Do not cast a write-in vote for a candidate whose name is already printed on the ballot for that office.

CHECK BOTH SIDES OF BALLOT: This ballot has two sides. Be certain to check the reverse side of the ballot.

WHEN YOU HAVE COMPLETED VOTING: Place the ballot in the secrecy sleeve so that votes cannot be seen and the numbered stub is visible. Return the ballot to the election official stationed at the tabulator. (If voting by absentee ballot, follow the instructions provided by the clerk for returning the ballot.)

NOTE: If you make a mistake, return your ballot to the election official and obtain a new ballot. Do not attempt to erase or correct any marks made in error.



VOTE BOTH FRONT AND BACK OF BALLOT

Run Date:

» RunDate

Trin

Optech

Trim

PER

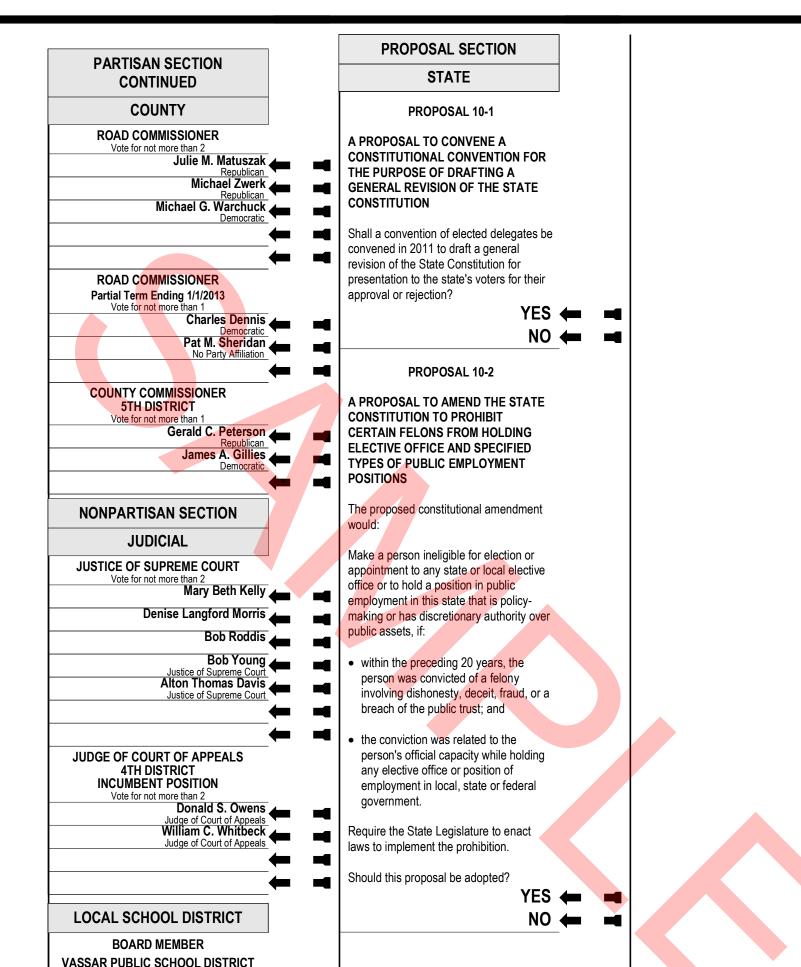
Score 3


Score 2

JrsNme

RunDate: RunDate

Last Printed: 9/11/1





# **OFFICIAL BALLOT** General Election Tuesday, November 2, 2010 Tuscola County, Michigan **Denmark Township, Precinct 1C**

TO VOTE: Complete the arrow opposite each choice as shown:

Trim

PER

Page-

IMPORTANT: To mark your ballot, use only a black or blue ink pen. DO NOT USE ANY OTHER INK COLOR!

- PARTISAN SECTION: To vote the partisan section of the ballot, you may cast a "straight ticket," a "split ticket" or a "mixed ticket."
  - Straight Ticket: Vote the party of your choice. Nothing further need be done in the partisan section.

Split Ticket: You may vote a straight ticket AND vote for individual candidates of your choice.

Mixed Ticket: Vote for the individual candidates of your choice in each office.

NONPARTISAN and PROPOSAL SECTIONS of the ballot (if any) must be voted separately.

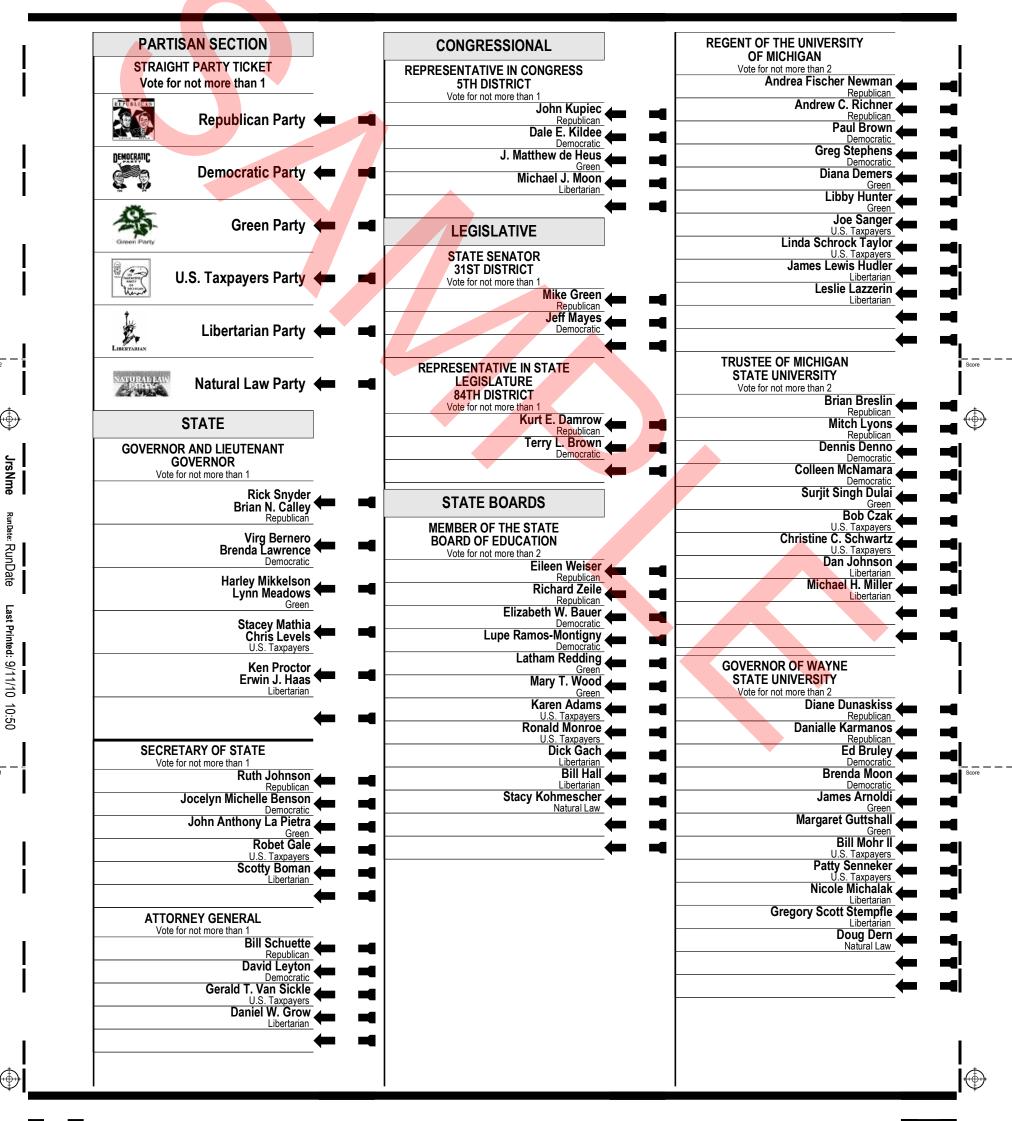
DO NOT vote for more candidates than indicated under each office title.

WRITE-IN CANDIDATES: To vote for a candidate whose name is not printed on the ballot, write or place the name of that candidate in the blank space provided and complete the arrow. This must be done even if you cast a straight party vote. Do not cast a write-in vote for a candidate whose name is already printed on the ballot for that office.

CHECK BOTH SIDES OF BALLOT: This ballot has two sides. Be certain to check the reverse side of the ballot.

WHEN YOU HAVE COMPLETED VOTING: Place the ballot in the secrecy sleeve so that votes cannot be seen and the numbered stub is visible. Return the ballot to the election official stationed at the tabulator. (If voting by absentee ballot, follow the instructions provided by the clerk for returning the ballot.)

NOTE: If you make a mistake, return your ballot to the election official and obtain a new ballot. Do not attempt to erase or correct any marks made in error.



Trin

등

ð ō

റ

VOTE BOTH FRONT AND BACK OF BALLOT

Run Date:

Trim

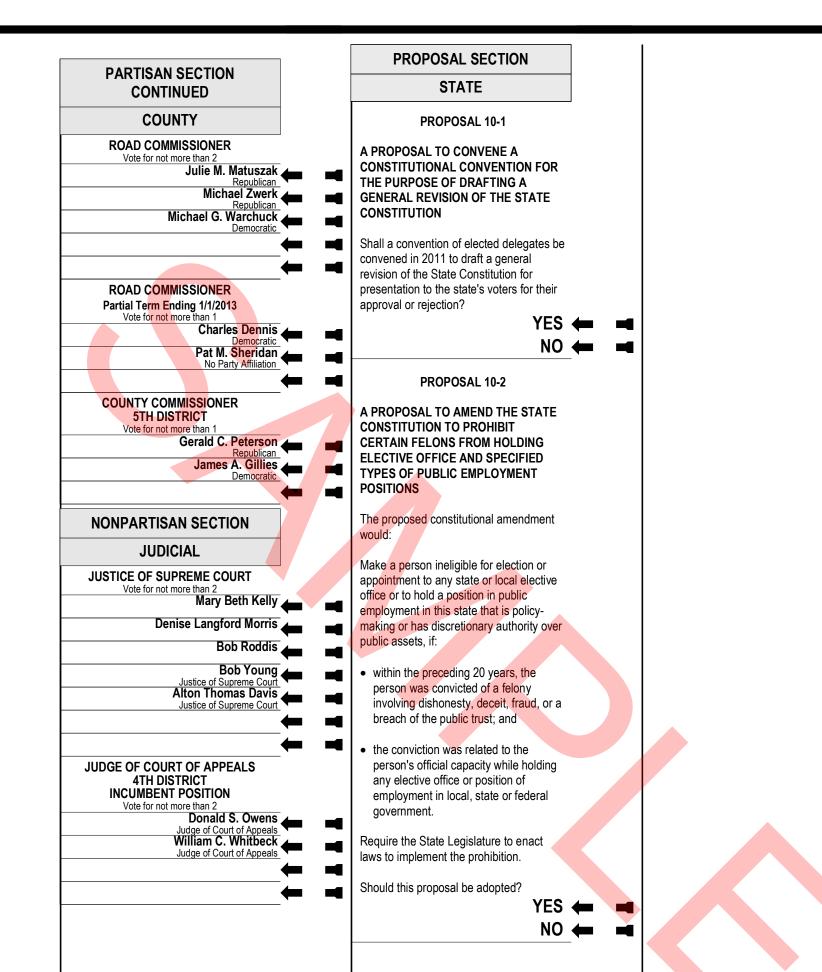
PER

Score 3

Score 2


JrsNme

RunDate: RunDate



# Trin

Optech



Trin

Đ

 $\cap$ 

# **OFFICIAL BALLOT** General Election Tuesday, November 2, 2010 Tuscola County, Michigan Denmark Township, Precinct 2B

TO VOTE: Complete the arrow opposite each choice as shown:

IMPORTANT: To mark your ballot, use only a black or blue ink pen. DO NOT USE ANY OTHER INK COLOR!

PARTISAN SECTION: To vote the partisan section of the ballot, you may cast a "straight ticket," a "split ticket" or a "mixed ticket."

Straight Ticket: Vote the party of your choice. Nothing further need be done in the partisan section.

Split Ticket: You may vote a straight ticket AND vote for individual candidates of your choice.

Mixed Ticket: Vote for the individual candidates of your choice in each office.

NONPARTISAN and PROPOSAL SECTIONS of the ballot (if any) must be voted separately.


DO NOT vote for more candidates than indicated under each office title.

WRITE-IN CANDIDATES: To vote for a candidate whose name is not printed on the ballot, write or place the name of that candidate in the blank space provided and complete the arrow. This must be done even if you cast a straight party vote. Do not cast a write-in vote for a candidate whose name is already printed on the ballot for that office.

CHECK BOTH SIDES OF BALLOT: This ballot has two sides. Be certain to check the reverse side of the ballot.

WHEN YOU HAVE COMPLETED VOTING: Place the ballot in the secrecy sleeve so that votes cannot be seen and the numbered stub is visible. Return the ballot to the election official stationed at the tabulator. (If voting by absentee ballot, follow the instructions provided by the clerk for returning the ballot.)

NOTE: If you make a mistake, return your ballot to the election official and obtain a new ballot. Do not attempt to erase or correct any marks made in error.



Run Date:

Trim

PER

Page-

VOTE BOTH FRONT AND BACK OF BALLOT

Trin

Optech

Trim

PER

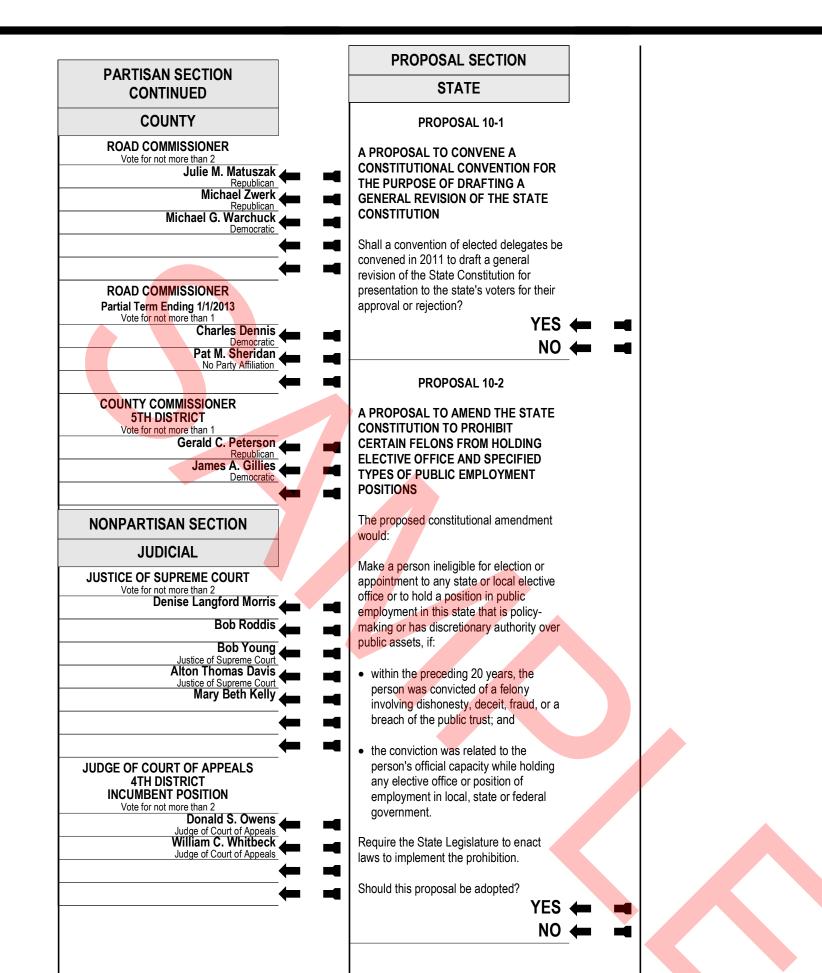
Score 3


Score 2

JrsNme

RunDate: RunDate

Last Printed: 9/10/\*





Trin

Đ

 $\cap$ 

# **OFFICIAL BALLOT** General Election Tuesday, November 2, 2010 Tuscola County, Michigan **Denmark Township, Precinct 2A**

TO VOTE: Complete the arrow opposite each choice as shown:

Trim

PER

Page-

IMPORTANT: To mark your ballot, use only a black or blue ink pen. DO NOT USE ANY OTHER INK COLOR!

PARTISAN SECTION: To vote the partisan section of the ballot, you may cast a "straight ticket," a "split ticket" or a "mixed ticket."

Straight Ticket: Vote the party of your choice. Nothing further need be done in the partisan section.

Split Ticket: You may vote a straight ticket AND vote for individual candidates of your choice.

Mixed Ticket: Vote for the individual candidates of your choice in each office.

NONPARTISAN and PROPOSAL SECTIONS of the ballot (if any) must be voted separately.

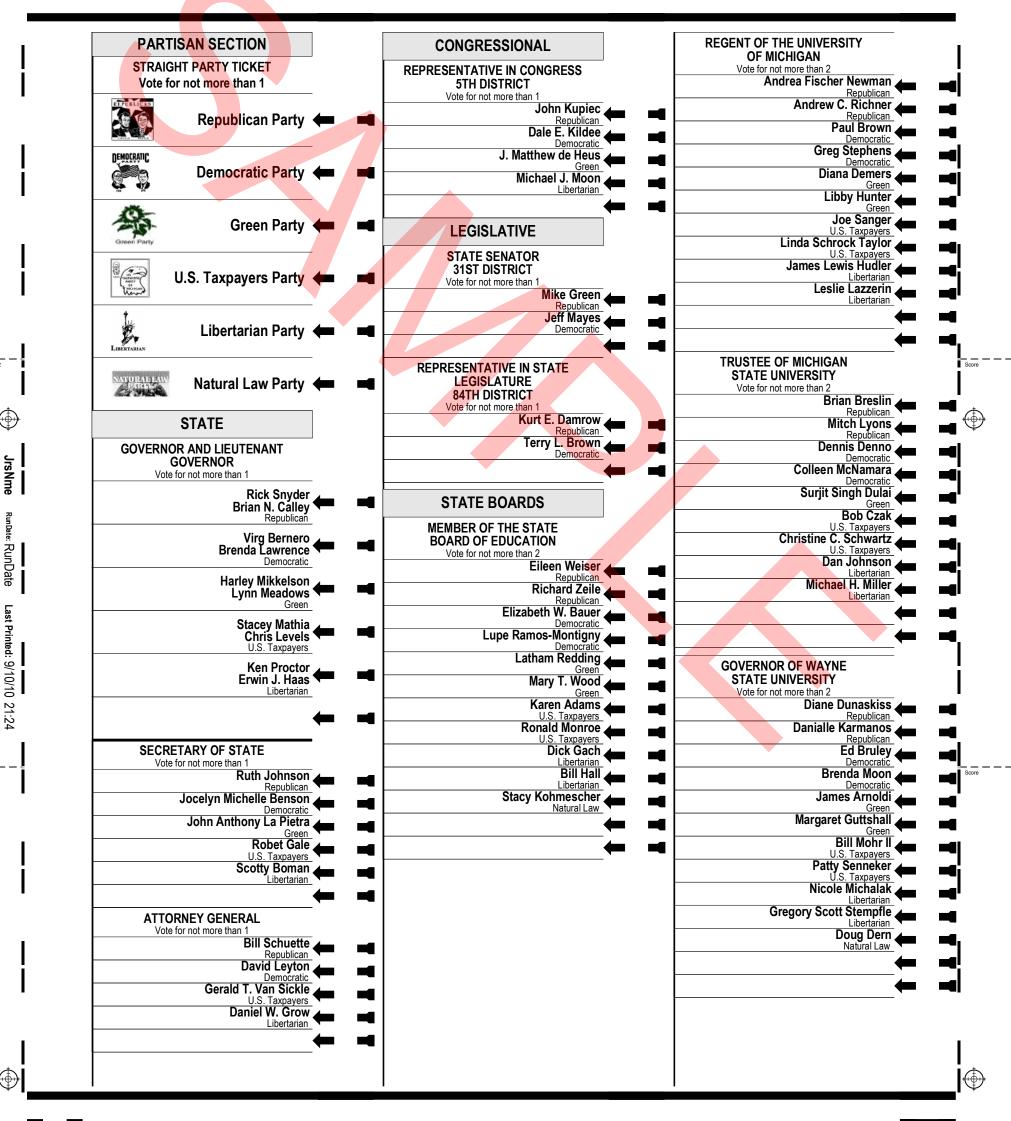
DO NOT vote for more candidates than indicated under each office title.

WRITE-IN CANDIDATES: To vote for a candidate whose name is not printed on the ballot, write or place the name of that candidate in the blank space provided and complete the arrow. This must be done even if you cast a straight party vote. Do not cast a write-in vote for a candidate whose name is already printed on the ballot for that office.

CHECK BOTH SIDES OF BALLOT: This ballot has two sides. Be certain to check the reverse side of the ballot.

WHEN YOU HAVE COMPLETED VOTING: Place the ballot in the secrecy sleeve so that votes cannot be seen and the numbered stub is visible. Return the ballot to the election official stationed at the tabulator. (If voting by absentee ballot, follow the instructions provided by the clerk for returning the ballot.)

NOTE: If you make a mistake, return your ballot to the election official and obtain a new ballot. Do not attempt to erase or correct any marks made in error.



VOTE BOTH FRONT AND BACK OF BALLOT

Run Date:

Last Printed: 9/10/\*

Trin

Optech

Trim

PER

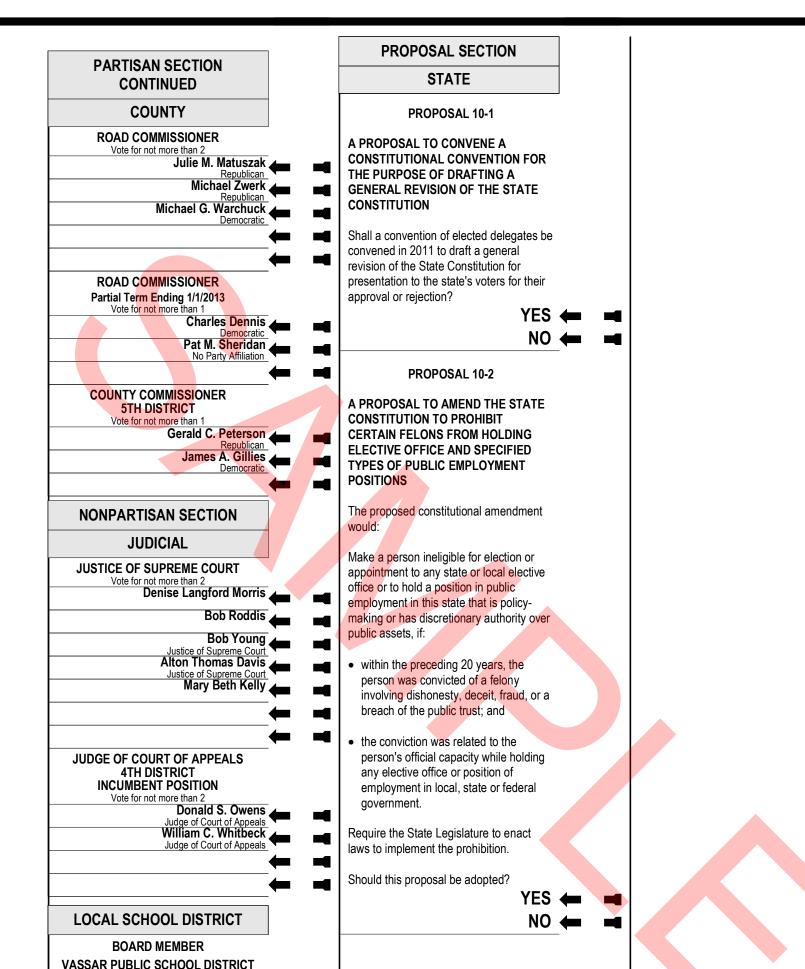
Score 3


Score 2

JrsNme

RunDate: RunDate

Last Printed: 9/10/1





Trin

Đ

C

# **OFFICIAL BALLOT** General Election Tuesday, November 2, 2010 Tuscola County, Michigan Elkland Township, Precinct 1

TO VOTE: Complete the arrow opposite each choice as shown: -----

Trim

PER

Page-

IMPORTANT: To mark your ballot, use only a black or blue ink pen. DO NOT USE ANY OTHER INK COLOR!

PARTISAN SECTION: To vote the partisan section of the ballot, you may cast a "straight ticket," a "split ticket" or a "mixed ticket."

Straight Ticket: Vote the party of your choice. Nothing further need be done in the partisan section.

Split Ticket: You may vote a straight ticket AND vote for individual candidates of your choice.

Mixed Ticket: Vote for the individual candidates of your choice in each office.

NONPARTISAN and PROPOSAL SECTIONS of the ballot (if any) must be voted separately.

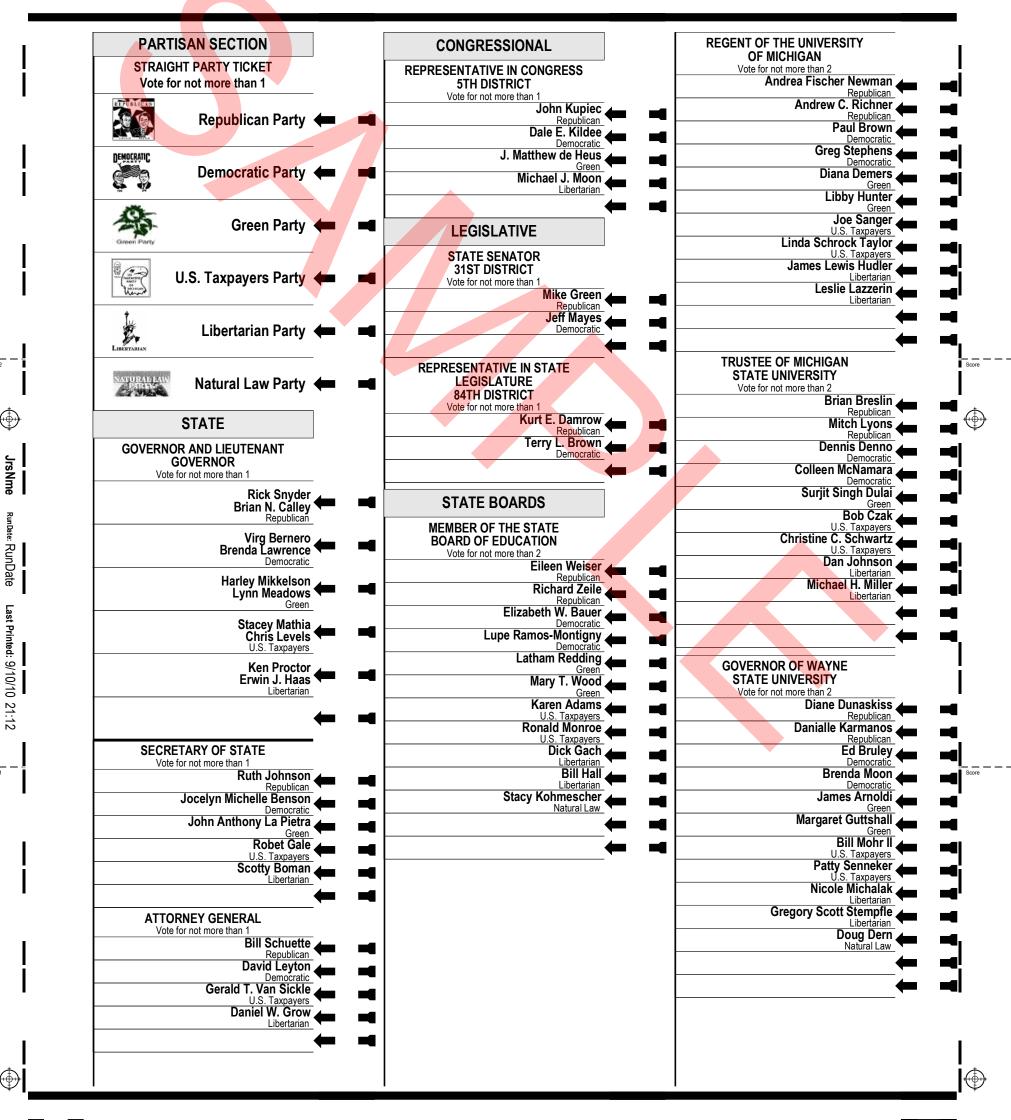
DO NOT vote for more candidates than indicated under each office title.

WRITE-IN CANDIDATES: To vote for a candidate whose name is not printed on the ballot, write or place the name of that candidate in the blank space provided and complete the arrow. This must be done even if you cast a straight party vote. Do not cast a write-in vote for a candidate whose name is already printed on the ballot for that office.

CHECK BOTH SIDES OF BALLOT: This ballot has two sides. Be certain to check the reverse side of the ballot.

WHEN YOU HAVE COMPLETED VOTING: Place the ballot in the secrecy sleeve so that votes cannot be seen and the numbered stub is visible. Return the ballot to the election official stationed at the tabulator. (If voting by absentee ballot, follow the instructions provided by the clerk for returning the ballot.)

NOTE: If you make a mistake, return your ballot to the election official and obtain a new ballot. Do not attempt to erase or correct any marks made in error.



VOTE BOTH FRONT AND BACK OF BALLOT

Trim

PER

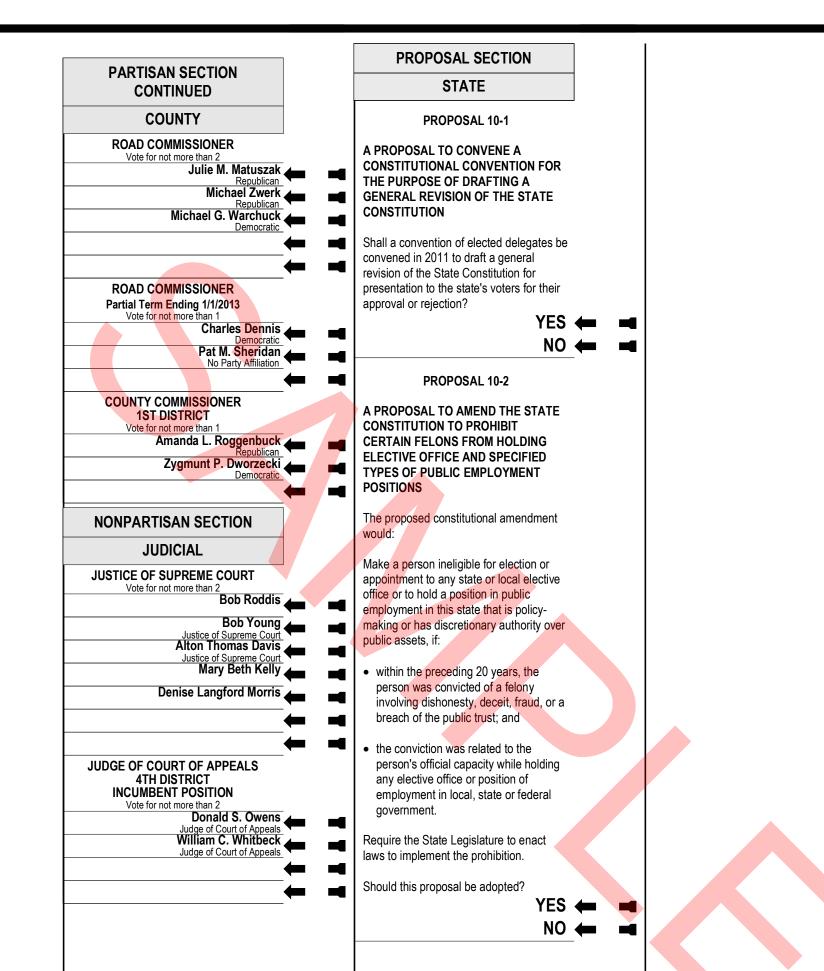
Score 3

Score 2

JrsNme


RunDate: RunDate

Last Printed: 9/10/\*



Trim

Optech



Trin

C

# **OFFICIAL BALLOT** General Election Tuesday, November 2, 2010 Tuscola County, Michigan Elkland Township, Precinct 2

TO VOTE: Complete the arrow opposite each choice as shown: -----

Trim

PER

Page-

IMPORTANT: To mark your ballot, use only a black or blue ink pen. DO NOT USE ANY OTHER INK COLOR!

PARTISAN SECTION: To vote the partisan section of the ballot, you may cast a "straight ticket," a "split ticket" or a "mixed ticket."

Straight Ticket: Vote the party of your choice. Nothing further need be done in the partisan section.

Split Ticket: You may vote a straight ticket AND vote for individual candidates of your choice.

Mixed Ticket: Vote for the individual candidates of your choice in each office.

NONPARTISAN and PROPOSAL SECTIONS of the ballot (if any) must be voted separately.

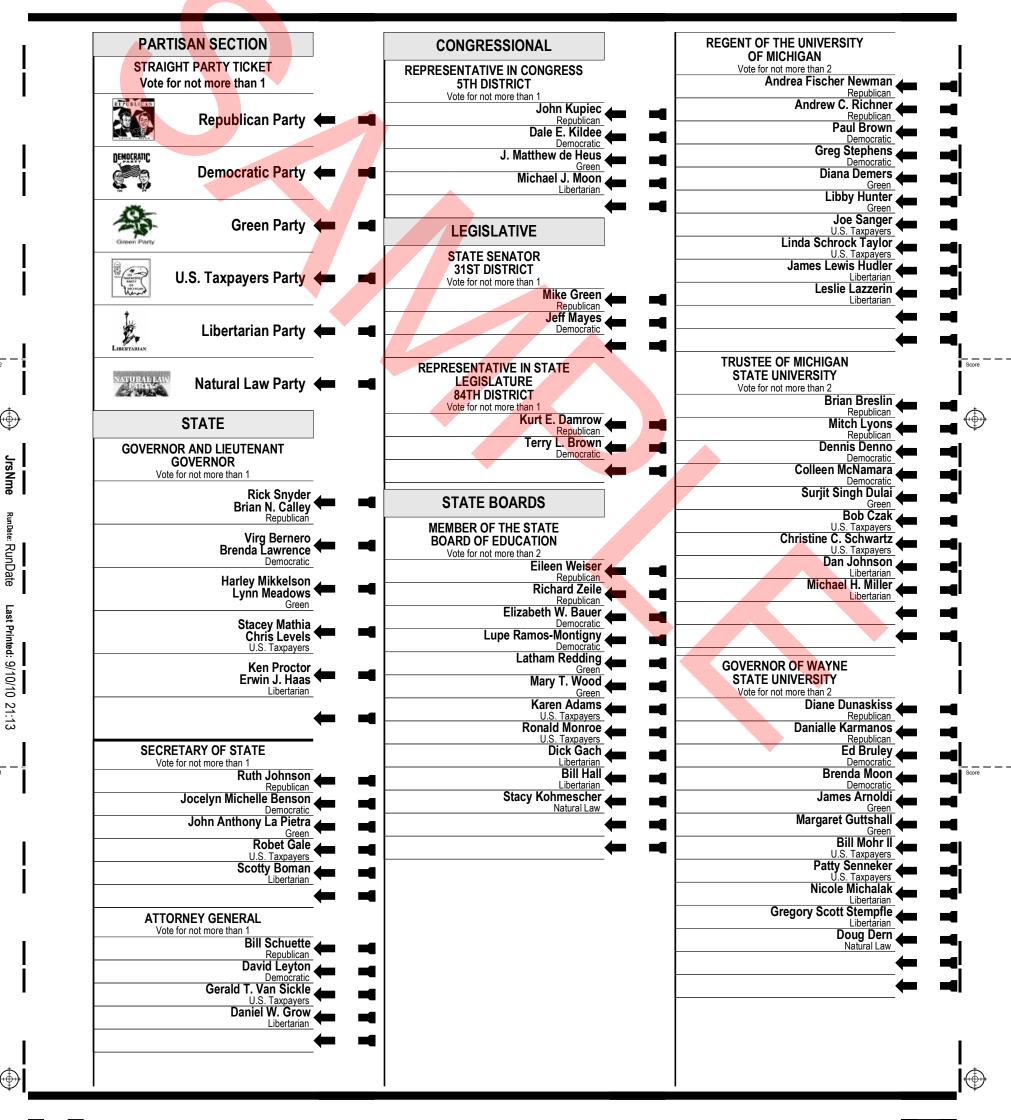
DO NOT vote for more candidates than indicated under each office title.

WRITE-IN CANDIDATES: To vote for a candidate whose name is not printed on the ballot, write or place the name of that candidate in the blank space provided and complete the arrow. This must be done even if you cast a straight party vote. Do not cast a write-in vote for a candidate whose name is already printed on the ballot for that office.

CHECK BOTH SIDES OF BALLOT: This ballot has two sides. Be certain to check the reverse side of the ballot.

WHEN YOU HAVE COMPLETED VOTING: Place the ballot in the secrecy sleeve so that votes cannot be seen and the numbered stub is visible. Return the ballot to the election official stationed at the tabulator. (If voting by absentee ballot, follow the instructions provided by the clerk for returning the ballot.)

NOTE: If you make a mistake, return your ballot to the election official and obtain a new ballot. Do not attempt to erase or correct any marks made in error.



VOTE BOTH FRONT AND BACK OF BALLOT

Trim

PER

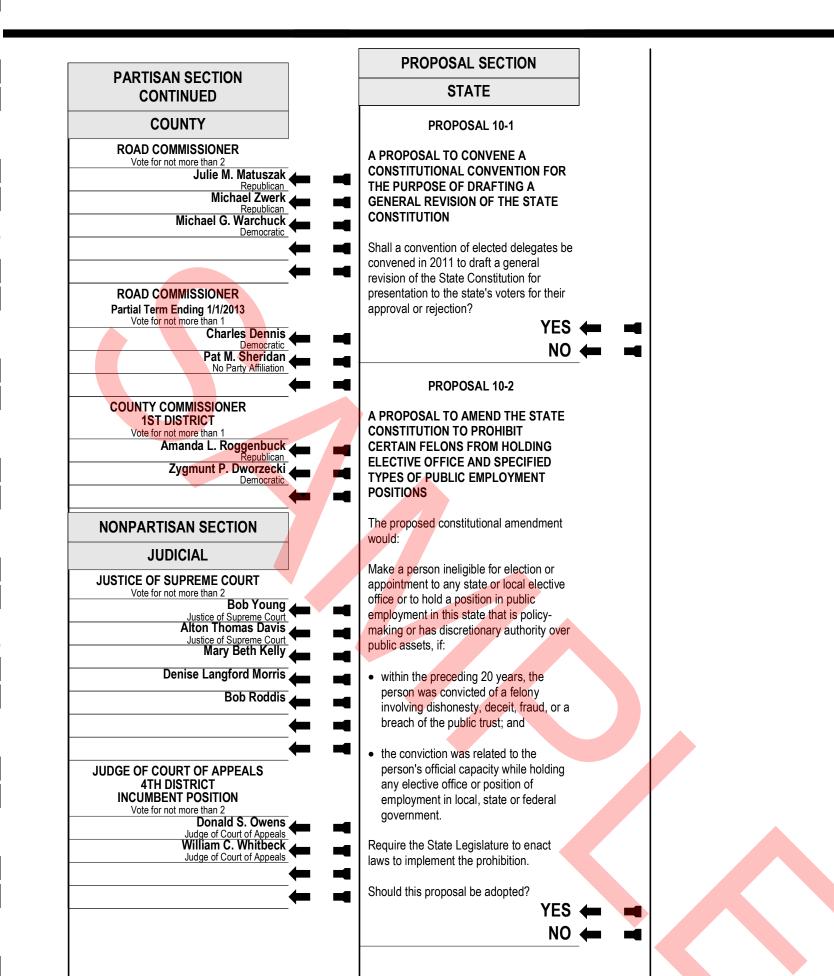
Score 3

Score 2

JrsNme


RunDate: RunDate

Last Printed: 9/10/\*



Trim

Optech



Trin

 $\cap$ 

# **OFFICIAL BALLOT** General Election Tuesday, November 2, 2010 Tuscola County, Michigan Ellington Township, Precinct 1

TO VOTE: Complete the arrow opposite each choice as shown: -----

Trim

PER

Page-

IMPORTANT: To mark your ballot, use only a black or blue ink pen. DO NOT USE ANY OTHER INK COLOR!

- PARTISAN SECTION: To vote the partisan section of the ballot, you may cast a "straight ticket," a "split ticket" or a "mixed ticket."
- Straight Ticket: Vote the party of your choice. Nothing further need be done in the partisan section.
- Split Ticket: You may vote a straight ticket AND vote for individual candidates of your choice.

Mixed Ticket: Vote for the individual candidates of your choice in each office.

NONPARTISAN and PROPOSAL SECTIONS of the ballot (if any) must be voted separately.

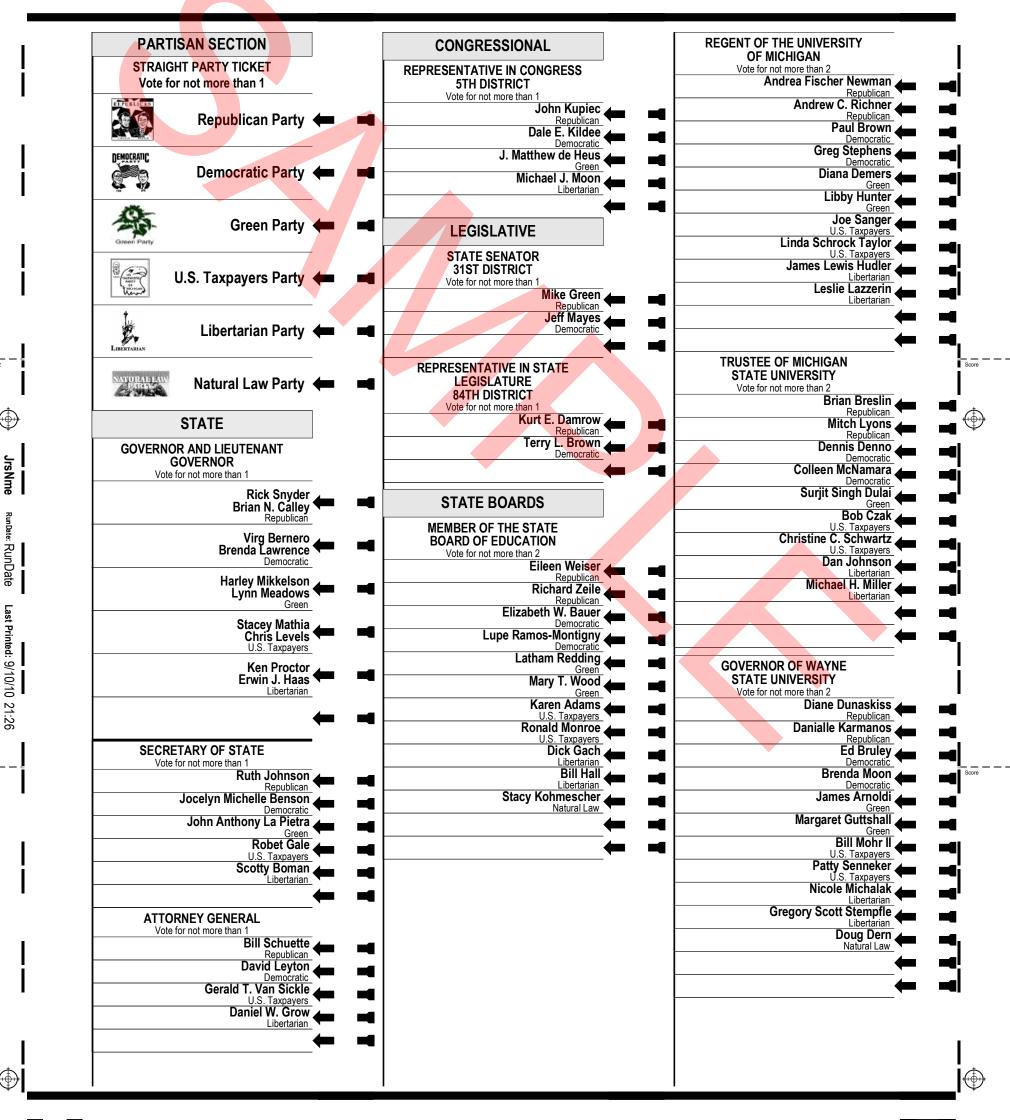
DO NOT vote for more candidates than indicated under each office title.

WRITE-IN CANDIDATES: To vote for a candidate whose name is not printed on the ballot, write or place the name of that candidate in the blank space provided and complete the arrow. This must be done even if you cast a straight party vote. Do not cast a write-in vote for a candidate whose name is already printed on the ballot for that office.

CHECK BOTH SIDES OF BALLOT: This ballot has two sides. Be certain to check the reverse side of the ballot.

WHEN YOU HAVE COMPLETED VOTING: Place the ballot in the secrecy sleeve so that votes cannot be seen and the numbered stub is visible. Return the ballot to the election official stationed at the tabulator. (If voting by absentee ballot, follow the instructions provided by the clerk for returning the ballot.)

NOTE: If you make a mistake, return your ballot to the election official and obtain a new ballot. Do not attempt to erase or correct any marks made in error.



VOTE BOTH FRONT AND BACK OF BALLOT

Run Date:

Last Printed: 9/10/\*

Trin

Optech

Trim

PER

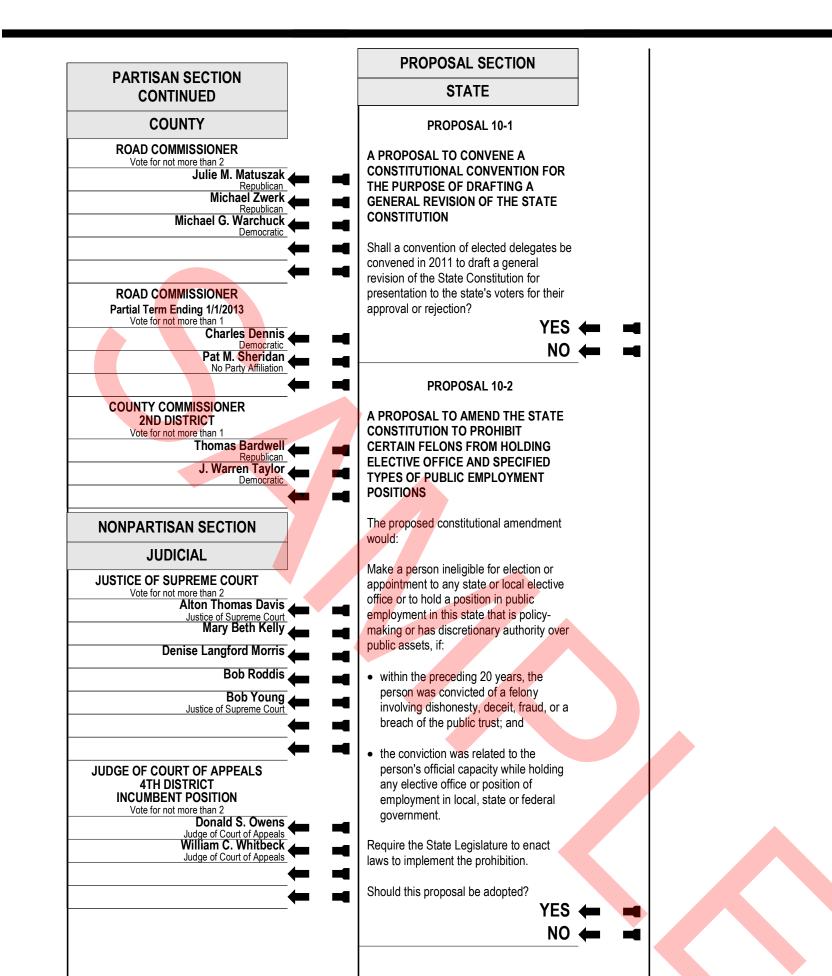
Score 3


Score 2

JrsNme

RunDate: RunDate

Last Printed: 9/10/\*





Trin

 $\frown$ 

# **OFFICIAL BALLOT** General Election Tuesday, November 2, 2010 Tuscola County, Michigan Elmwood Township, Precinct 1B

TO VOTE: Complete the arrow opposite each choice as shown: -----

Trim

PER

Page-

IMPORTANT: To mark your ballot, use only a black or blue ink pen. DO NOT USE ANY OTHER INK COLOR!

PARTISAN SECTION: To vote the partisan section of the ballot, you may cast a "straight ticket," a "split ticket" or a "mixed ticket."

Straight Ticket: Vote the party of your choice. Nothing further need be done in the partisan section.

Split Ticket: You may vote a straight ticket AND vote for individual candidates of your choice.

Mixed Ticket: Vote for the individual candidates of your choice in each office.

NONPARTISAN and PROPOSAL SECTIONS of the ballot (if any) must be voted separately.

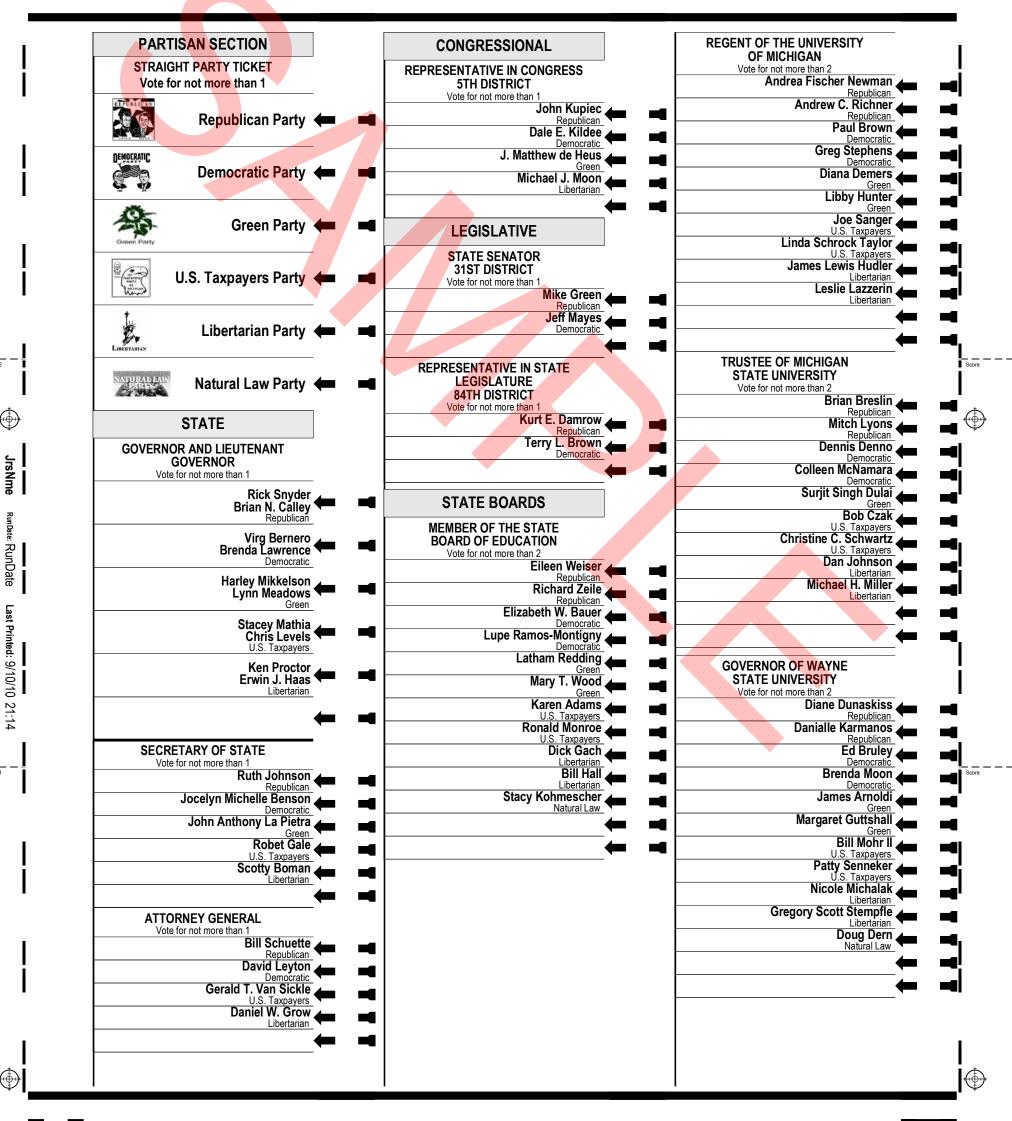
DO NOT vote for more candidates than indicated under each office title.

WRITE-IN CANDIDATES: To vote for a candidate whose name is not printed on the ballot, write or place the name of that candidate in the blank space provided and complete the arrow. This must be done even if you cast a straight party vote. Do not cast a write-in vote for a candidate whose name is already printed on the ballot for that office.

CHECK BOTH SIDES OF BALLOT: This ballot has two sides. Be certain to check the reverse side of the ballot.

WHEN YOU HAVE COMPLETED VOTING: Place the ballot in the secrecy sleeve so that votes cannot be seen and the numbered stub is visible. Return the ballot to the election official stationed at the tabulator. (If voting by absentee ballot, follow the instructions provided by the clerk for returning the ballot.)

NOTE: If you make a mistake, return your ballot to the election official and obtain a new ballot. Do not attempt to erase or correct any marks made in error.



VOTE BOTH FRONT AND BACK OF BALLOT

Trin

Optech

Trim

PER

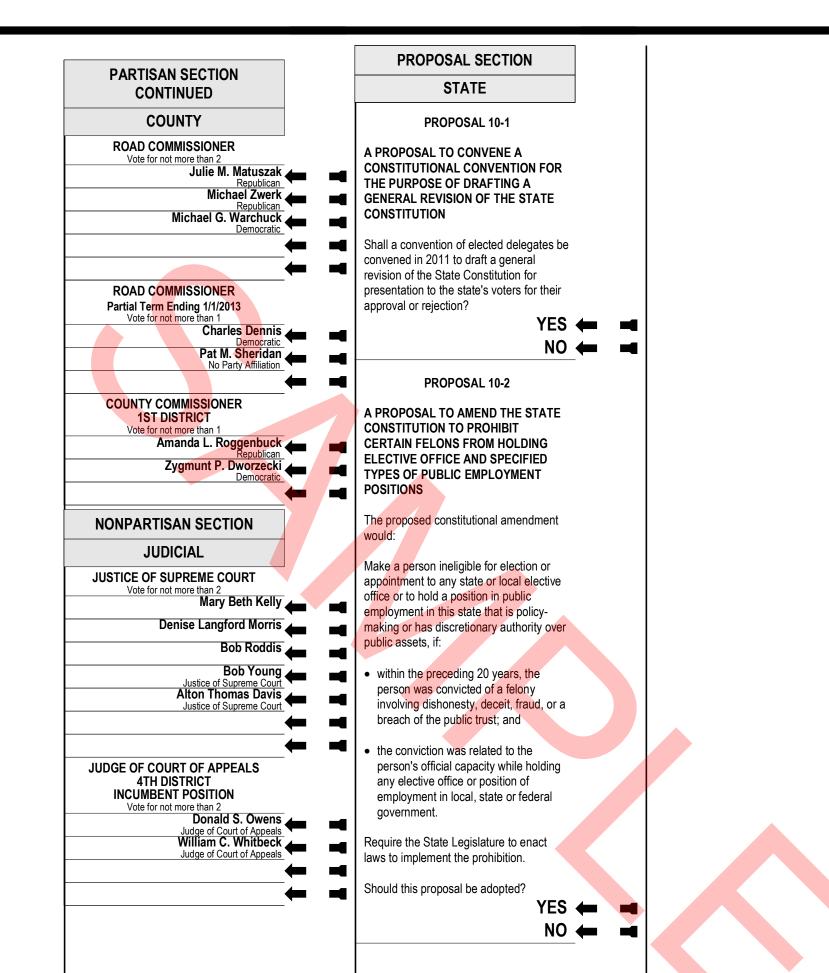
Score 3


Score 2

JrsNme

RunDate: RunDate

Last Printed: 9/10/\*





# **OFFICIAL BALLOT** General Election Tuesday, November 2, 2010 Tuscola County, Michigan Elmwood Township, Precinct 1A

TO VOTE: Complete the arrow opposite each choice as shown: -----

Trim

PER

Page-

IMPORTANT: To mark your ballot, use only a black or blue ink pen. DO NOT USE ANY OTHER INK COLOR!

PARTISAN SECTION: To vote the partisan section of the ballot, you may cast a "straight ticket," a "split ticket" or a "mixed ticket."

Straight Ticket: Vote the party of your choice. Nothing further need be done in the partisan section.

Split Ticket: You may vote a straight ticket AND vote for individual candidates of your choice.

Mixed Ticket: Vote for the individual candidates of your choice in each office.

NONPARTISAN and PROPOSAL SECTIONS of the ballot (if any) must be voted separately.

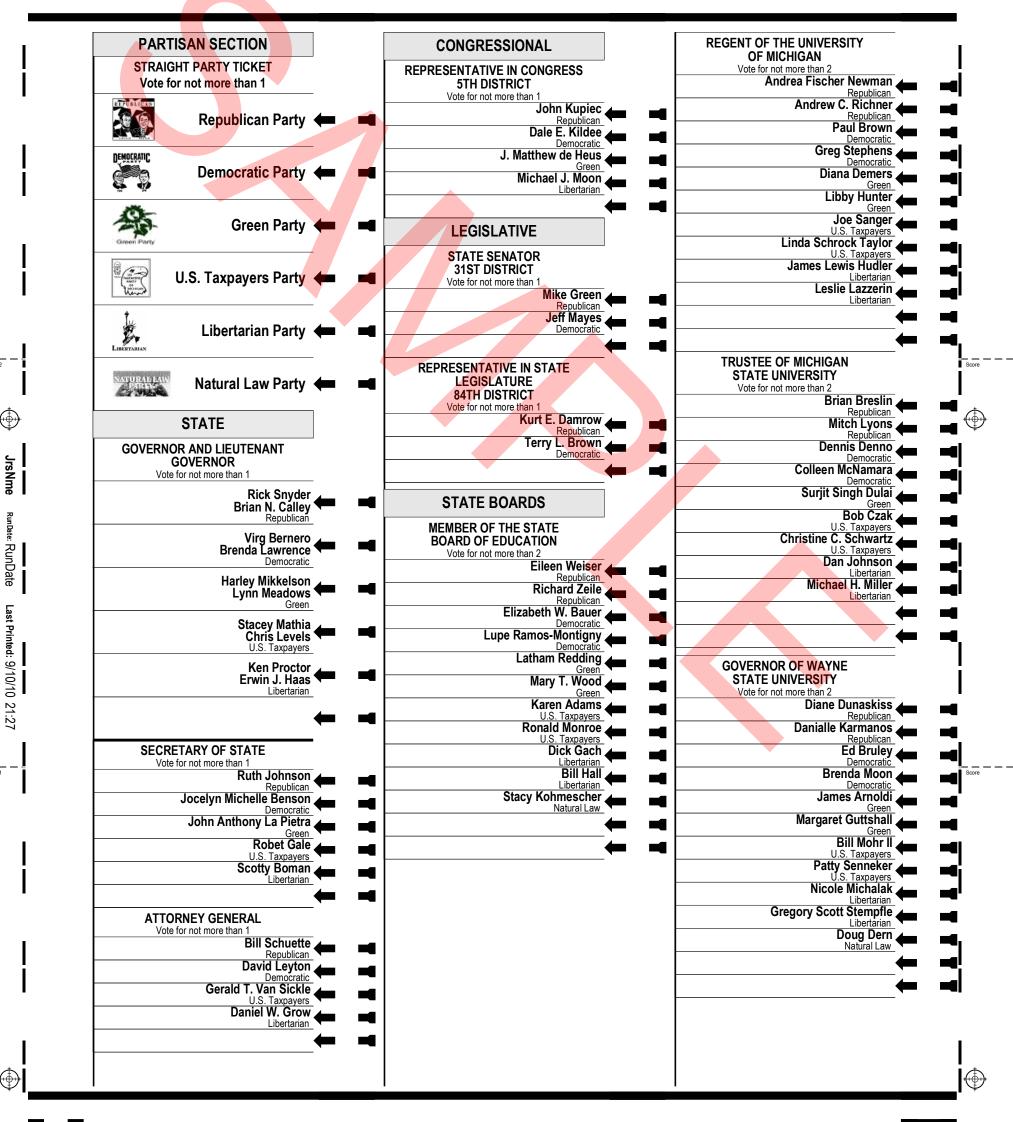
DO NOT vote for more candidates than indicated under each office title.

WRITE-IN CANDIDATES: To vote for a candidate whose name is not printed on the ballot, write or place the name of that candidate in the blank space provided and complete the arrow. This must be done even if you cast a straight party vote. Do not cast a write-in vote for a candidate whose name is already printed on the ballot for that office.

CHECK BOTH SIDES OF BALLOT: This ballot has two sides. Be certain to check the reverse side of the ballot.

WHEN YOU HAVE COMPLETED VOTING: Place the ballot in the secrecy sleeve so that votes cannot be seen and the numbered stub is visible. Return the ballot to the election official stationed at the tabulator. (If voting by absentee ballot, follow the instructions provided by the clerk for returning the ballot.)

NOTE: If you make a mistake, return your ballot to the election official and obtain a new ballot. Do not attempt to erase or correct any marks made in error.



 $\frown$ 

Trin

VOTE BOTH FRONT AND BACK OF BALLOT

Trin

Optech

Trim

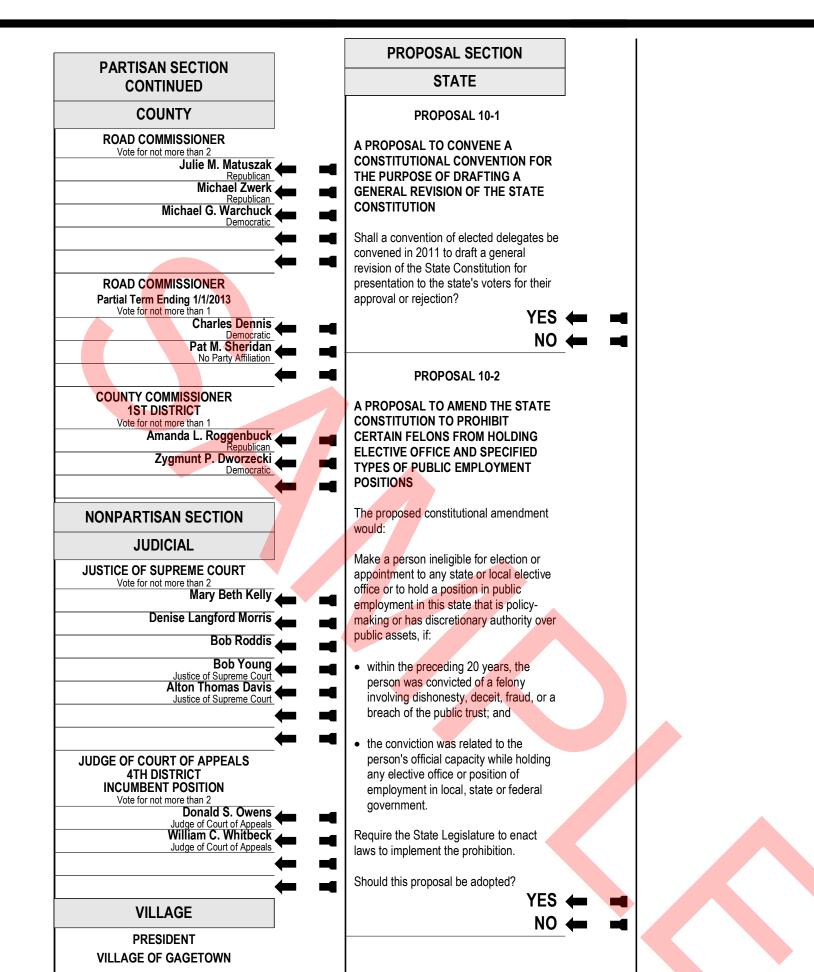
Score 3


Score 2

JrsNme

RunDate: RunDate

Last Printed: 9/11/1





# OFFICIAL BALLOT General Election Tuesday, November 2, 2010 Tuscola County, Michigan Fairgrove Township, Precinct 1B

Trim

PER

Page-

**IMPORTANT:** To mark your ballot, use only a black or blue ink pen. DO NOT USE ANY OTHER INK COLOR!

- PARTISAN SECTION: To vote the partisan section of the ballot, you may cast a "straight ticket," a "split ticket" or a "mixed ticket."
  - Straight Ticket: Vote the party of your choice. Nothing further need be done in the partisan section.
- Split Ticket: You may vote a straight ticket AND vote for individual candidates of your choice.

Mixed Ticket: Vote for the individual candidates of your choice in each office.

NONPARTISAN and PROPOSAL SECTIONS of the ballot (if any) must be voted separately.

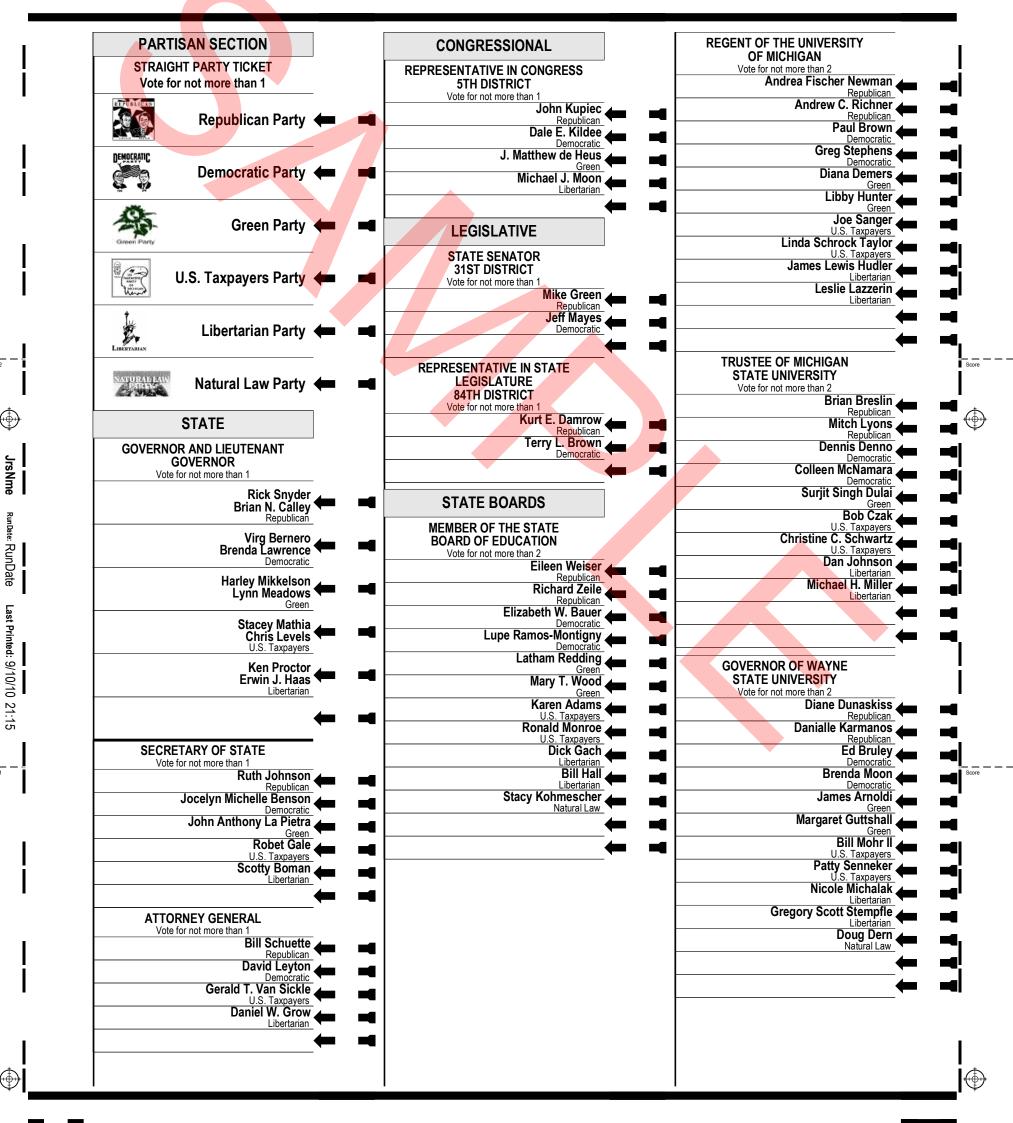
**DO NOT** vote for more candidates than indicated under each office title.

WRITE-IN CANDIDATES: To vote for a candidate whose name is not printed on the ballot, write or place the name of that candidate in the blank space provided and complete the arrow. This must be done even if you cast a straight party vote. Do not cast a write-in vote for a candidate whose name is already printed on the ballot for that office.

CHECK BOTH SIDES OF BALLOT: This ballot has two sides. Be certain to check the reverse side of the ballot.

WHEN YOU HAVE COMPLETED VOTING: Place the ballot in the secrecy sleeve so that votes cannot be seen and the numbered stub is visible. Return the ballot to the election official stationed at the tabulator. (If voting by absentee ballot, follow the instructions provided by the clerk for returning the ballot.)

NOTE: If you make a mistake, return your ballot to the election official and obtain a new ballot. Do not attempt to erase or correct any marks made in error.





Trin

VOTE BOTH FRONT AND BACK OF BALLOT

Trim

Trin

Optech

Trim

PER

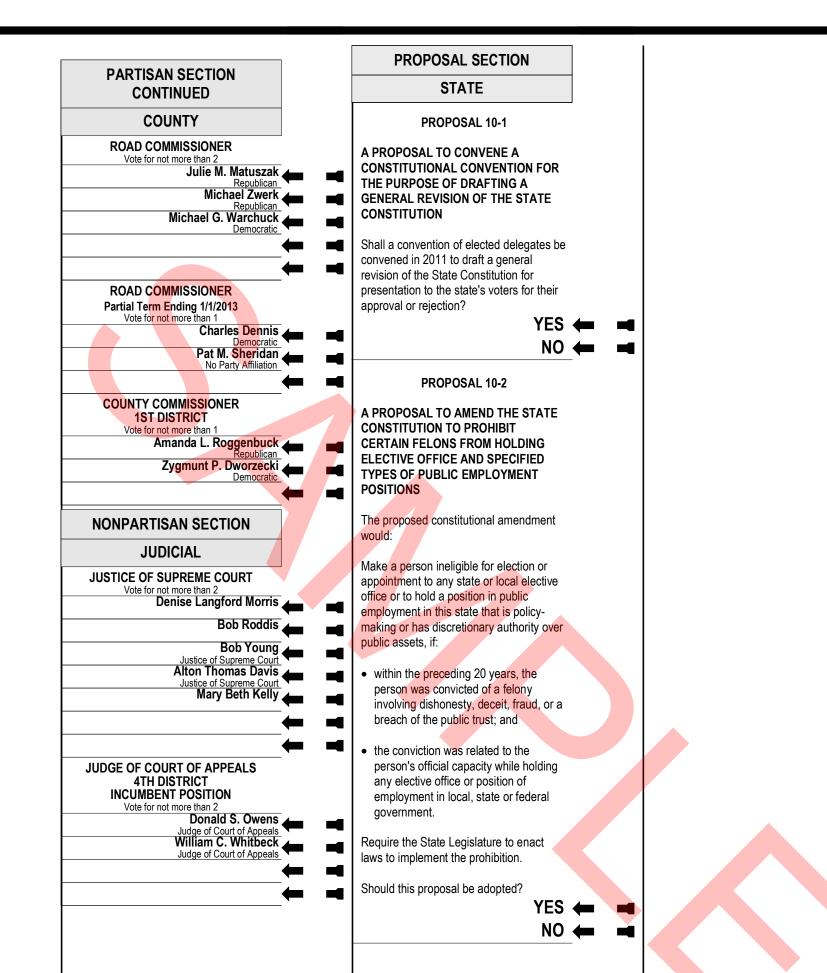
Score 3


Score 2

JrsNme

RunDate: RunDate

Last Printed: 9/10/\*





Trin

# **OFFICIAL BALLOT** General Election Tuesday, November 2, 2010 Tuscola County, Michigan Fairgrove Township, Precinct 1A

TO VOTE: Complete the arrow opposite each choice as shown: -----

Trim

PER

Page-

IMPORTANT: To mark your ballot, use only a black or blue ink pen. DO NOT USE ANY OTHER INK COLOR!

- PARTISAN SECTION: To vote the partisan section of the ballot, you may cast a "straight ticket," a "split ticket" or a "mixed ticket."
  - Straight Ticket: Vote the party of your choice. Nothing further need be done in the partisan section.
- Split Ticket: You may vote a straight ticket AND vote for individual candidates of your choice.

Mixed Ticket: Vote for the individual candidates of your choice in each office.

NONPARTISAN and PROPOSAL SECTIONS of the ballot (if any) must be voted separately.

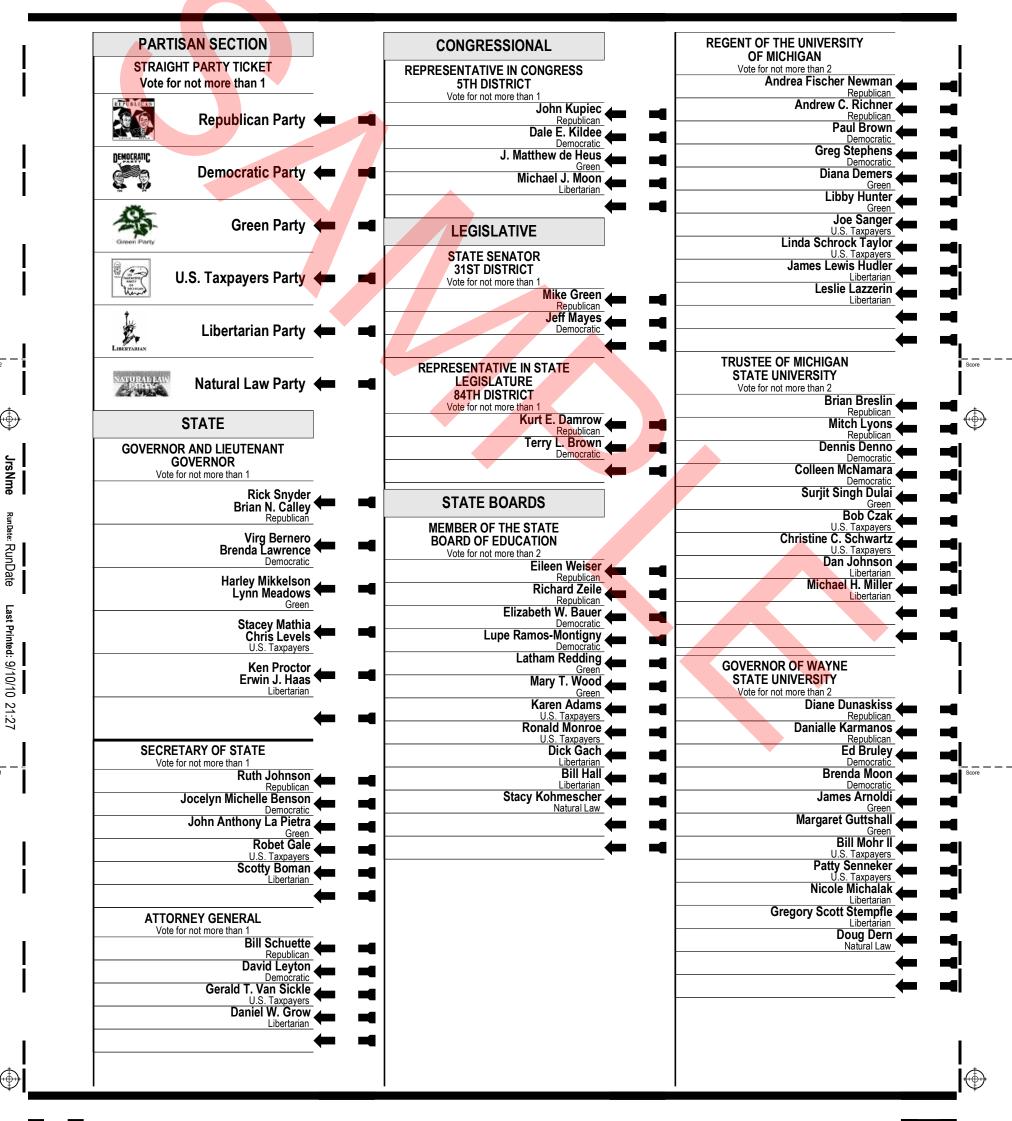
DO NOT vote for more candidates than indicated under each office title.

WRITE-IN CANDIDATES: To vote for a candidate whose name is not printed on the ballot, write or place the name of that candidate in the blank space provided and complete the arrow. This must be done even if you cast a straight party vote. Do not cast a write-in vote for a candidate whose name is already printed on the ballot for that office.

CHECK BOTH SIDES OF BALLOT: This ballot has two sides. Be certain to check the reverse side of the ballot.

WHEN YOU HAVE COMPLETED VOTING: Place the ballot in the secrecy sleeve so that votes cannot be seen and the numbered stub is visible. Return the ballot to the election official stationed at the tabulator. (If voting by absentee ballot, follow the instructions provided by the clerk for returning the ballot.)

NOTE: If you make a mistake, return your ballot to the election official and obtain a new ballot. Do not attempt to erase or correct any marks made in error.



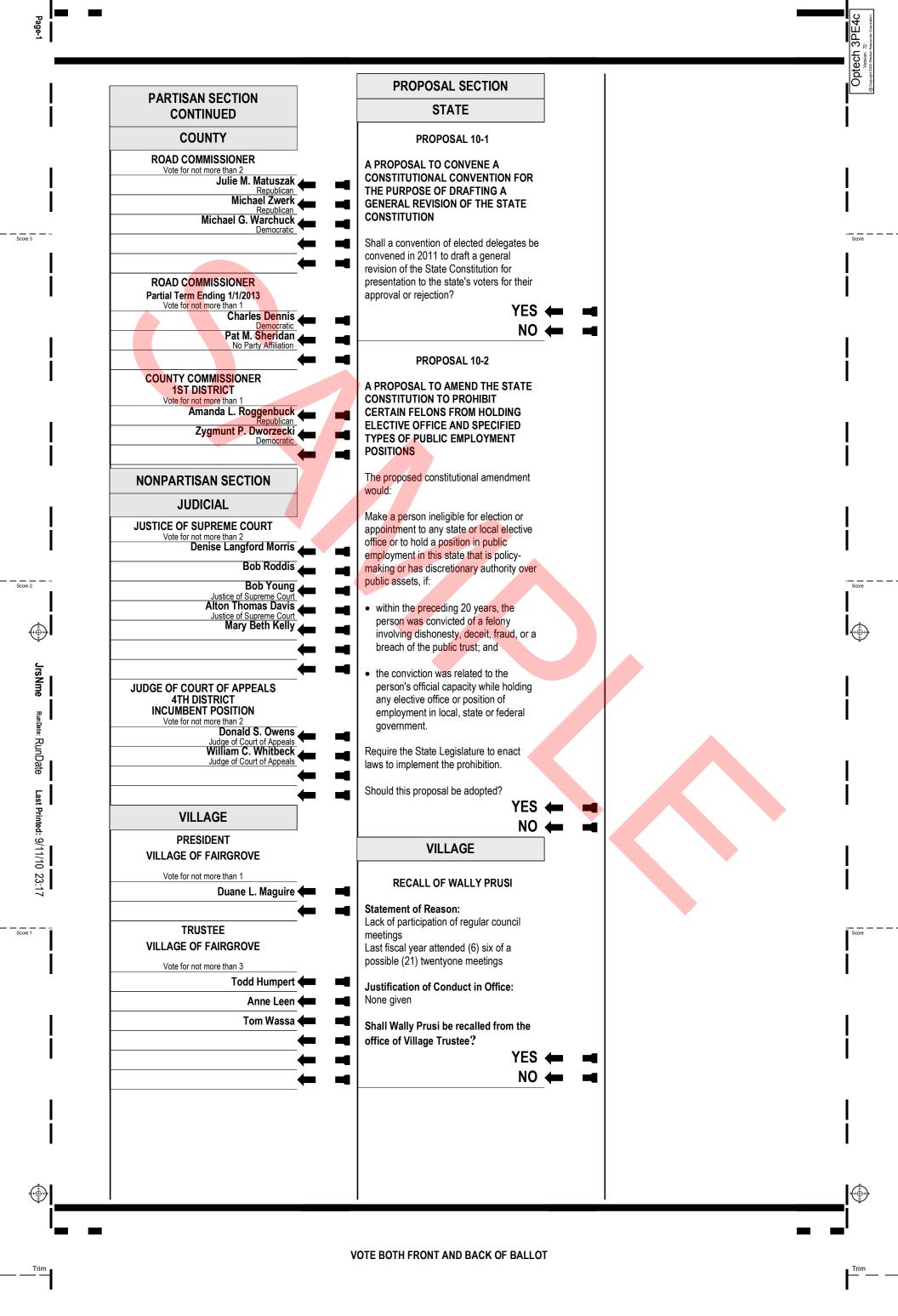
VOTE BOTH FRONT AND BACK OF BALLOT

RunDate:

2

Trir

Trim



# **OFFICIAL BALLOT** General Election Tuesday, November 2, 2010 Tuscola County, Michigan Fremont Township, Precinct 1

TO VOTE: Complete the arrow opposite each choice as shown: -----

Trim

PER

Page-

IMPORTANT: To mark your ballot, use only a black or blue ink pen. DO NOT USE ANY OTHER INK COLOR!

- PARTISAN SECTION: To vote the partisan section of the ballot, you may cast a "straight ticket," a "split ticket" or a "mixed ticket."
  - Straight Ticket: Vote the party of your choice. Nothing further need be done in the partisan section.
- Split Ticket: You may vote a straight ticket AND vote for individual candidates of your choice.

Mixed Ticket: Vote for the individual candidates of your choice in each office.

NONPARTISAN and PROPOSAL SECTIONS of the ballot (if any) must be voted separately.


DO NOT vote for more candidates than indicated under each office title.

WRITE-IN CANDIDATES: To vote for a candidate whose name is not printed on the ballot, write or place the name of that candidate in the blank space provided and complete the arrow. This must be done even if you cast a straight party vote. Do not cast a write-in vote for a candidate whose name is already printed on the ballot for that office.

CHECK BOTH SIDES OF BALLOT: This ballot has two sides. Be certain to check the reverse side of the ballot.

WHEN YOU HAVE COMPLETED VOTING: Place the ballot in the secrecy sleeve so that votes cannot be seen and the numbered stub is visible. Return the ballot to the election official stationed at the tabulator. (If voting by absentee ballot, follow the instructions provided by the clerk for returning the ballot.)

NOTE: If you make a mistake, return your ballot to the election official and obtain a new ballot. Do not attempt to erase or correct any marks made in error.





Trin

VOTE BOTH FRONT AND BACK OF BALLOT

Run Date:

» RunDate

Last Printed: 9/10/\*

2

Trim

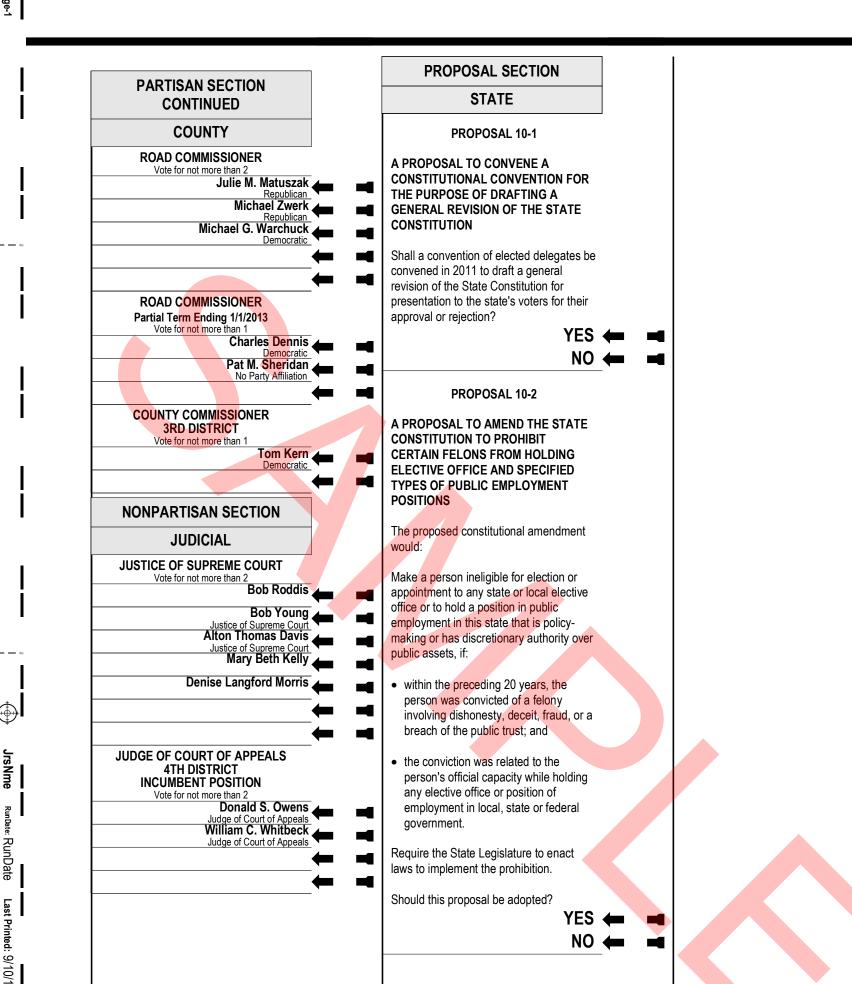
PER

Score 3

Score 2


RunDate: RunDate

Last Printed: 9/10/\*



Trin

Optech



Trin

Đ

റ

**OFFICIAL BALLOT** General Election Tuesday, November 2, 2010 Tuscola County, Michigan Gilford Township, Precinct 1

TO VOTE: Complete the arrow opposite each choice as shown: -----

Trim

PER

Page-

IMPORTANT: To mark your ballot, use only a black or blue ink pen. DO NOT USE ANY OTHER INK COLOR!

PARTISAN SECTION: To vote the partisan section of the ballot, you may cast a "straight ticket," a "split ticket" or a "mixed ticket."

Straight Ticket: Vote the party of your choice. Nothing further need be done in the partisan section.

Split Ticket: You may vote a straight ticket AND vote for individual candidates of your choice.

Mixed Ticket: Vote for the individual candidates of your choice in each office.

NONPARTISAN and PROPOSAL SECTIONS of the ballot (if any) must be voted separately.


DO NOT vote for more candidates than indicated under each office title.

WRITE-IN CANDIDATES: To vote for a candidate whose name is not printed on the ballot, write or place the name of that candidate in the blank space provided and complete the arrow. This must be done even if you cast a straight party vote. Do not cast a write-in vote for a candidate whose name is already printed on the ballot for that office.

CHECK BOTH SIDES OF BALLOT: This ballot has two sides. Be certain to check the reverse side of the ballot.

WHEN YOU HAVE COMPLETED VOTING: Place the ballot in the secrecy sleeve so that votes cannot be seen and the numbered stub is visible. Return the ballot to the election official stationed at the tabulator. (If voting by absentee ballot, follow the instructions provided by the clerk for returning the ballot.)

NOTE: If you make a mistake, return your ballot to the election official and obtain a new ballot. Do not attempt to erase or correct any marks made in error.



VOTE BOTH FRONT AND BACK OF BALLOT

Run Date:

Trim

PER


Score 3

Score 2

JrsNme


RunDate: RunDate

Last Printed: 9/10/\*



Trim

Optech



Trin

C

# **OFFICIAL BALLOT General Election** Tuesday, November 2, 2010 Tuscola County, Michigan Indianfields Township, Precinct 1

TO VOTE: Complete the arrow opposite each choice as shown: -----

IMPORTANT: To mark your ballot, use only a black or blue ink pen. DO NOT USE ANY OTHER INK COLOR!

PARTISAN SECTION: To vote the partisan section of the ballot, you may cast a "straight ticket," a "split ticket" or a "mixed ticket."

Straight Ticket: Vote the party of your choice. Nothing further need be done in the partisan section.

Split Ticket: You may vote a straight ticket AND vote for individual candidates of your choice.

Mixed Ticket: Vote for the individual candidates of your choice in each office.

NONPARTISAN and PROPOSAL SECTIONS of the ballot (if any) must be voted separately.

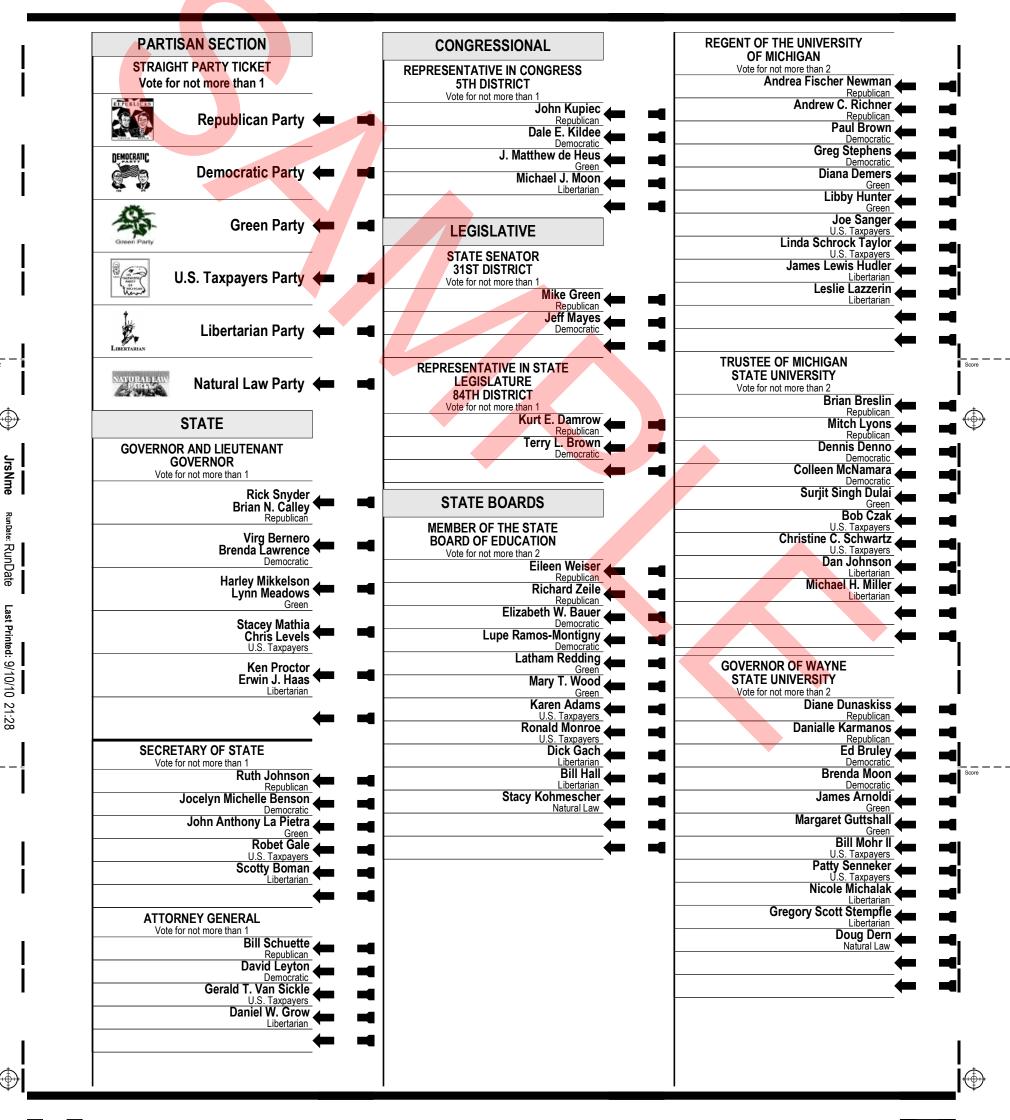
DO NOT vote for more candidates than indicated under each office title.

WRITE-IN CANDIDATES: To vote for a candidate whose name is not printed on the ballot, write or place the name of that candidate in the blank space provided and complete the arrow. This must be done even if you cast a straight party vote. Do not cast a write-in vote for a candidate whose name is already printed on the ballot for that office.

CHECK BOTH SIDES OF BALLOT: This ballot has two sides. Be certain to check the reverse side of the ballot.

WHEN YOU HAVE COMPLETED VOTING: Place the ballot in the secrecy sleeve so that votes cannot be seen and the numbered stub is visible. Return the ballot to the election official stationed at the tabulator. (If voting by absentee ballot, follow the instructions provided by the clerk for returning the ballot.)

NOTE: If you make a mistake, return your ballot to the election official and obtain a new ballot. Do not attempt to erase or correct any marks made in error.



Trim

PER

Page-

VOTE BOTH FRONT AND BACK OF BALLOT

Run Date:

Last Printed: 9/10/\*

Trim

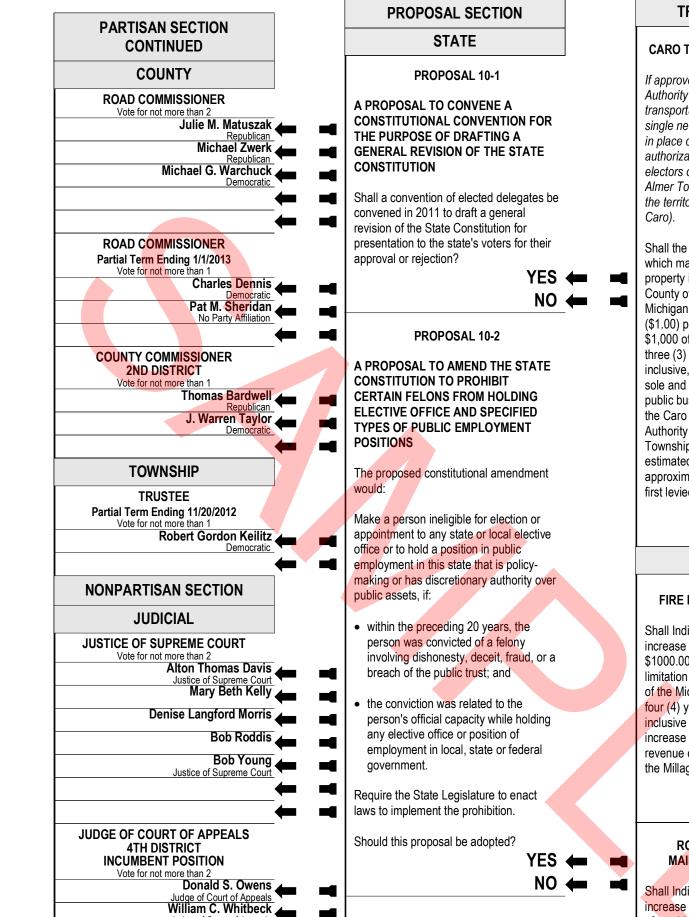
Score 3

Score 2

JrsNme

RunDate: RunDate

Last Printed: 9/10/



Judge of Court of Appeals

# TRANSIT AUTHORITY

Trin

Optech

### CARO TRANSIT MILLAGE PROPOSAL

If approved, this proposal will permit the Authority to continue to fund public transportation services by substituting a single new authorization in place of two existing millage authorizations previously approved by the electors of Indianfields Township and Almer Township (which included the territory which was the Village of Caro).

Shall the limitation on the amount of taxes which may be imposed on taxable property in the Caro Transit Authority, County of Tuscola, Michigan, be increased by One Dollar (\$1.00) per thousand dollars (\$1.00 per \$1,000 of taxable value) for a period of three (3) years, 2010 to 2012,

inclusive, as new additional millage for the sole and exclusive purpose of providing public bus transportation services within the Caro Transit

Authority (Indianfields Township, Almer Township and the City of Caro)? It is estimated that 1.00 mill would raise approximately \$231,524 when first levied in 2010.

> YES NO

> > YES

NO


### TOWNSHIP

### FIRE PROTECTION PROPOSITION

Shall Indianfields Township impose an increase of up to .75 mills (\$0.75 per \$1000.00 of taxable value) in the tax limitation imposed under Article IX, Sec. 6 of the Michigan Constitution and levy it for four (4) years, 2011 through 2014 inclusive for Fire Protection? The increase would result in an estimated revenue of \$48,021.00 in the first year that the Millage is levied.

ROAD IMPROVEMENT AND MAINTENANCE PROPOSITION

Shall Indianfields Township impose an increase of up to 1 mill (\$1.00 per \$1,000 of taxable value) in the tax limitation



# **OFFICIAL BALLOT** General Election Tuesday, November 2, 2010 Tuscola County, Michigan Juniata Township, Precinct 1A

TO VOTE: Complete the arrow opposite each choice as shown: -----

Trim

PER

Page-

IMPORTANT: To mark your ballot, use only a black or blue ink pen. DO NOT USE ANY OTHER INK COLOR!

- PARTISAN SECTION: To vote the partisan section of the ballot, you may cast a "straight ticket," a "split ticket" or a "mixed ticket."
  - Straight Ticket: Vote the party of your choice. Nothing further need be done in the partisan section.
- Split Ticket: You may vote a straight ticket AND vote for individual candidates of your choice.

Mixed Ticket: Vote for the individual candidates of your choice in each office.

NONPARTISAN and PROPOSAL SECTIONS of the ballot (if any) must be voted separately.

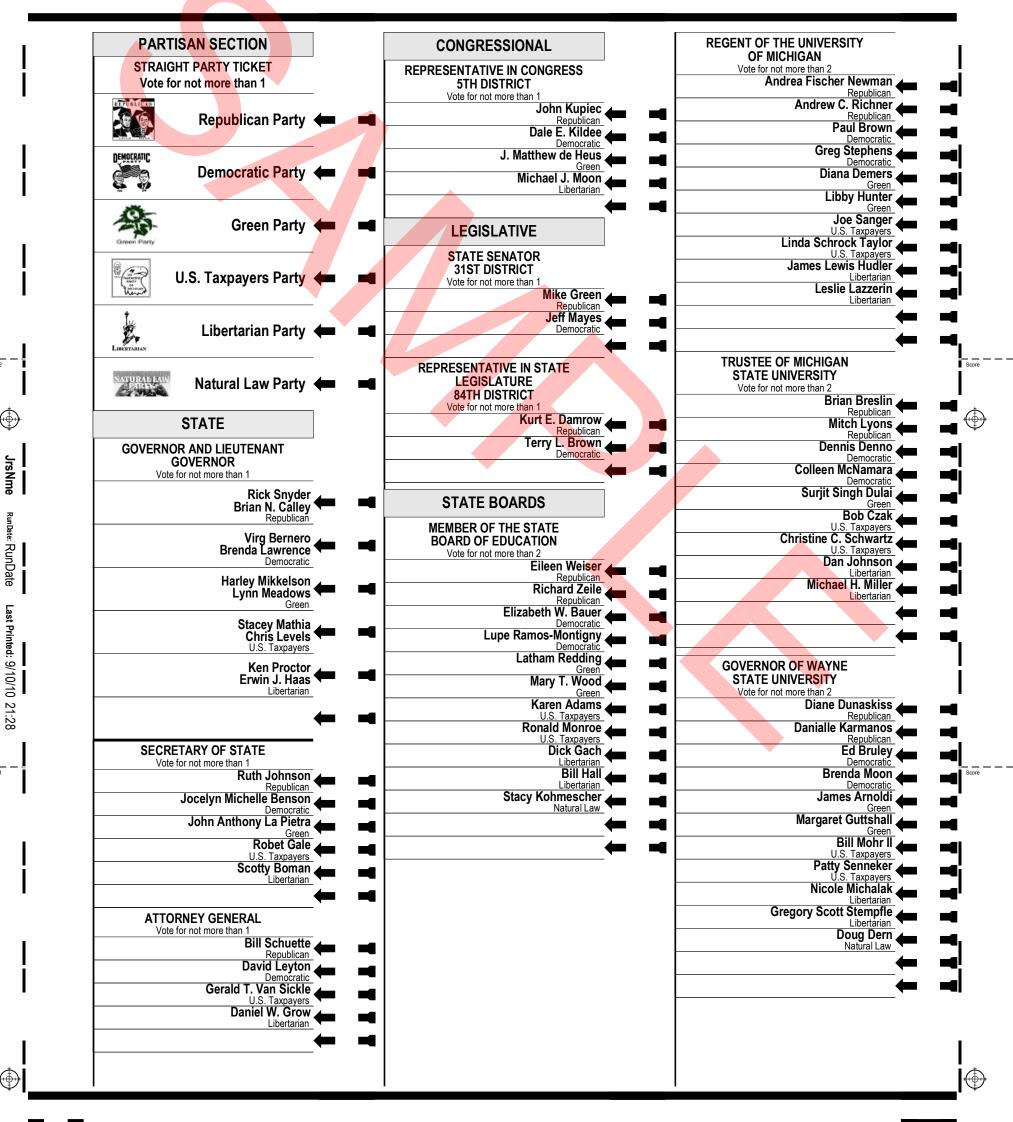
DO NOT vote for more candidates than indicated under each office title.

WRITE-IN CANDIDATES: To vote for a candidate whose name is not printed on the ballot, write or place the name of that candidate in the blank space provided and complete the arrow. This must be done even if you cast a straight party vote. Do not cast a write-in vote for a candidate whose name is already printed on the ballot for that office.

CHECK BOTH SIDES OF BALLOT: This ballot has two sides. Be certain to check the reverse side of the ballot.

WHEN YOU HAVE COMPLETED VOTING: Place the ballot in the secrecy sleeve so that votes cannot be seen and the numbered stub is visible. Return the ballot to the election official stationed at the tabulator. (If voting by absentee ballot, follow the instructions provided by the clerk for returning the ballot.)

NOTE: If you make a mistake, return your ballot to the election official and obtain a new ballot. Do not attempt to erase or correct any marks made in error.





Trin

VOTE BOTH FRONT AND BACK OF BALLOT

Run Date:

Trin

Optech

Trim

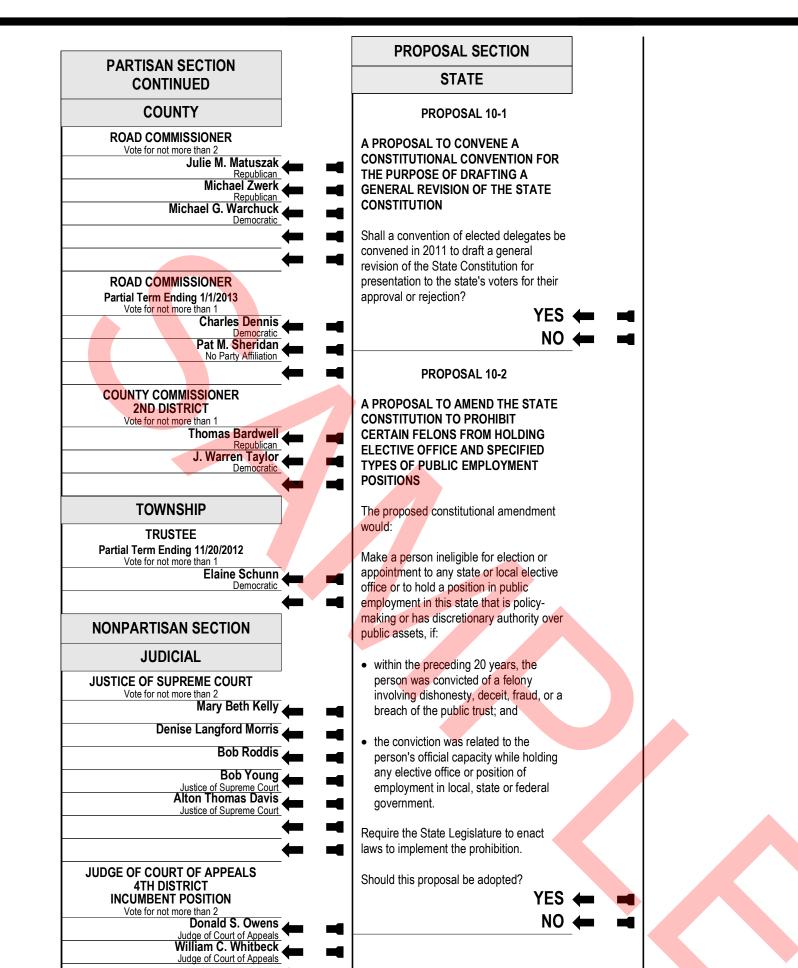
Score 3


Score 2

JrsNme

RunDate: RunDate

Last Printed: 9/10/\*





# **OFFICIAL BALLOT** General Election Tuesday, November 2, 2010 Tuscola County, Michigan Juniata Township, Precinct 1B

TO VOTE: Complete the arrow opposite each choice as shown: -----

Trim

PER

Page-

IMPORTANT: To mark your ballot, use only a black or blue ink pen. DO NOT USE ANY OTHER INK COLOR!

- PARTISAN SECTION: To vote the partisan section of the ballot, you may cast a "straight ticket," a "split ticket" or a "mixed ticket."
- Straight Ticket: Vote the party of your choice. Nothing further need be done in the partisan section.
- Split Ticket: You may vote a straight ticket AND vote for individual candidates of your choice.

Mixed Ticket: Vote for the individual candidates of your choice in each office.

NONPARTISAN and PROPOSAL SECTIONS of the ballot (if any) must be voted separately.

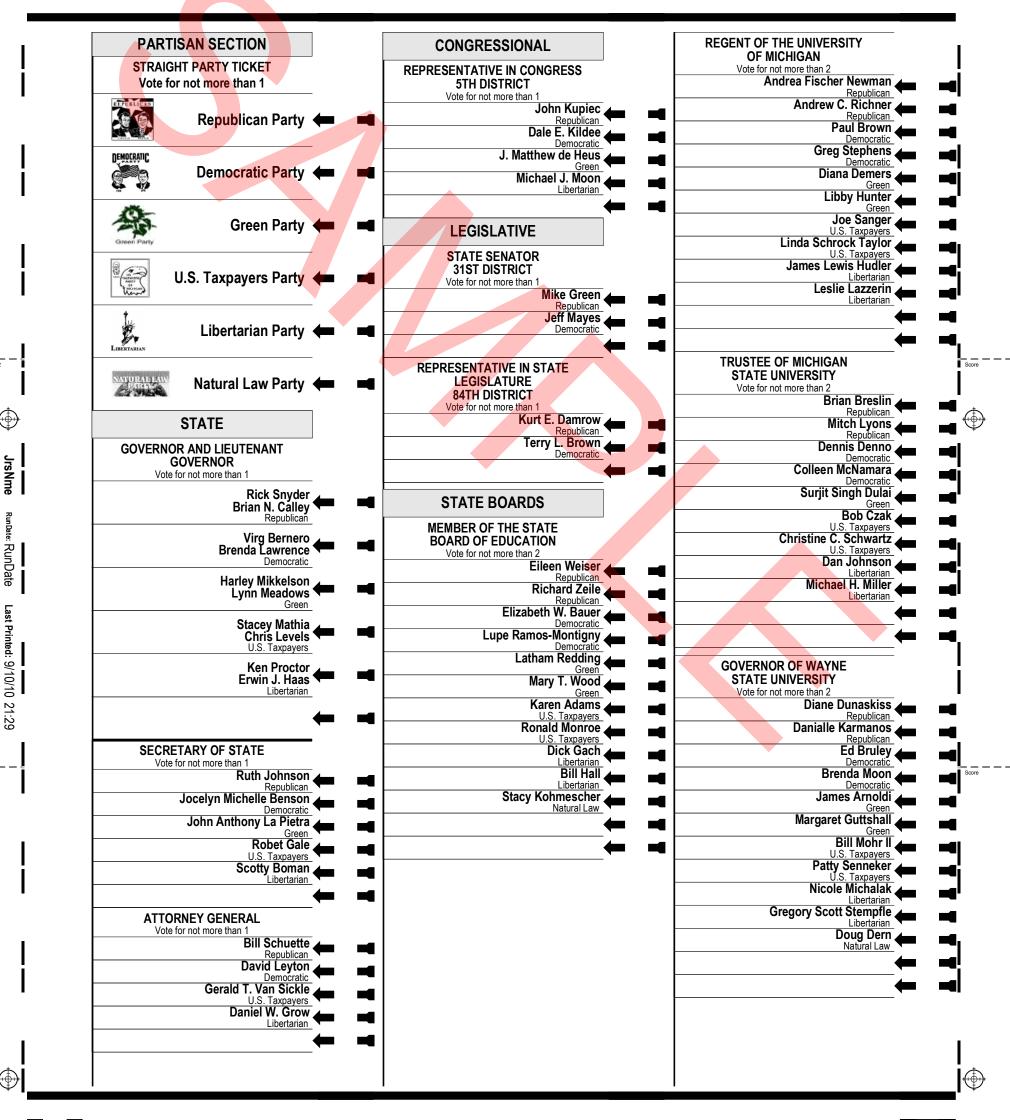
DO NOT vote for more candidates than indicated under each office title.

WRITE-IN CANDIDATES: To vote for a candidate whose name is not printed on the ballot, write or place the name of that candidate in the blank space provided and complete the arrow. This must be done even if you cast a straight party vote. Do not cast a write-in vote for a candidate whose name is already printed on the ballot for that office.

CHECK BOTH SIDES OF BALLOT: This ballot has two sides. Be certain to check the reverse side of the ballot.

WHEN YOU HAVE COMPLETED VOTING: Place the ballot in the secrecy sleeve so that votes cannot be seen and the numbered stub is visible. Return the ballot to the election official stationed at the tabulator. (If voting by absentee ballot, follow the instructions provided by the clerk for returning the ballot.)

NOTE: If you make a mistake, return your ballot to the election official and obtain a new ballot. Do not attempt to erase or correct any marks made in error.





Trin

VOTE BOTH FRONT AND BACK OF BALLOT

Run Date:

» RunDate

Last Printed: 9/10/\*

2

Trin

Optech

Trim

PER

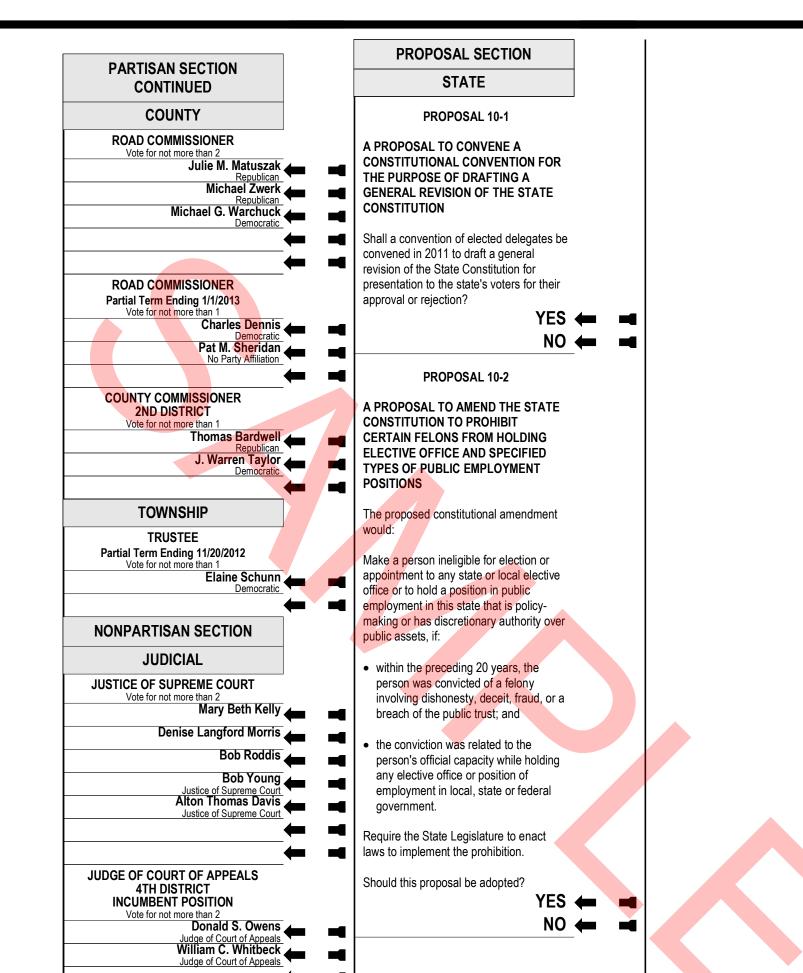
Score 3


Score 2

JrsNme

RunDate: RunDate

Last Printed: 9/10/1





Trin

 $\frown$ 

# **OFFICIAL BALLOT** General Election Tuesday, November 2, 2010 Tuscola County, Michigan Kingston Township, Precinct 1

TO VOTE: Complete the arrow opposite each choice as shown: -----

Trim

PER

Page-

IMPORTANT: To mark your ballot, use only a black or blue ink pen. DO NOT USE ANY OTHER INK COLOR!

PARTISAN SECTION: To vote the partisan section of the ballot, you may cast a "straight ticket," a "split ticket" or a "mixed ticket."

Straight Ticket: Vote the party of your choice. Nothing further need be done in the partisan section.

Split Ticket: You may vote a straight ticket AND vote for individual candidates of your choice.

Mixed Ticket: Vote for the individual candidates of your choice in each office.

NONPARTISAN and PROPOSAL SECTIONS of the ballot (if any) must be voted separately.

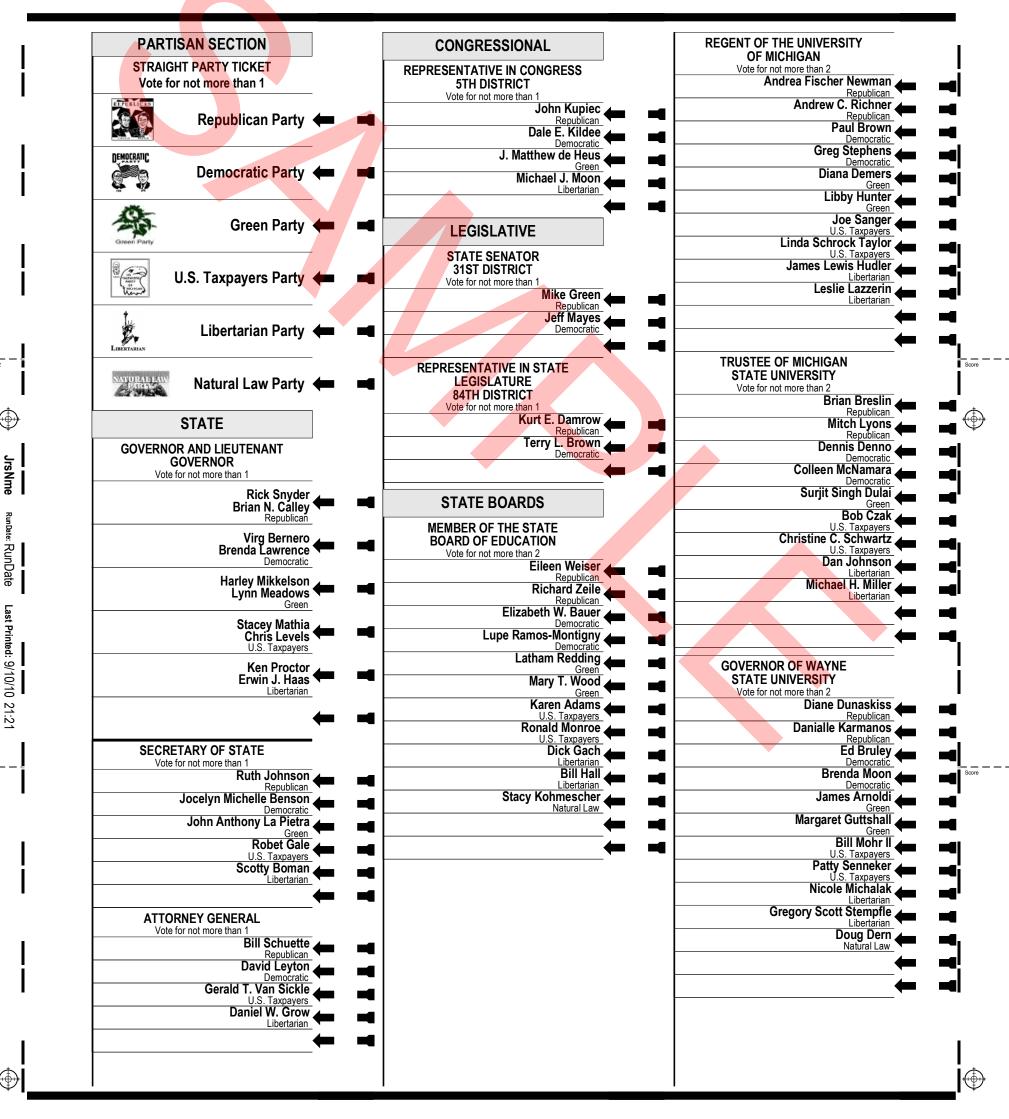
DO NOT vote for more candidates than indicated under each office title.

WRITE-IN CANDIDATES: To vote for a candidate whose name is not printed on the ballot, write or place the name of that candidate in the blank space provided and complete the arrow. This must be done even if you cast a straight party vote. Do not cast a write-in vote for a candidate whose name is already printed on the ballot for that office.

CHECK BOTH SIDES OF BALLOT: This ballot has two sides. Be certain to check the reverse side of the ballot.

WHEN YOU HAVE COMPLETED VOTING: Place the ballot in the secrecy sleeve so that votes cannot be seen and the numbered stub is visible. Return the ballot to the election official stationed at the tabulator. (If voting by absentee ballot, follow the instructions provided by the clerk for returning the ballot.)

NOTE: If you make a mistake, return your ballot to the election official and obtain a new ballot. Do not attempt to erase or correct any marks made in error.



VOTE BOTH FRONT AND BACK OF BALLOT

Run Date:

Last Printed: 9/10/\*

Trin

Optech

Trim

PER

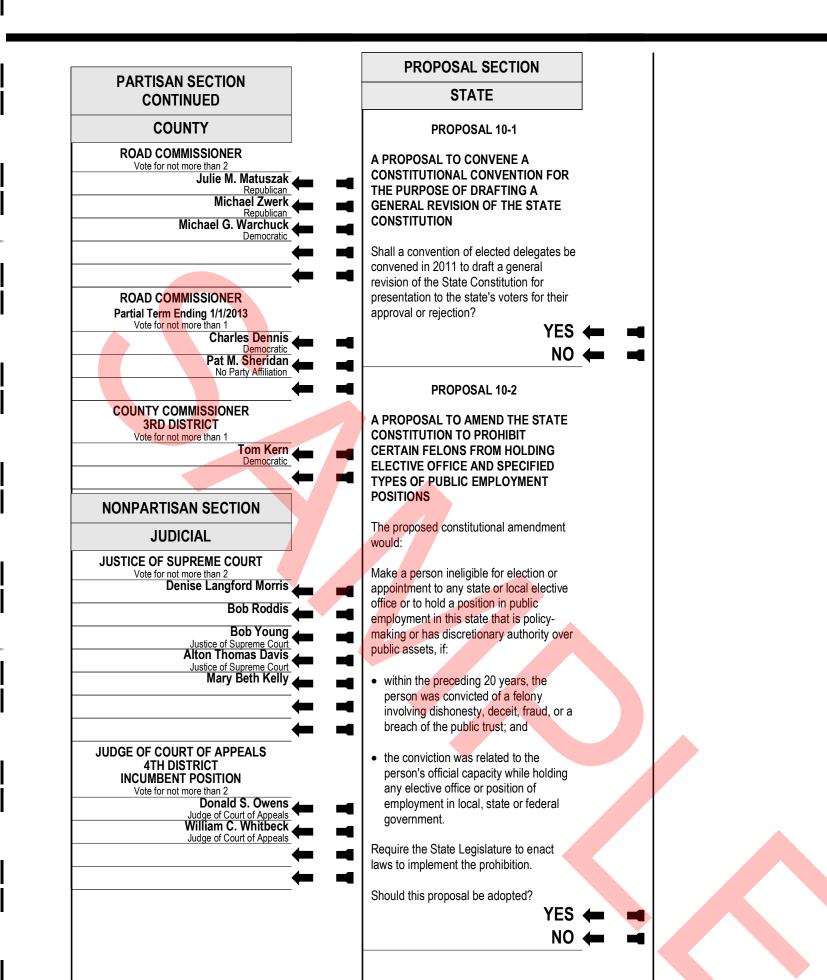
Score 3


Score 2

JrsNme

RunDate: RunDate

Last Printed: 9/10/\*





# **OFFICIAL BALLOT** General Election Tuesday, November 2, 2010 Tuscola County, Michigan Koylton Township, Precinct 1

TO VOTE: Complete the arrow opposite each choice as shown: -----

Trim

PER

Page-

IMPORTANT: To mark your ballot, use only a black or blue ink pen. DO NOT USE ANY OTHER INK COLOR!

- PARTISAN SECTION: To vote the partisan section of the ballot, you may cast a "straight ticket," a "split ticket" or a "mixed ticket."
  - Straight Ticket: Vote the party of your choice. Nothing further need be done in the partisan section.
- Split Ticket: You may vote a straight ticket AND vote for individual candidates of your choice.

Mixed Ticket: Vote for the individual candidates of your choice in each office.

NONPARTISAN and PROPOSAL SECTIONS of the ballot (if any) must be voted separately.


DO NOT vote for more candidates than indicated under each office title.

WRITE-IN CANDIDATES: To vote for a candidate whose name is not printed on the ballot, write or place the name of that candidate in the blank space provided and complete the arrow. This must be done even if you cast a straight party vote. Do not cast a write-in vote for a candidate whose name is already printed on the ballot for that office.

CHECK BOTH SIDES OF BALLOT: This ballot has two sides. Be certain to check the reverse side of the ballot.

WHEN YOU HAVE COMPLETED VOTING: Place the ballot in the secrecy sleeve so that votes cannot be seen and the numbered stub is visible. Return the ballot to the election official stationed at the tabulator. (If voting by absentee ballot, follow the instructions provided by the clerk for returning the ballot.)

NOTE: If you make a mistake, return your ballot to the election official and obtain a new ballot. Do not attempt to erase or correct any marks made in error.





Trin

VOTE BOTH FRONT AND BACK OF BALLOT

Run Date:

» RunDate

Last Printed: 9/10/\*

2

Trir

Optech

Trim

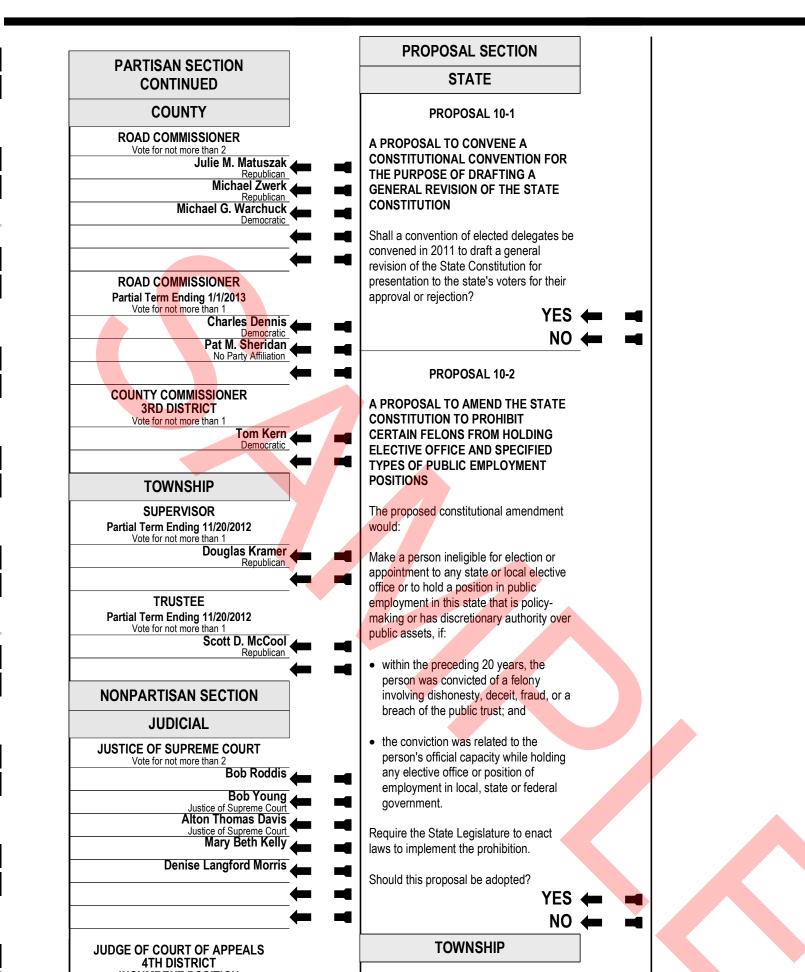
Score 3


Score 2

JrsNme

RunDate: RunDate

Last Printed: 9/11/1





Trin

# **OFFICIAL BALLOT** General Election Tuesday, November 2, 2010 Tuscola County, Michigan Millington Township, Precinct 1A

TO VOTE: Complete the arrow opposite each choice as shown: -----

Trim

PER

Page-

IMPORTANT: To mark your ballot, use only a black or blue ink pen. DO NOT USE ANY OTHER INK COLOR!

- PARTISAN SECTION: To vote the partisan section of the ballot, you may cast a "straight ticket," a "split ticket" or a "mixed ticket."
- Straight Ticket: Vote the party of your choice. Nothing further need be done in the partisan section.
- Split Ticket: You may vote a straight ticket AND vote for individual candidates of your choice.

Mixed Ticket: Vote for the individual candidates of your choice in each office.

NONPARTISAN and PROPOSAL SECTIONS of the ballot (if any) must be voted separately.

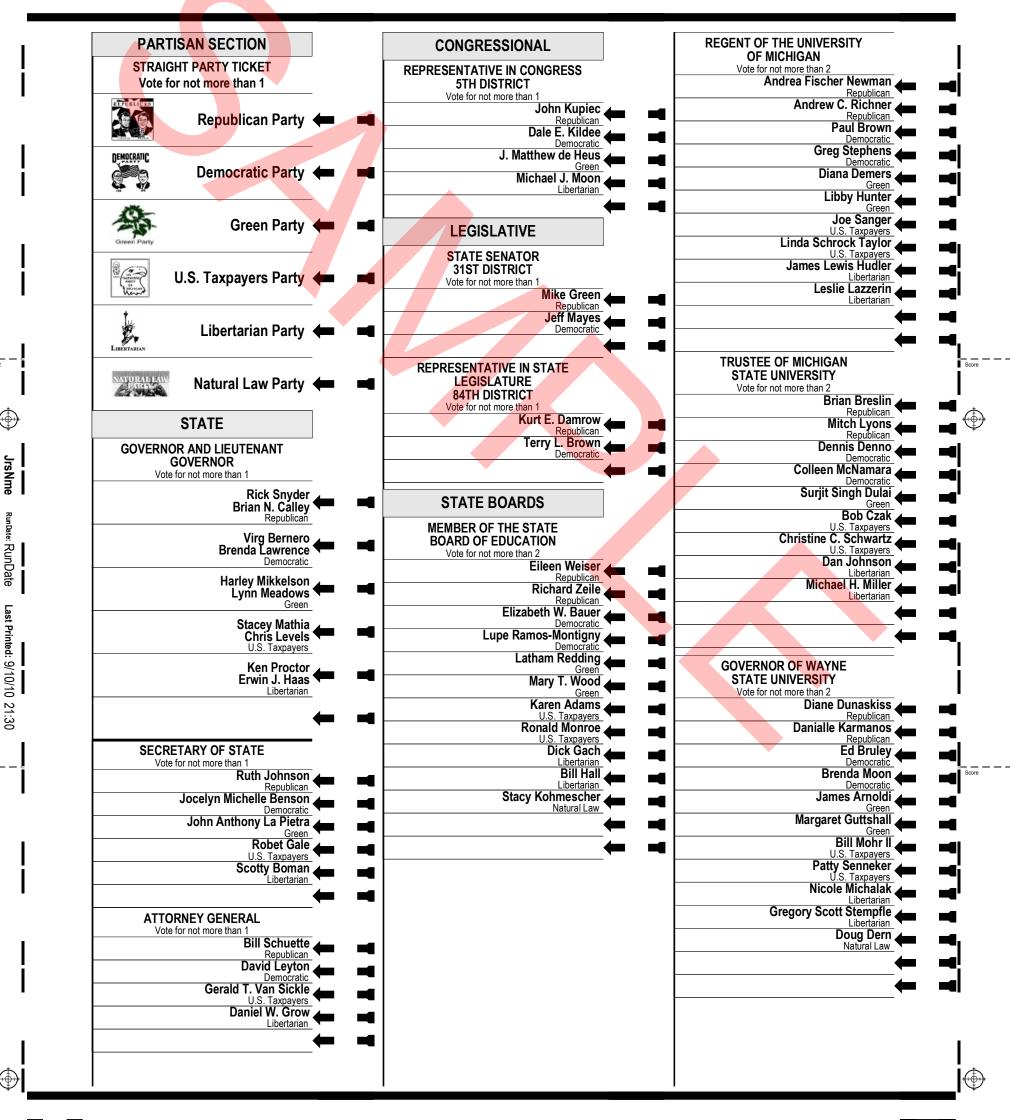
DO NOT vote for more candidates than indicated under each office title.

WRITE-IN CANDIDATES: To vote for a candidate whose name is not printed on the ballot, write or place the name of that candidate in the blank space provided and complete the arrow. This must be done even if you cast a straight party vote. Do not cast a write-in vote for a candidate whose name is already printed on the ballot for that office.

CHECK BOTH SIDES OF BALLOT: This ballot has two sides. Be certain to check the reverse side of the ballot.

WHEN YOU HAVE COMPLETED VOTING: Place the ballot in the secrecy sleeve so that votes cannot be seen and the numbered stub is visible. Return the ballot to the election official stationed at the tabulator. (If voting by absentee ballot, follow the instructions provided by the clerk for returning the ballot.)

NOTE: If you make a mistake, return your ballot to the election official and obtain a new ballot. Do not attempt to erase or correct any marks made in error.



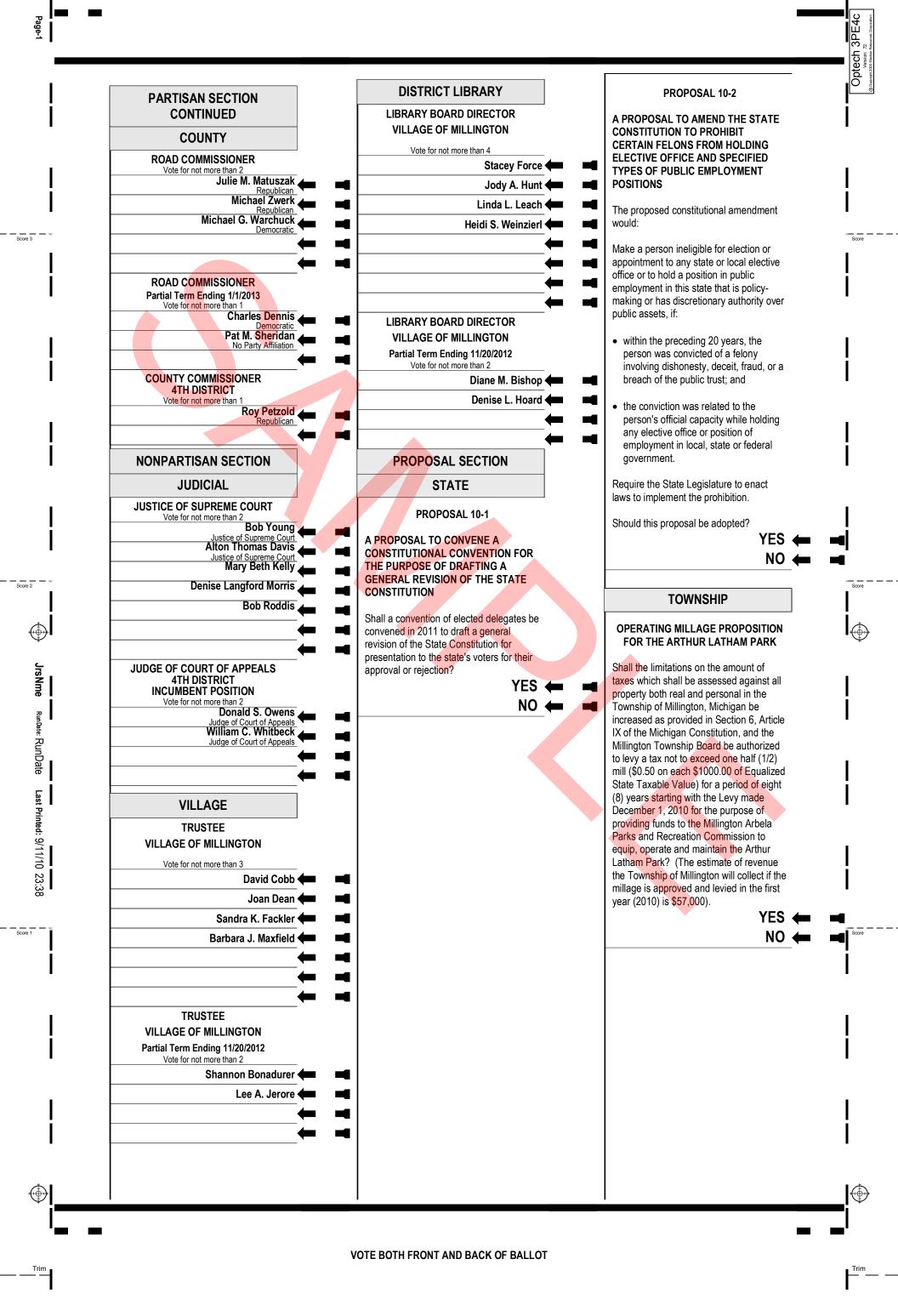
VOTE BOTH FRONT AND BACK OF BALLOT

Run Date:

» RunDate

Last Printed: 9/10/\*

Trim



Trim

Trin

# **OFFICIAL BALLOT** General Election Tuesday, November 2, 2010 Tuscola County, Michigan Millington Township, Precinct 1B

TO VOTE: Complete the arrow opposite each choice as shown: -----

Trim

PER

Page-

IMPORTANT: To mark your ballot, use only a black or blue ink pen. DO NOT USE ANY OTHER INK COLOR!

- PARTISAN SECTION: To vote the partisan section of the ballot, you may cast a "straight ticket," a "split ticket" or a "mixed ticket."
  - Straight Ticket: Vote the party of your choice. Nothing further need be done in the partisan section.
- Split Ticket: You may vote a straight ticket AND vote for individual candidates of your choice.

Mixed Ticket: Vote for the individual candidates of your choice in each office.

NONPARTISAN and PROPOSAL SECTIONS of the ballot (if any) must be voted separately.

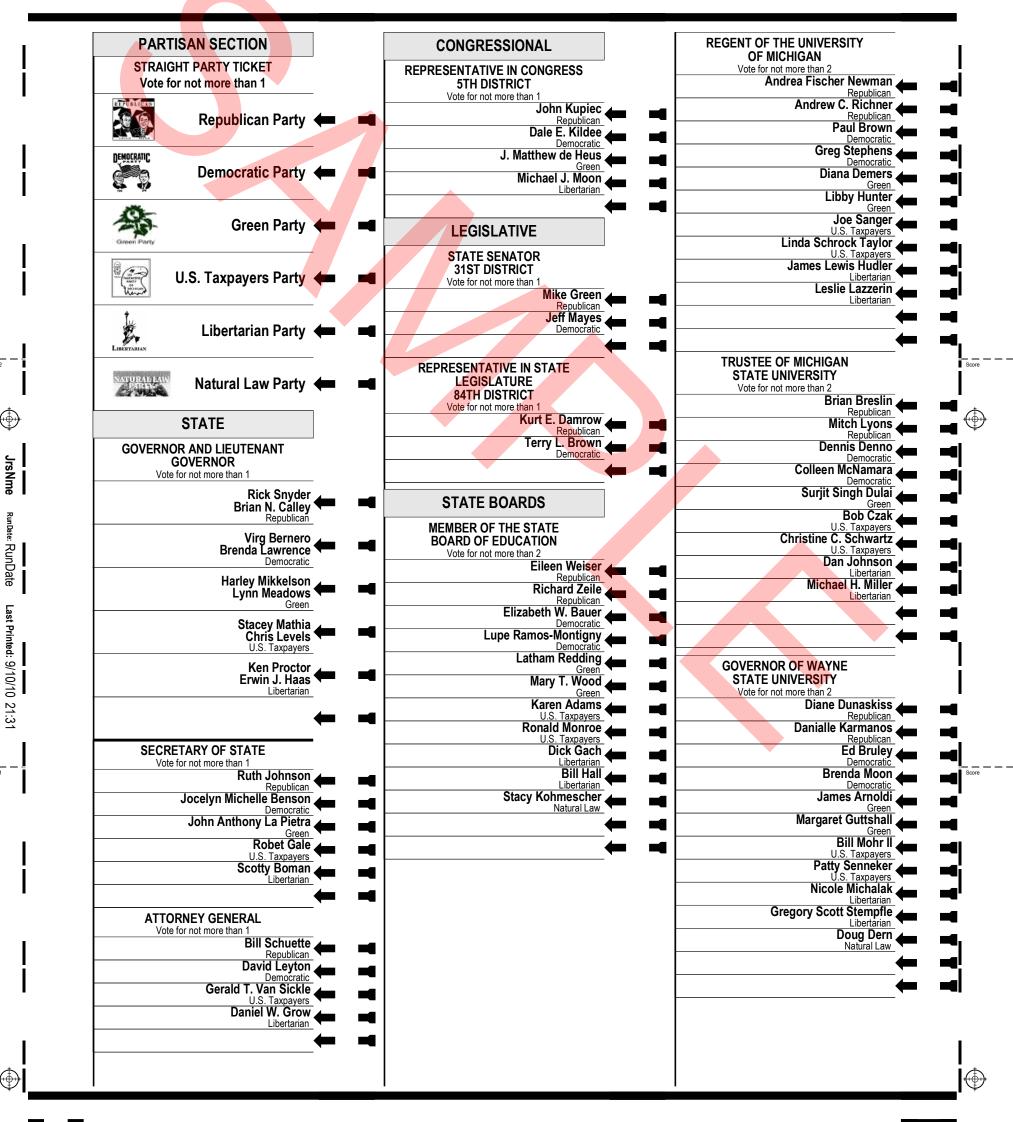
DO NOT vote for more candidates than indicated under each office title.

WRITE-IN CANDIDATES: To vote for a candidate whose name is not printed on the ballot, write or place the name of that candidate in the blank space provided and complete the arrow. This must be done even if you cast a straight party vote. Do not cast a write-in vote for a candidate whose name is already printed on the ballot for that office.

CHECK BOTH SIDES OF BALLOT: This ballot has two sides. Be certain to check the reverse side of the ballot.

WHEN YOU HAVE COMPLETED VOTING: Place the ballot in the secrecy sleeve so that votes cannot be seen and the numbered stub is visible. Return the ballot to the election official stationed at the tabulator. (If voting by absentee ballot, follow the instructions provided by the clerk for returning the ballot.)

NOTE: If you make a mistake, return your ballot to the election official and obtain a new ballot. Do not attempt to erase or correct any marks made in error.



VOTE BOTH FRONT AND BACK OF BALLOT

RunDate:

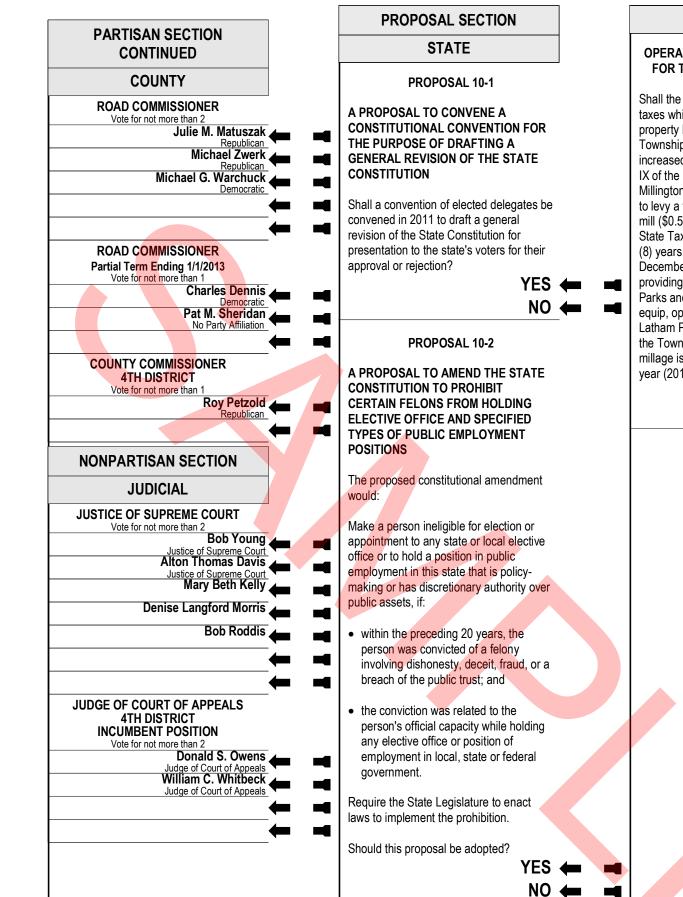
Trim

Score 3

Score 2

JrsNme

RunDate: RunDate



# TOWNSHIP

Trin


Optech

### OPERATING MILLAGE PROPOSITION FOR THE ARTHUR LATHAM PARK

Shall the limitations on the amount of taxes which shall be assessed against all property both real and personal in the Township of Millington, Michigan be increased as provided in Section 6, Article IX of the Michigan Constitution, and the Millington Township Board be authorized to levy a tax not to exceed one half (1/2) mill (\$0.50 on each \$1000.00 of Equalized State Taxable Value) for a period of eight (8) years starting with the Levy made December 1, 2010 for the purpose of providing funds to the Millington Arbela Parks and Recreation Commission to equip, operate and maintain the Arthur Latham Park? (The estimate of revenue the Township of Millington will collect if the millage is approved and levied in the first year (2010) is \$57,000).

YES

NO



# **OFFICIAL BALLOT** General Election Tuesday, November 2, 2010 Tuscola County, Michigan Millington Township, Precinct 2A

TO VOTE: Complete the arrow opposite each choice as shown: -----

Trim

PER

Page-

IMPORTANT: To mark your ballot, use only a black or blue ink pen. DO NOT USE ANY OTHER INK COLOR!

- PARTISAN SECTION: To vote the partisan section of the ballot, you may cast a "straight ticket," a "split ticket" or a "mixed ticket."
  - Straight Ticket: Vote the party of your choice. Nothing further need be done in the partisan section.
- Split Ticket: You may vote a straight ticket AND vote for individual candidates of your choice.

Mixed Ticket: Vote for the individual candidates of your choice in each office.

NONPARTISAN and PROPOSAL SECTIONS of the ballot (if any) must be voted separately.

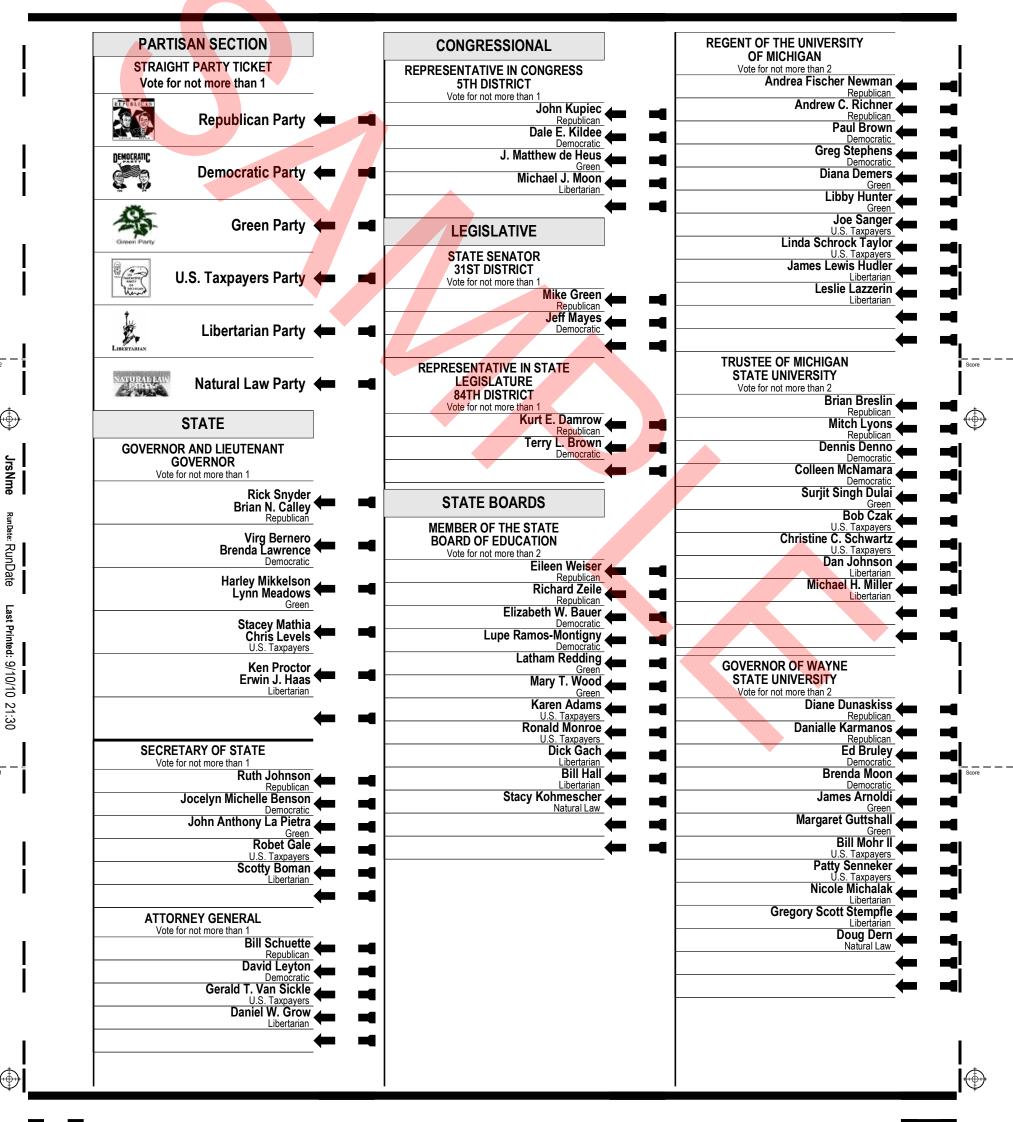
DO NOT vote for more candidates than indicated under each office title.

WRITE-IN CANDIDATES: To vote for a candidate whose name is not printed on the ballot, write or place the name of that candidate in the blank space provided and complete the arrow. This must be done even if you cast a straight party vote. Do not cast a write-in vote for a candidate whose name is already printed on the ballot for that office.

CHECK BOTH SIDES OF BALLOT: This ballot has two sides. Be certain to check the reverse side of the ballot.

WHEN YOU HAVE COMPLETED VOTING: Place the ballot in the secrecy sleeve so that votes cannot be seen and the numbered stub is visible. Return the ballot to the election official stationed at the tabulator. (If voting by absentee ballot, follow the instructions provided by the clerk for returning the ballot.)

NOTE: If you make a mistake, return your ballot to the election official and obtain a new ballot. Do not attempt to erase or correct any marks made in error.



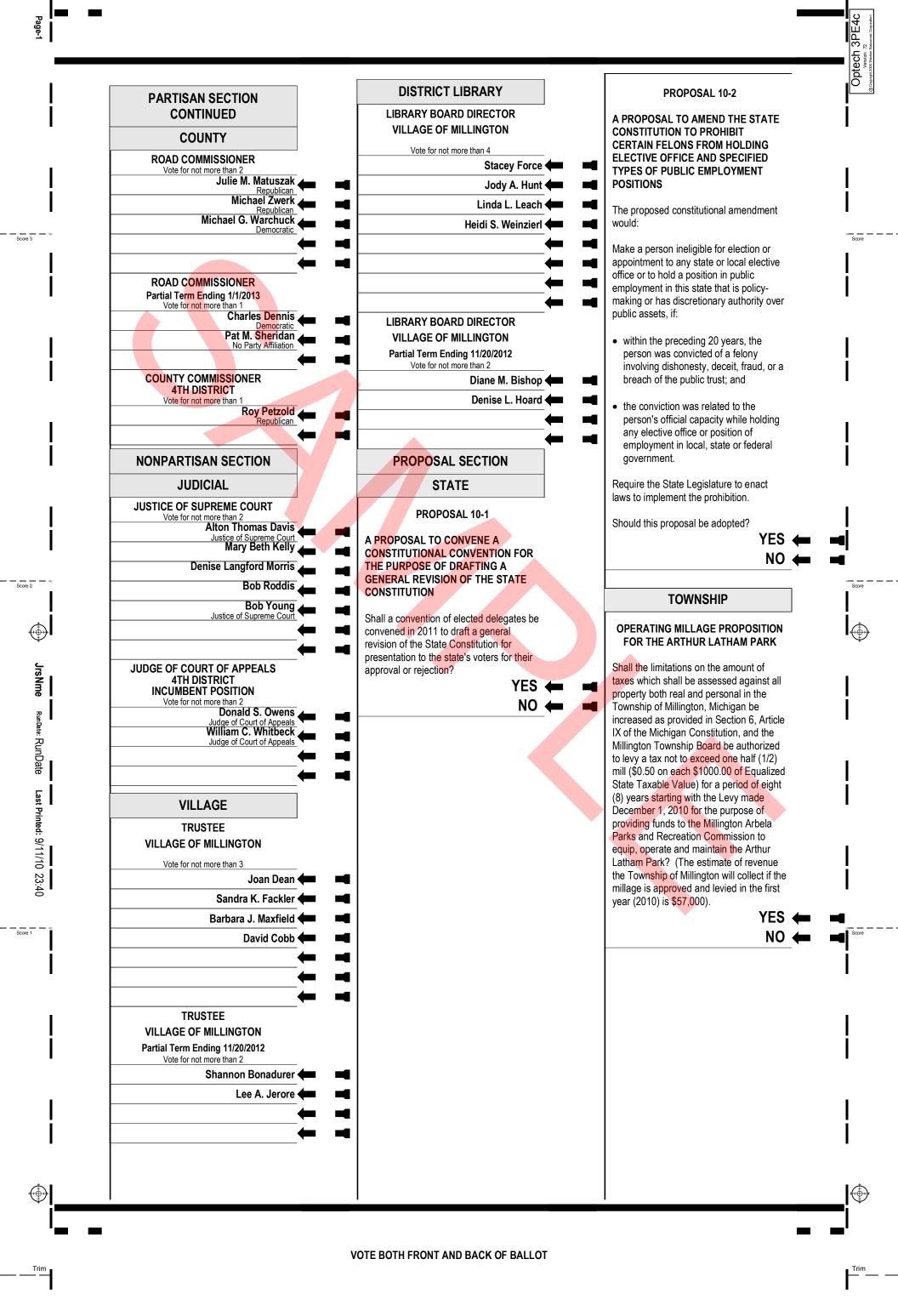


Trin

VOTE BOTH FRONT AND BACK OF BALLOT

Run Date:

Trim



Trin

C

# **OFFICIAL BALLOT** General Election Tuesday, November 2, 2010 Tuscola County, Michigan Millington Township, Precinct 2B

TO VOTE: Complete the arrow opposite each choice as shown: -----

Trim

PER

Page-

IMPORTANT: To mark your ballot, use only a black or blue ink pen. DO NOT USE ANY OTHER INK COLOR!

- PARTISAN SECTION: To vote the partisan section of the ballot, you may cast a "straight ticket," a "split ticket" or a "mixed ticket."
- Straight Ticket: Vote the party of your choice. Nothing further need be done in the partisan section.
- Split Ticket: You may vote a straight ticket AND vote for individual candidates of your choice.
  - Mixed Ticket: Vote for the individual candidates of your choice in each office.

NONPARTISAN and PROPOSAL SECTIONS of the ballot (if any) must be voted separately.


DO NOT vote for more candidates than indicated under each office title.

WRITE-IN CANDIDATES: To vote for a candidate whose name is not printed on the ballot, write or place the name of that candidate in the blank space provided and complete the arrow. This must be done even if you cast a straight party vote. Do not cast a write-in vote for a candidate whose name is already printed on the ballot for that office.

CHECK BOTH SIDES OF BALLOT: This ballot has two sides. Be certain to check the reverse side of the ballot.

WHEN YOU HAVE COMPLETED VOTING: Place the ballot in the secrecy sleeve so that votes cannot be seen and the numbered stub is visible. Return the ballot to the election official stationed at the tabulator. (If voting by absentee ballot, follow the instructions provided by the clerk for returning the ballot.)

NOTE: If you make a mistake, return your ballot to the election official and obtain a new ballot. Do not attempt to erase or correct any marks made in error.



VOTE BOTH FRONT AND BACK OF BALLOT

Run Date:

Last Printed: 9/10/\*

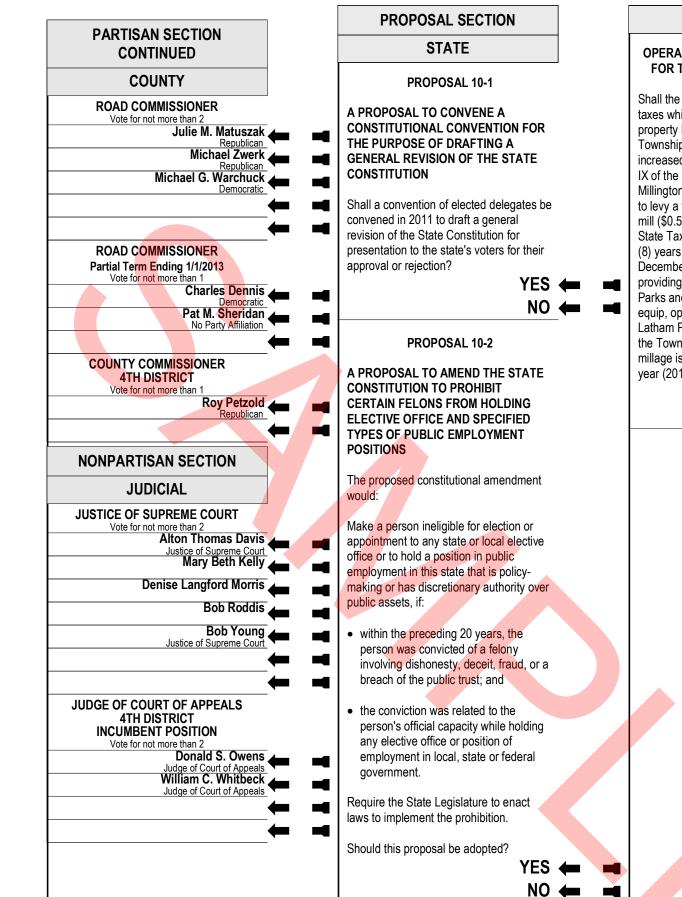
Trim

Score 3

Score 2

JrsNme

RunDate: RunDate



### TOWNSHIP

Trir


Optech

### OPERATING MILLAGE PROPOSITION FOR THE ARTHUR LATHAM PARK

Shall the limitations on the amount of taxes which shall be assessed against all property both real and personal in the Township of Millington, Michigan be increased as provided in Section 6, Article IX of the Michigan Constitution, and the Millington Township Board be authorized to levy a tax not to exceed one half (1/2) mill (\$0.50 on each \$1000.00 of Equalized State Taxable Value) for a period of eight (8) years starting with the Levy made December 1, 2010 for the purpose of providing funds to the Millington Arbela Parks and Recreation Commission to equip, operate and maintain the Arthur Latham Park? (The estimate of revenue the Township of Millington will collect if the millage is approved and levied in the first year (2010) is \$57,000).

YES

NO



Trin

# **OFFICIAL BALLOT General Election** Tuesday, November 2, 2010 Tuscola County, Michigan Millington Township AVCB 3A

TO VOTE: Complete the arrow opposite each choice as shown: -----

Trim

PER

Page-

IMPORTANT: To mark your ballot, use only a black or blue ink pen. DO NOT USE ANY OTHER INK COLOR!

PARTISAN SECTION: To vote the partisan section of the ballot, you may cast a "straight ticket," a "split ticket" or a "mixed ticket."

Straight Ticket: Vote the party of your choice. Nothing further need be done in the partisan section.

Split Ticket: You may vote a straight ticket AND vote for individual candidates of your choice.

Mixed Ticket: Vote for the individual candidates of your choice in each office.

NONPARTISAN and PROPOSAL SECTIONS of the ballot (if any) must be voted separately.

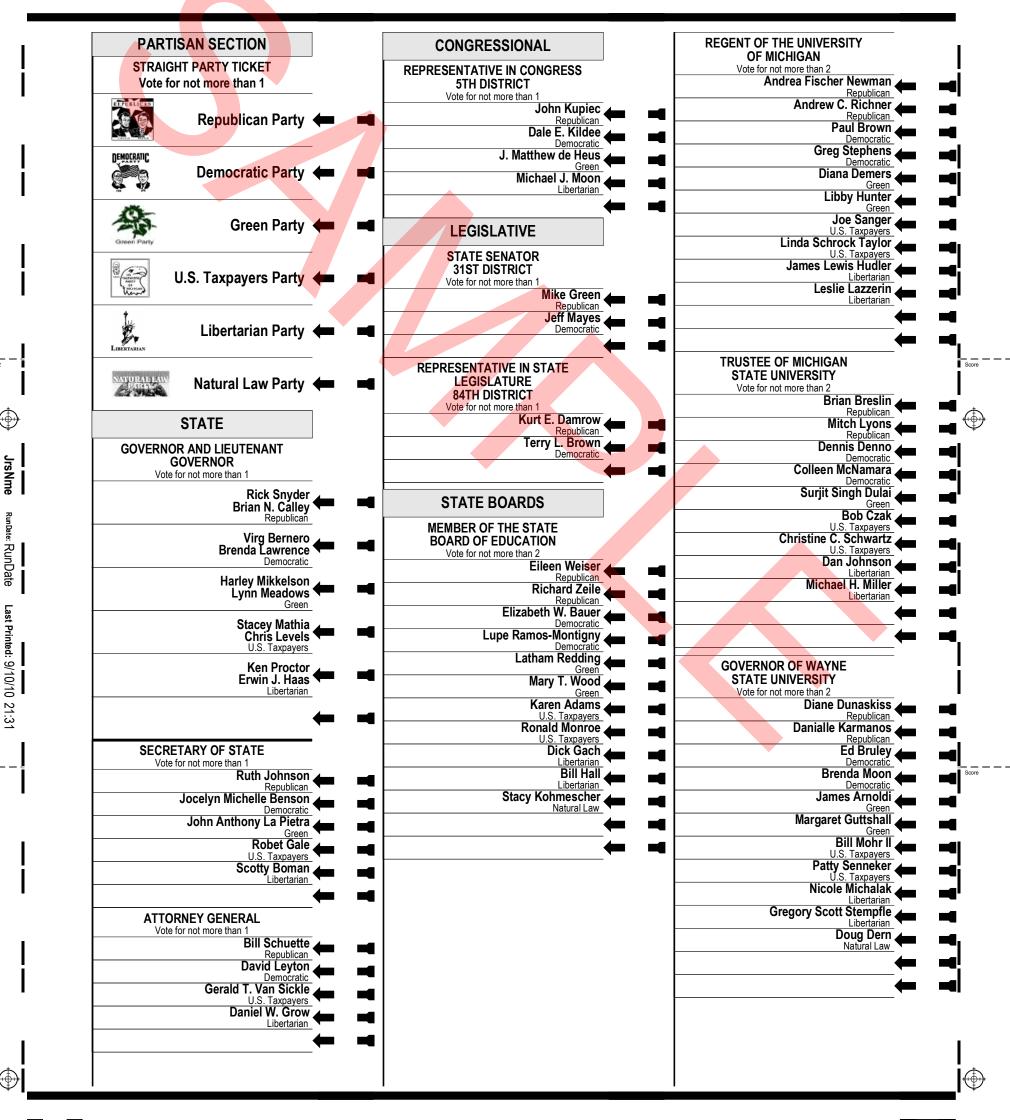
DO NOT vote for more candidates than indicated under each office title.

WRITE-IN CANDIDATES: To vote for a candidate whose name is not printed on the ballot, write or place the name of that candidate in the blank space provided and complete the arrow. This must be done even if you cast a straight party vote. Do not cast a write-in vote for a candidate whose name is already printed on the ballot for that office.

CHECK BOTH SIDES OF BALLOT: This ballot has two sides. Be certain to check the reverse side of the ballot.

WHEN YOU HAVE COMPLETED VOTING: Place the ballot in the secrecy sleeve so that votes cannot be seen and the numbered stub is visible. Return the ballot to the election official stationed at the tabulator. (If voting by absentee ballot, follow the instructions provided by the clerk for returning the ballot.)

NOTE: If you make a mistake, return your ballot to the election official and obtain a new ballot. Do not attempt to erase or correct any marks made in error.

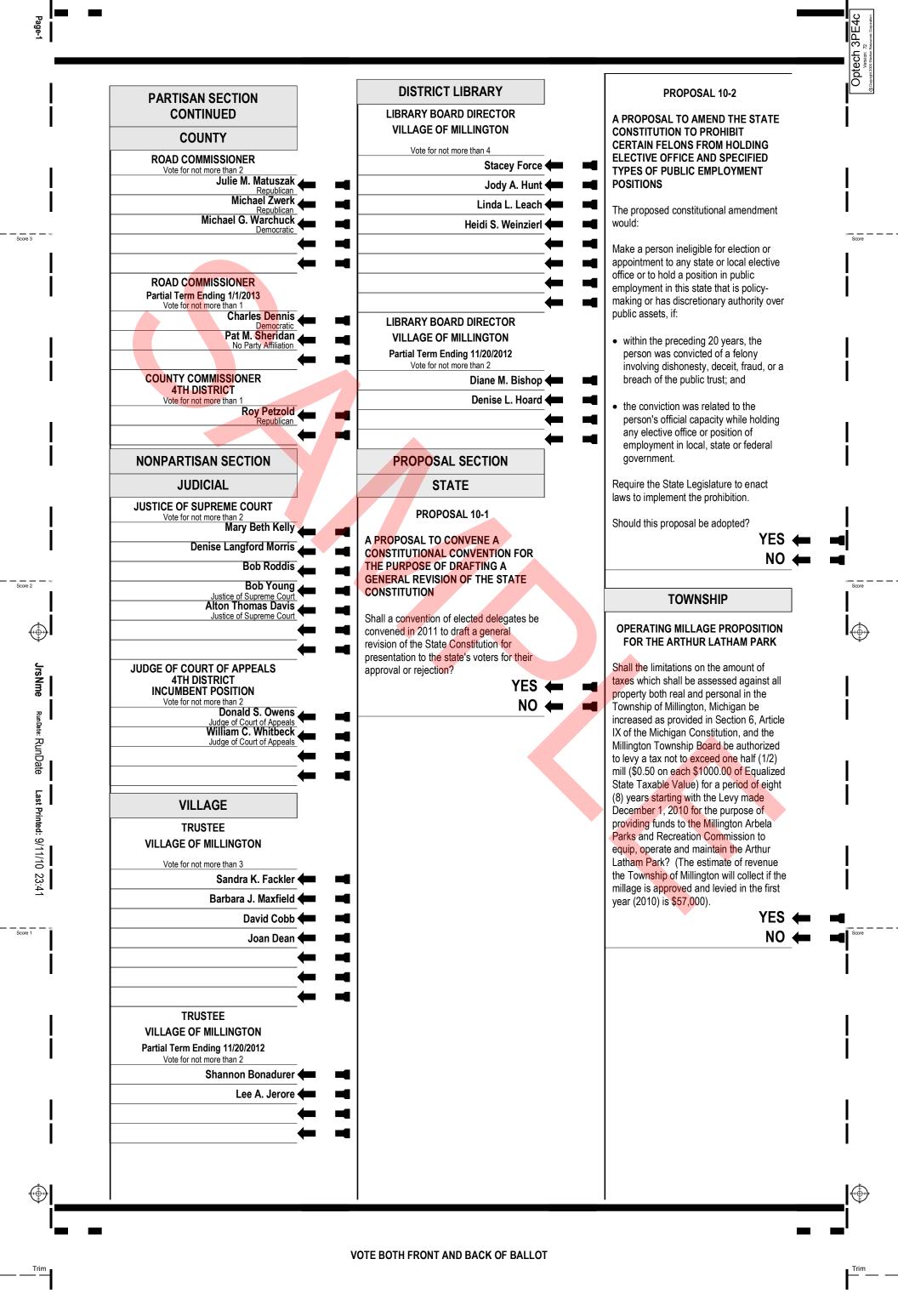


VOTE BOTH FRONT AND BACK OF BALLOT

RunDate:

Last Printed: 9/10/\*

Trim



Trin

# **OFFICIAL BALLOT General Election** Tuesday, November 2, 2010 Tuscola County, Michigan Millington Township AVCB 3B

TO VOTE: Complete the arrow opposite each choice as shown: -----

Trim

PER

Page-

IMPORTANT: To mark your ballot, use only a black or blue ink pen. DO NOT USE ANY OTHER INK COLOR!

PARTISAN SECTION: To vote the partisan section of the ballot, you may cast a "straight ticket," a "split ticket" or a "mixed ticket."

Straight Ticket: Vote the party of your choice. Nothing further need be done in the partisan section.

Split Ticket: You may vote a straight ticket AND vote for individual candidates of your choice.

Mixed Ticket: Vote for the individual candidates of your choice in each office.

NONPARTISAN and PROPOSAL SECTIONS of the ballot (if any) must be voted separately.

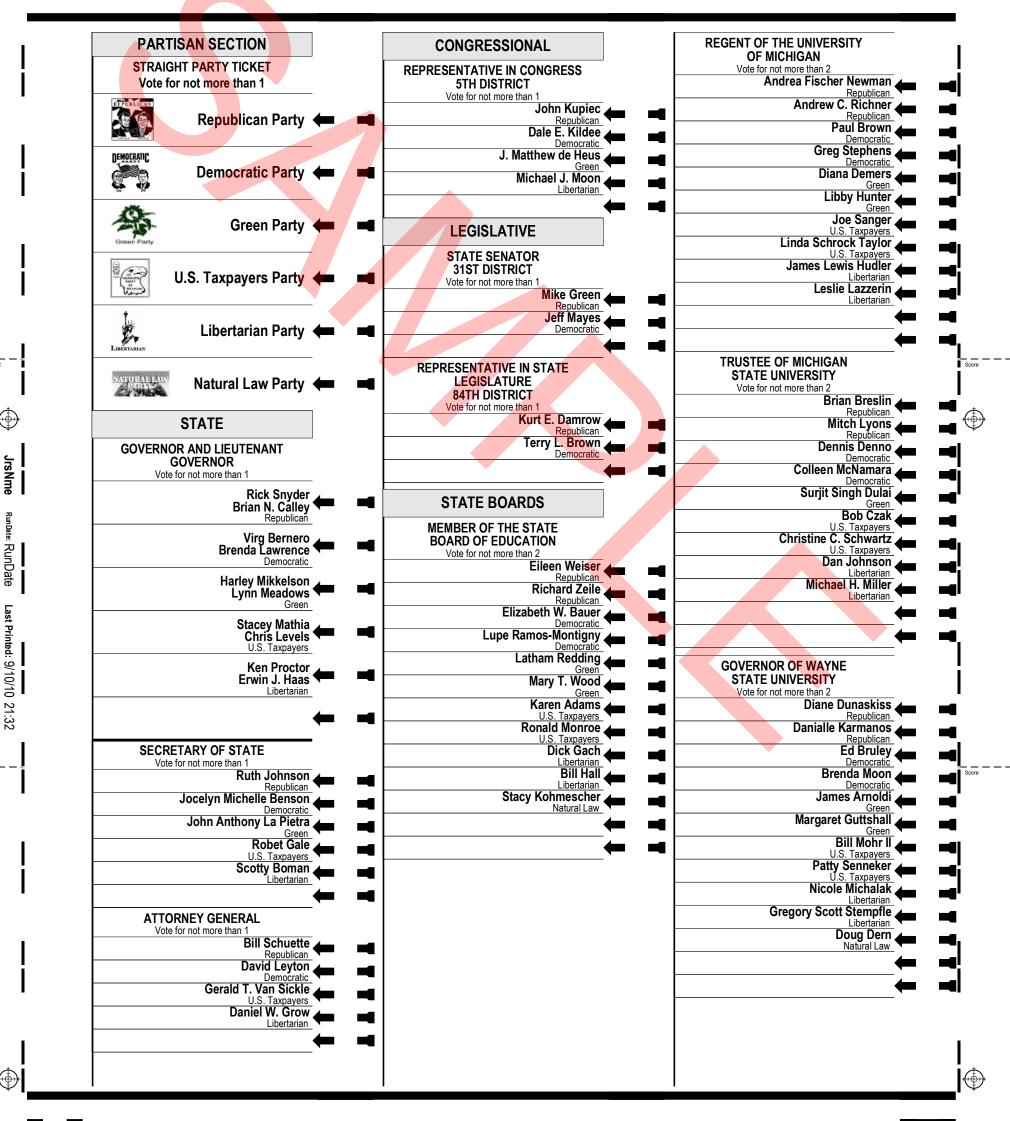
DO NOT vote for more candidates than indicated under each office title.

WRITE-IN CANDIDATES: To vote for a candidate whose name is not printed on the ballot, write or place the name of that candidate in the blank space provided and complete the arrow. This must be done even if you cast a straight party vote. Do not cast a write-in vote for a candidate whose name is already printed on the ballot for that office.

CHECK BOTH SIDES OF BALLOT: This ballot has two sides. Be certain to check the reverse side of the ballot.

WHEN YOU HAVE COMPLETED VOTING: Place the ballot in the secrecy sleeve so that votes cannot be seen and the numbered stub is visible. Return the ballot to the election official stationed at the tabulator. (If voting by absentee ballot, follow the instructions provided by the clerk for returning the ballot.)

NOTE: If you make a mistake, return your ballot to the election official and obtain a new ballot. Do not attempt to erase or correct any marks made in error.



VOTE BOTH FRONT AND BACK OF BALLOT

RunDate:

Last Printed: 9/10/\*

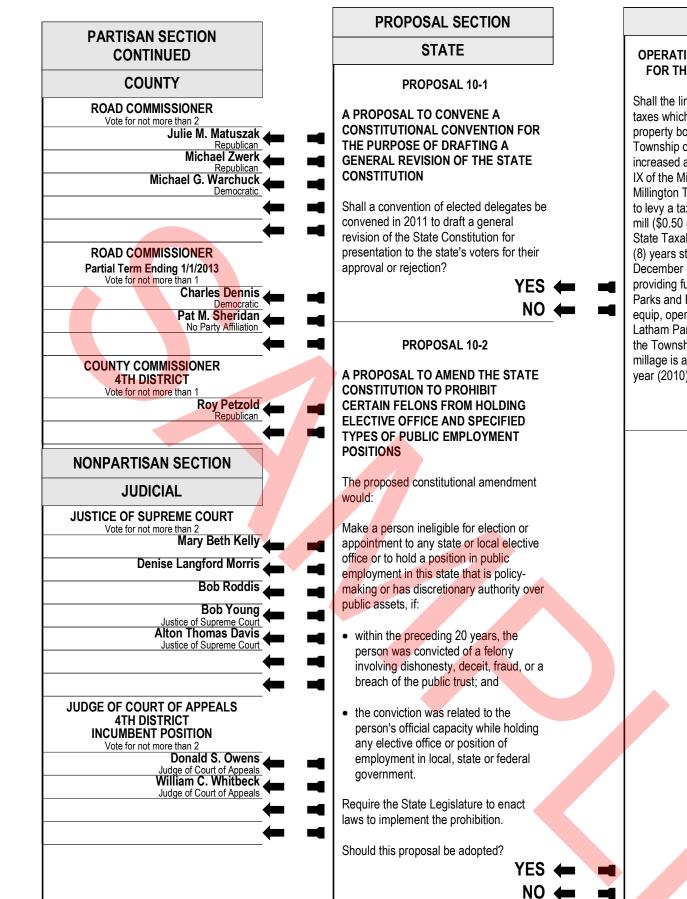
Trim

Score 3

Score 2

JrsNme

RunDate: RunDate



# TOWNSHIP

Trir


Optech

### OPERATING MILLAGE PROPOSITION FOR THE ARTHUR LATHAM PARK

Shall the limitations on the amount of taxes which shall be assessed against all property both real and personal in the Township of Millington, Michigan be increased as provided in Section 6, Article IX of the Michigan Constitution, and the Millington Township Board be authorized to levy a tax not to exceed one half (1/2) mill (\$0.50 on each \$1000.00 of Equalized State Taxable Value) for a period of eight (8) years starting with the Levy made December 1, 2010 for the purpose of providing funds to the Millington Arbela Parks and Recreation Commission to equip, operate and maintain the Arthur Latham Park? (The estimate of revenue the Township of Millington will collect if the millage is approved and levied in the first year (2010) is \$57,000).

YES

NO



Trin

# **OFFICIAL BALLOT** General Election Tuesday, November 2, 2010 Tuscola County, Michigan Novesta Township, Precinct 1

TO VOTE: Complete the arrow opposite each choice as shown: -----

Trim

PER

Page-

IMPORTANT: To mark your ballot, use only a black or blue ink pen. DO NOT USE ANY OTHER INK COLOR!

- PARTISAN SECTION: To vote the partisan section of the ballot, you may cast a "straight ticket," a "split ticket" or a "mixed ticket."
  - Straight Ticket: Vote the party of your choice. Nothing further need be done in the partisan section.
- Split Ticket: You may vote a straight ticket AND vote for individual candidates of your choice.

Mixed Ticket: Vote for the individual candidates of your choice in each office.

NONPARTISAN and PROPOSAL SECTIONS of the ballot (if any) must be voted separately.

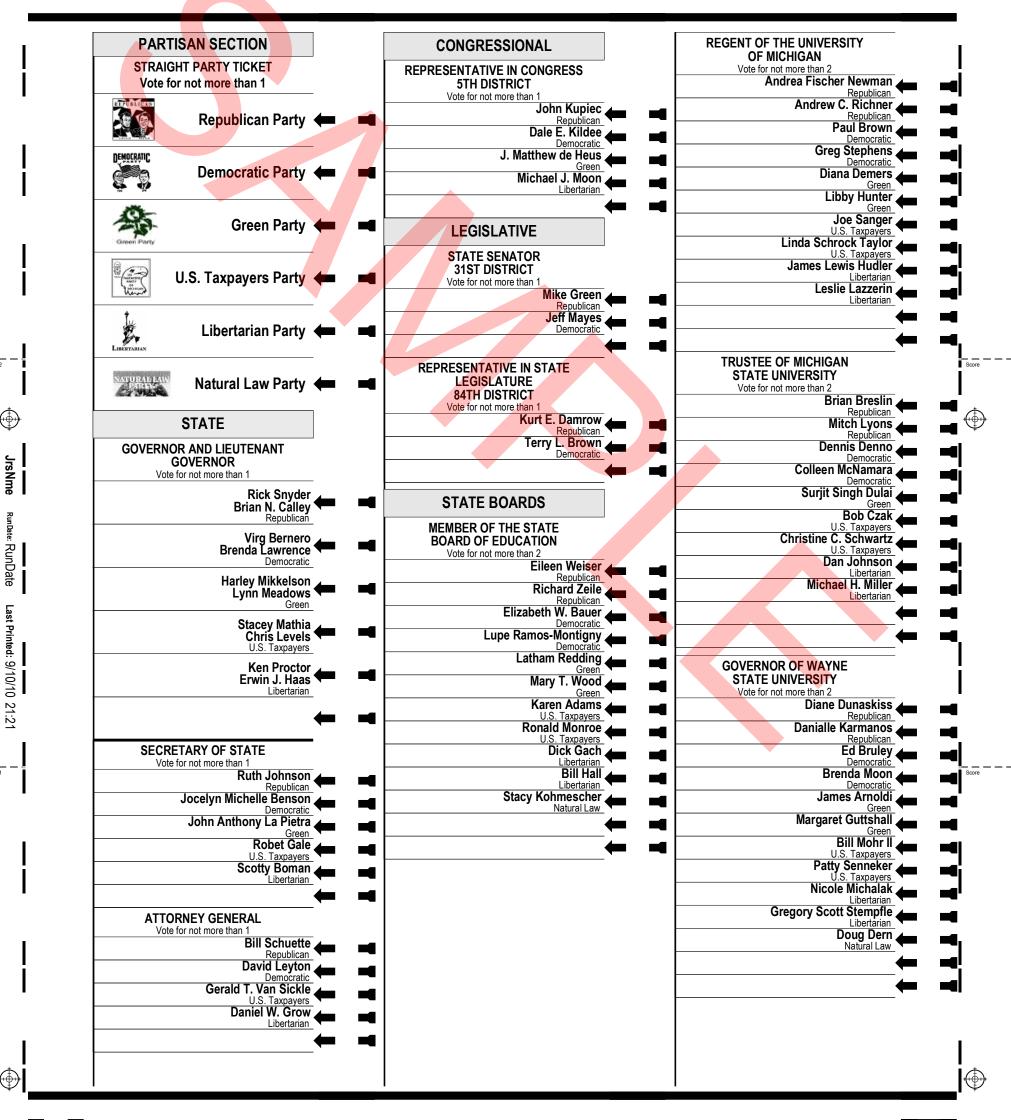
DO NOT vote for more candidates than indicated under each office title.

WRITE-IN CANDIDATES: To vote for a candidate whose name is not printed on the ballot, write or place the name of that candidate in the blank space provided and complete the arrow. This must be done even if you cast a straight party vote. Do not cast a write-in vote for a candidate whose name is already printed on the ballot for that office.

CHECK BOTH SIDES OF BALLOT: This ballot has two sides. Be certain to check the reverse side of the ballot.

WHEN YOU HAVE COMPLETED VOTING: Place the ballot in the secrecy sleeve so that votes cannot be seen and the numbered stub is visible. Return the ballot to the election official stationed at the tabulator. (If voting by absentee ballot, follow the instructions provided by the clerk for returning the ballot.)

NOTE: If you make a mistake, return your ballot to the election official and obtain a new ballot. Do not attempt to erase or correct any marks made in error.



VOTE BOTH FRONT AND BACK OF BALLOT

Run Date:

Trin

Optech

Trim

PER


Score 3


Score 2

JrsNme

RunDate: RunDate

Last Printed: 9/10/\*





# **OFFICIAL BALLOT** General Election Tuesday, November 2, 2010 Tuscola County, Michigan Tuscola Township, Precinct 1B

Trim

PER

Page-

IMPORTANT: To mark your ballot, use only a black or blue ink pen. DO NOT USE ANY OTHER INK COLOR!

- PARTISAN SECTION: To vote the partisan section of the ballot, you may cast a "straight ticket," a "split ticket" or a "mixed ticket."
  - Straight Ticket: Vote the party of your choice. Nothing further need be done in the partisan section.
- Split Ticket: You may vote a straight ticket AND vote for individual candidates of your choice.

Mixed Ticket: Vote for the individual candidates of your choice in each office.

NONPARTISAN and PROPOSAL SECTIONS of the ballot (if any) must be voted separately.

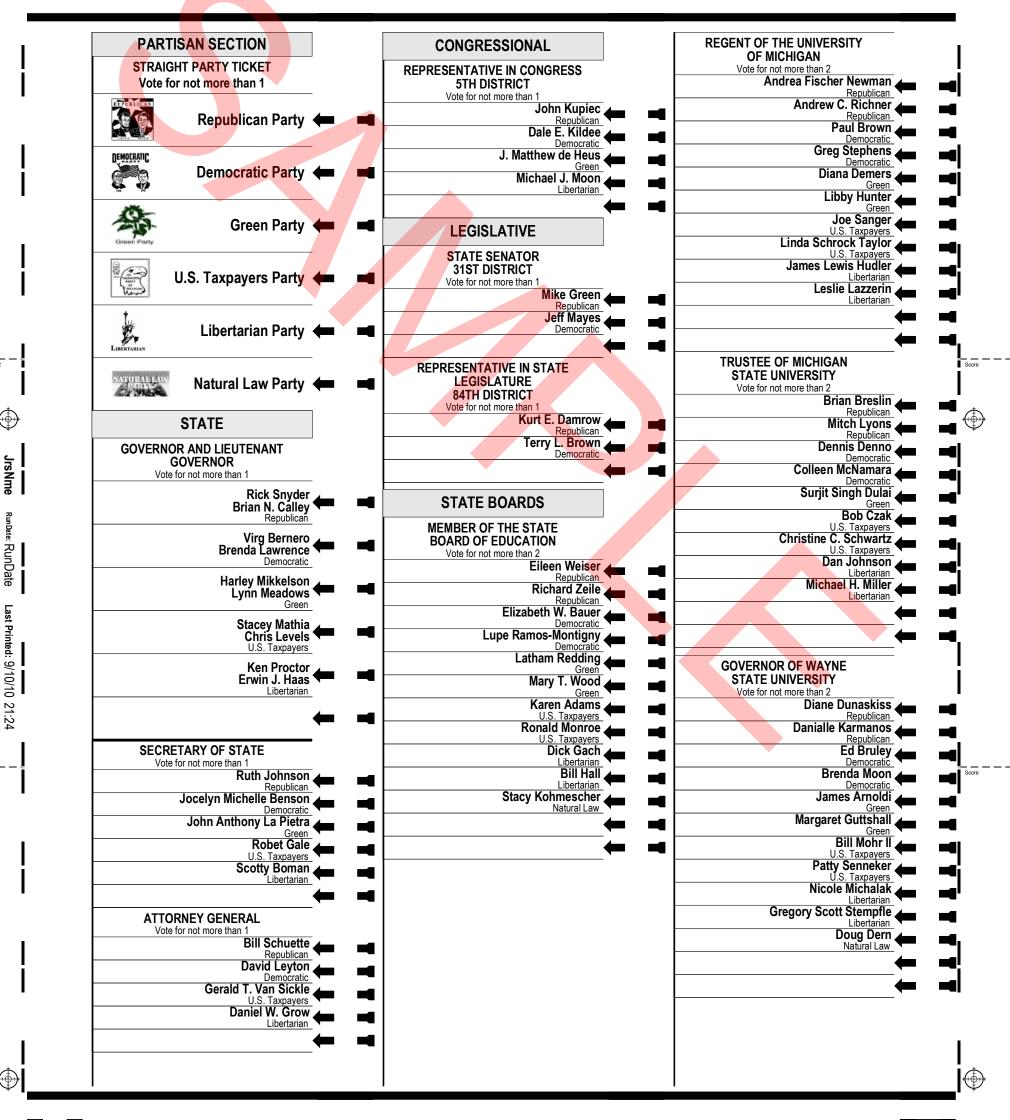
DO NOT vote for more candidates than indicated under each office title.

WRITE-IN CANDIDATES: To vote for a candidate whose name is not printed on the ballot, write or place the name of that candidate in the blank space provided and complete the arrow. This must be done even if you cast a straight party vote. Do not cast a write-in vote for a candidate whose name is already printed on the ballot for that office.

CHECK BOTH SIDES OF BALLOT: This ballot has two sides. Be certain to check the reverse side of the ballot.

WHEN YOU HAVE COMPLETED VOTING: Place the ballot in the secrecy sleeve so that votes cannot be seen and the numbered stub is visible. Return the ballot to the election official stationed at the tabulator. (If voting by absentee ballot, follow the instructions provided by the clerk for returning the ballot.)

NOTE: If you make a mistake, return your ballot to the election official and obtain a new ballot. Do not attempt to erase or correct any marks made in error.





Trin

VOTE BOTH FRONT AND BACK OF BALLOT

Run Date:

» RunDate

Last Printed: 9/10/\*

Trin

Optech

Trim

PER

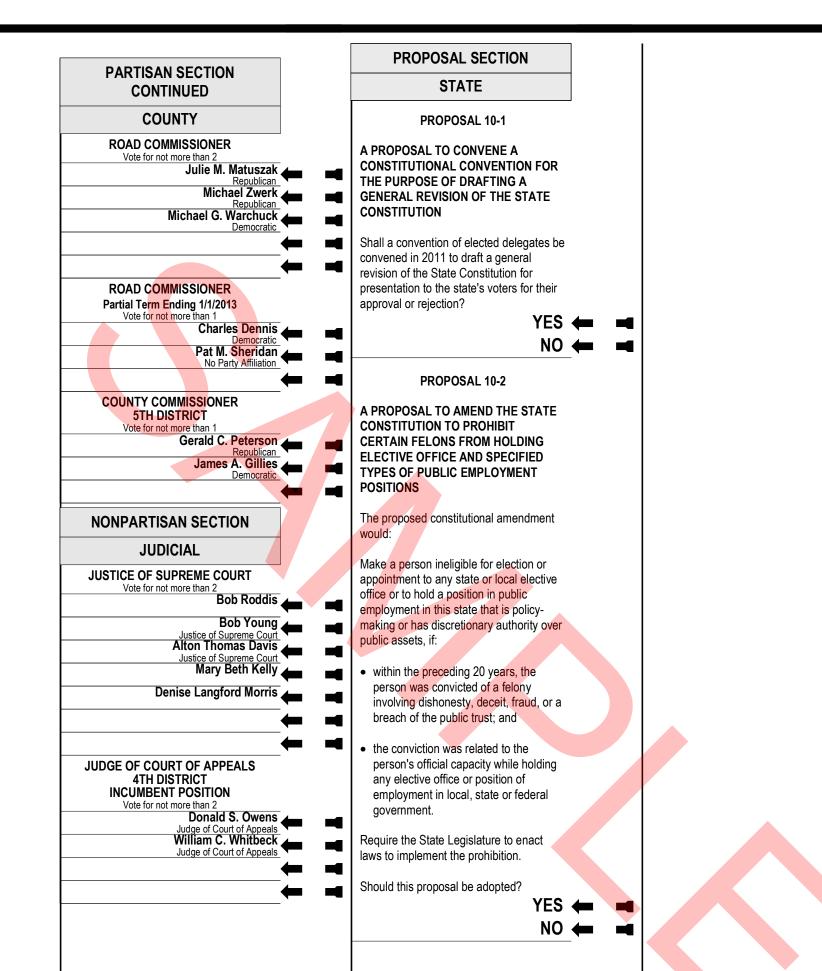
Score 3


Score 2

JrsNme

RunDate: RunDate

Last Printed: 9/10/\*





Trin

# **OFFICIAL BALLOT** General Election Tuesday, November 2, 2010 Tuscola County, Michigan **Tuscola Township, Precinct 1A**

Trim

PER

Page-

IMPORTANT: To mark your ballot, use only a black or blue ink pen. DO NOT USE ANY OTHER INK COLOR!

- PARTISAN SECTION: To vote the partisan section of the ballot, you may cast a "straight ticket," a "split ticket" or a "mixed ticket."
  - Straight Ticket: Vote the party of your choice. Nothing further need be done in the partisan section.
- Split Ticket: You may vote a straight ticket AND vote for individual candidates of your choice.

Mixed Ticket: Vote for the individual candidates of your choice in each office.

NONPARTISAN and PROPOSAL SECTIONS of the ballot (if any) must be voted separately.


DO NOT vote for more candidates than indicated under each office title.

WRITE-IN CANDIDATES: To vote for a candidate whose name is not printed on the ballot, write or place the name of that candidate in the blank space provided and complete the arrow. This must be done even if you cast a straight party vote. Do not cast a write-in vote for a candidate whose name is already printed on the ballot for that office.

CHECK BOTH SIDES OF BALLOT: This ballot has two sides. Be certain to check the reverse side of the ballot.

WHEN YOU HAVE COMPLETED VOTING: Place the ballot in the secrecy sleeve so that votes cannot be seen and the numbered stub is visible. Return the ballot to the election official stationed at the tabulator. (If voting by absentee ballot, follow the instructions provided by the clerk for returning the ballot.)

NOTE: If you make a mistake, return your ballot to the election official and obtain a new ballot. Do not attempt to erase or correct any marks made in error.



VOTE BOTH FRONT AND BACK OF BALLOT

Run Date:

Last Printed: 9/10/\*

Trin

Optech

Trim

PER

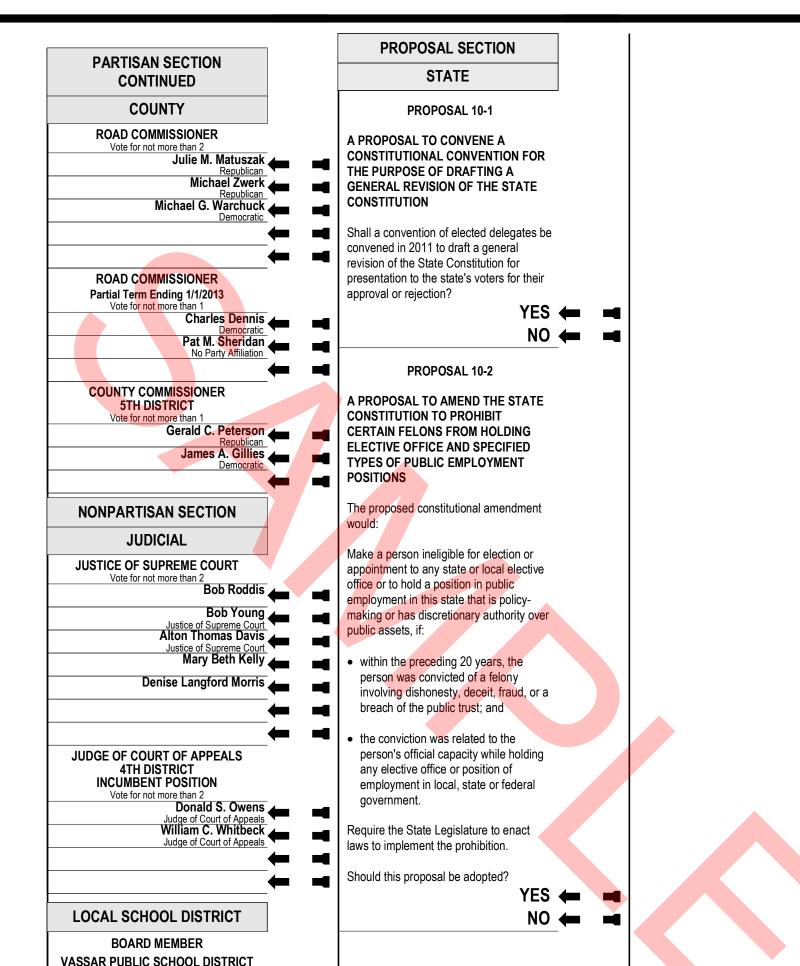
Score 3


Score 2

JrsNme

RunDate: RunDate

Last Printed: 9/10/1





Trin

## **OFFICIAL BALLOT** General Election Tuesday, November 2, 2010 Tuscola County, Michigan Vassar Township, Precinct 1A

TO VOTE: Complete the arrow opposite each choice as shown:

Trim

PER

Page-

IMPORTANT: To mark your ballot, use only a black or blue ink pen. DO NOT USE ANY OTHER INK COLOR!

- PARTISAN SECTION: To vote the partisan section of the ballot, you may cast a "straight ticket," a "split ticket" or a "mixed ticket."
  - Straight Ticket: Vote the party of your choice. Nothing further need be done in the partisan section.
- Split Ticket: You may vote a straight ticket AND vote for individual candidates of your choice.

Mixed Ticket: Vote for the individual candidates of your choice in each office.

NONPARTISAN and PROPOSAL SECTIONS of the ballot (if any) must be voted separately.

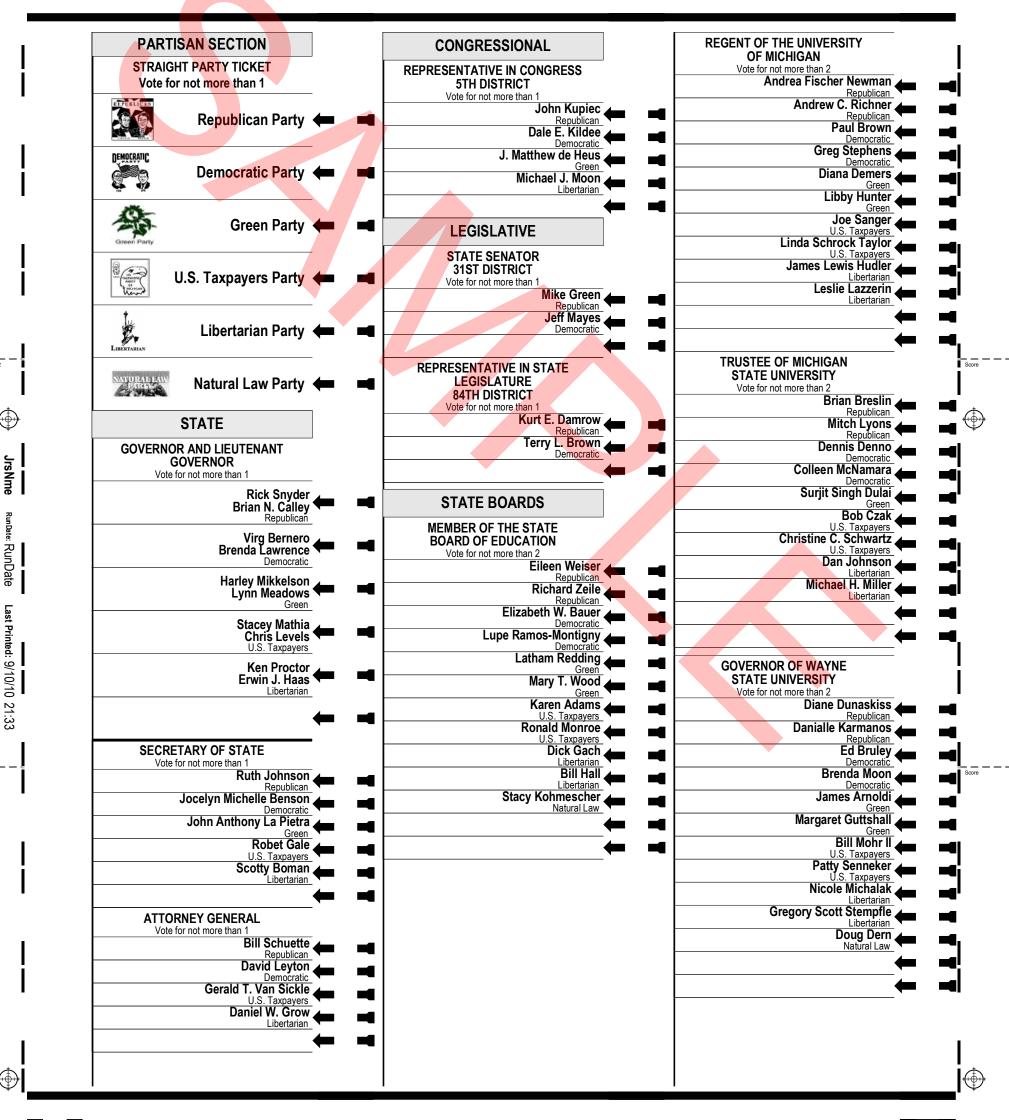
DO NOT vote for more candidates than indicated under each office title.

WRITE-IN CANDIDATES: To vote for a candidate whose name is not printed on the ballot, write or place the name of that candidate in the blank space provided and complete the arrow. This must be done even if you cast a straight party vote. Do not cast a write-in vote for a candidate whose name is already printed on the ballot for that office.

CHECK BOTH SIDES OF BALLOT: This ballot has two sides. Be certain to check the reverse side of the ballot.

WHEN YOU HAVE COMPLETED VOTING: Place the ballot in the secrecy sleeve so that votes cannot be seen and the numbered stub is visible. Return the ballot to the election official stationed at the tabulator. (If voting by absentee ballot, follow the instructions provided by the clerk for returning the ballot.)

NOTE: If you make a mistake, return your ballot to the election official and obtain a new ballot. Do not attempt to erase or correct any marks made in error.



VOTE BOTH FRONT AND BACK OF BALLOT

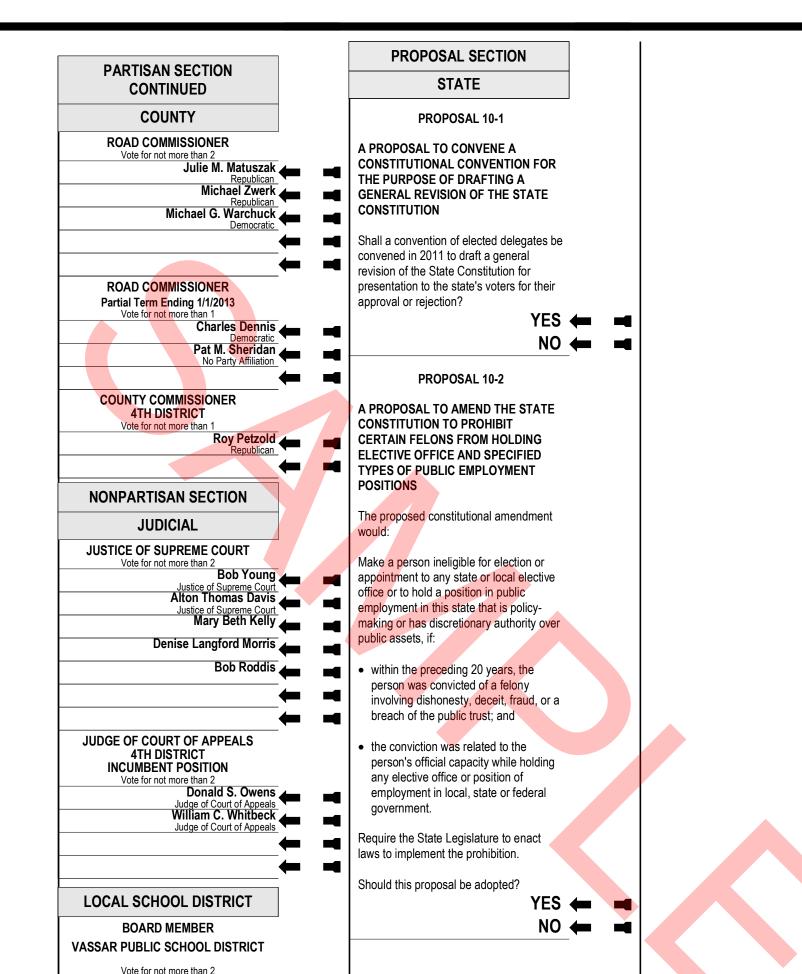
Run Date:

» RunDate

Last Printed: 9/10/\*

Trin

Optech



Score 3


Score 2

JrsNme

RunDate: RunDate

Last Printed: 9/10/1

Trim



## **OFFICIAL BALLOT** General Election Tuesday, November 2, 2010 Tuscola County, Michigan Vassar Township, Precinct 1B

TO VOTE: Complete the arrow opposite each choice as shown:

Trim

PER

Page-

IMPORTANT: To mark your ballot, use only a black or blue ink pen. DO NOT USE ANY OTHER INK COLOR!

- PARTISAN SECTION: To vote the partisan section of the ballot, you may cast a "straight ticket," a "split ticket" or a "mixed ticket."
- Straight Ticket: Vote the party of your choice. Nothing further need be done in the partisan section.
- Split Ticket: You may vote a straight ticket AND vote for individual candidates of your choice.

Mixed Ticket: Vote for the individual candidates of your choice in each office.

NONPARTISAN and PROPOSAL SECTIONS of the ballot (if any) must be voted separately.

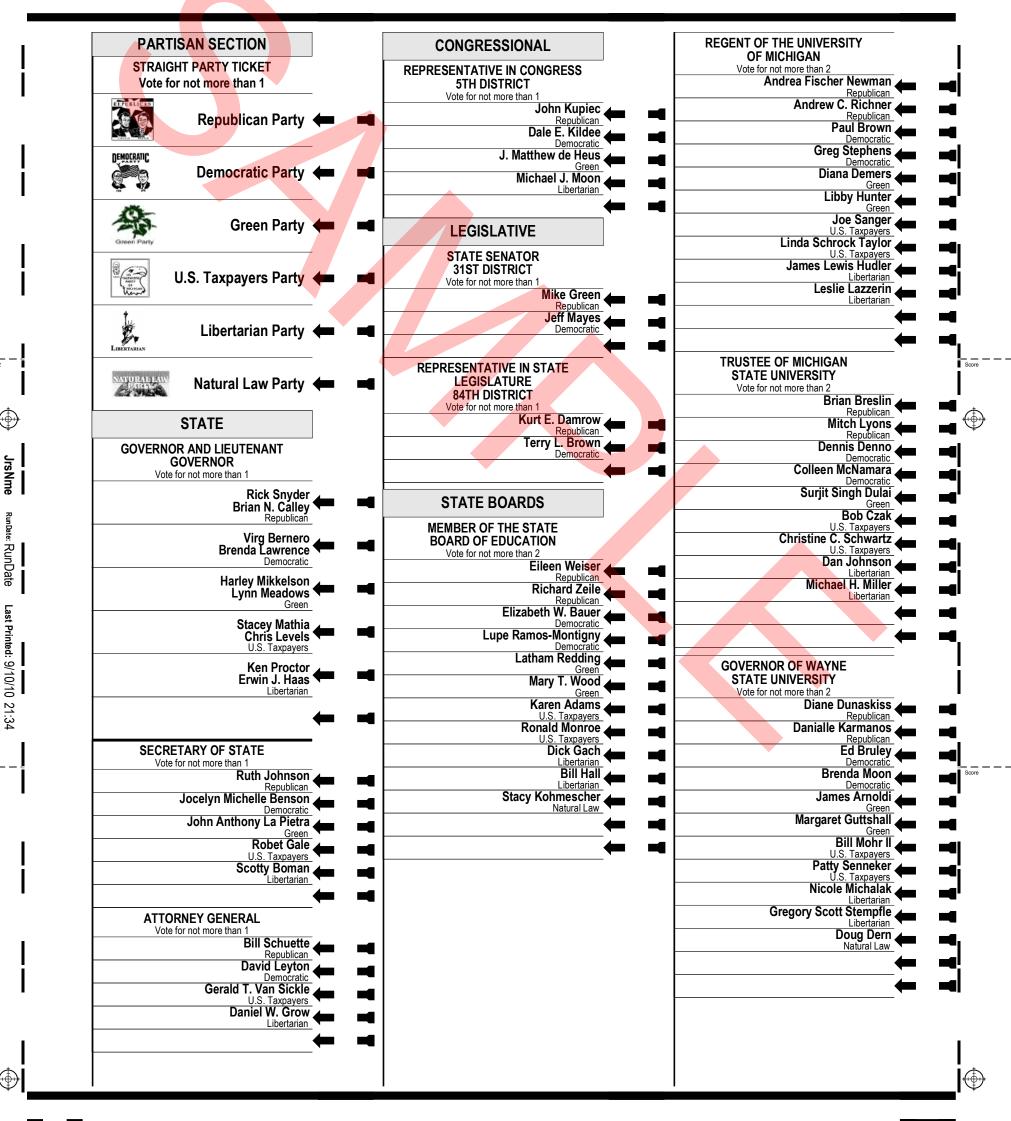
DO NOT vote for more candidates than indicated under each office title.

WRITE-IN CANDIDATES: To vote for a candidate whose name is not printed on the ballot, write or place the name of that candidate in the blank space provided and complete the arrow. This must be done even if you cast a straight party vote. Do not cast a write-in vote for a candidate whose name is already printed on the ballot for that office.

CHECK BOTH SIDES OF BALLOT: This ballot has two sides. Be certain to check the reverse side of the ballot.

WHEN YOU HAVE COMPLETED VOTING: Place the ballot in the secrecy sleeve so that votes cannot be seen and the numbered stub is visible. Return the ballot to the election official stationed at the tabulator. (If voting by absentee ballot, follow the instructions provided by the clerk for returning the ballot.)

NOTE: If you make a mistake, return your ballot to the election official and obtain a new ballot. Do not attempt to erase or correct any marks made in error.





Trin

VOTE BOTH FRONT AND BACK OF BALLOT

Run Date:

» RunDate

Last Printed: 9/10/\*

Trim

PER

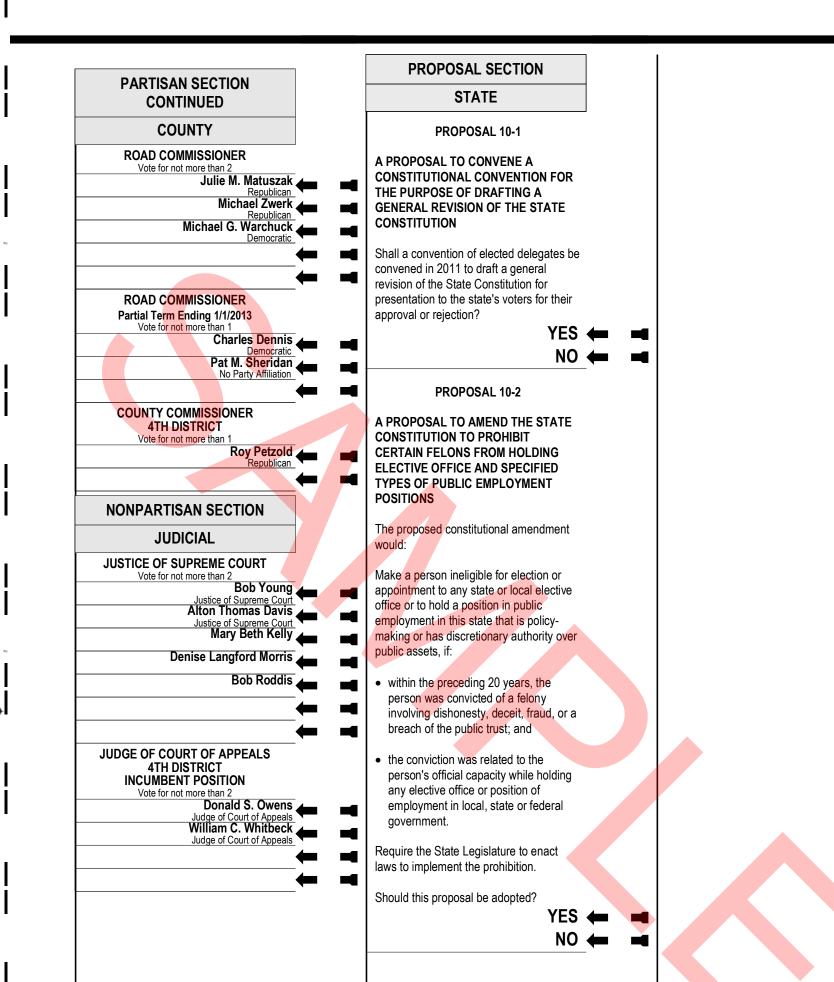
Score 3

Score 2


JrsNme

RunDate: RunDate

Last Printed: 9/10/\*



Trin



Trin

## **OFFICIAL BALLOT** General Election Tuesday, November 2, 2010 Tuscola County, Michigan Vassar Township, Precinct 2A

TO VOTE: Complete the arrow opposite each choice as shown:

Trim

PER

Page-

IMPORTANT: To mark your ballot, use only a black or blue ink pen. DO NOT USE ANY OTHER INK COLOR!

- PARTISAN SECTION: To vote the partisan section of the ballot, you may cast a "straight ticket," a "split ticket" or a "mixed ticket."
  - Straight Ticket: Vote the party of your choice. Nothing further need be done in the partisan section.
- Split Ticket: You may vote a straight ticket AND vote for individual candidates of your choice.

Mixed Ticket: Vote for the individual candidates of your choice in each office.

NONPARTISAN and PROPOSAL SECTIONS of the ballot (if any) must be voted separately.

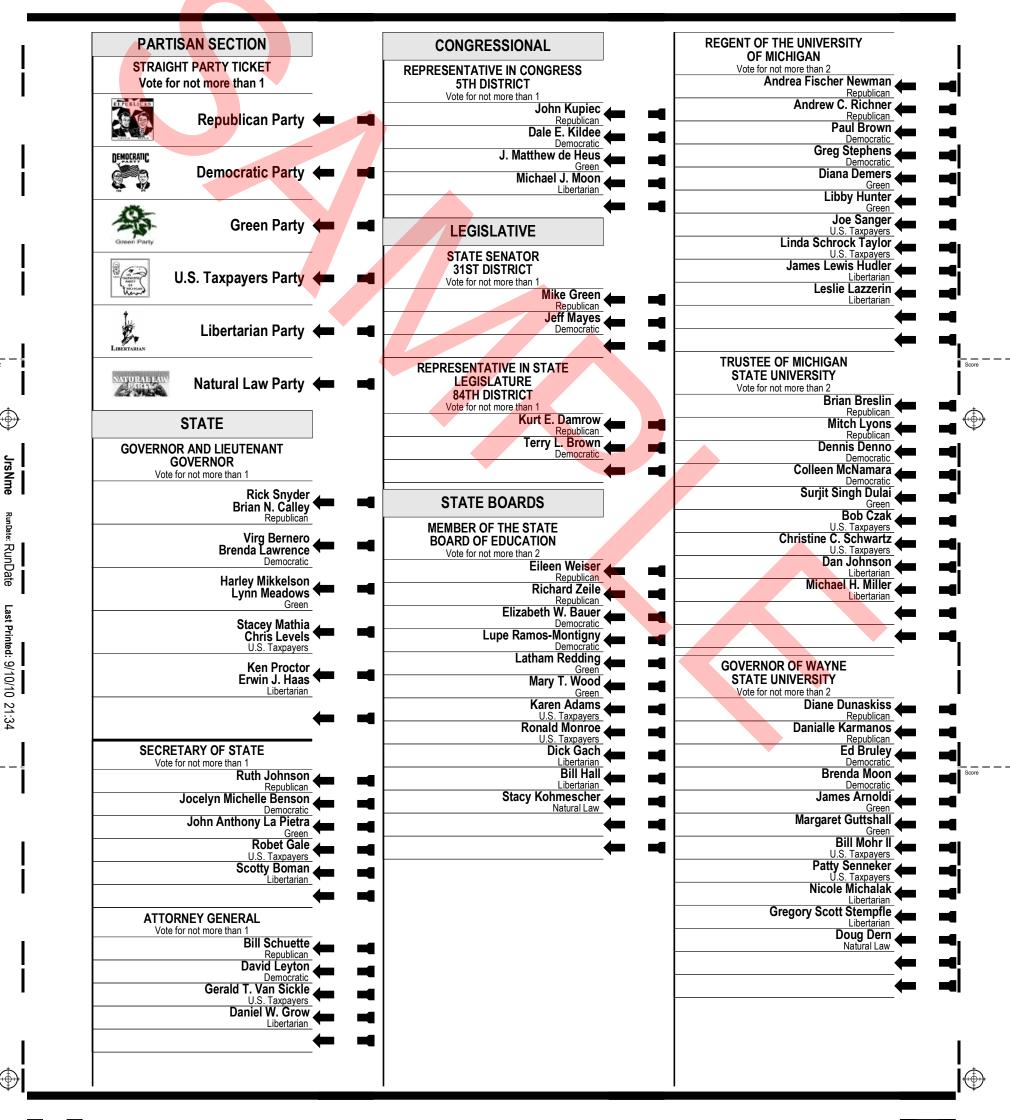
DO NOT vote for more candidates than indicated under each office title.

WRITE-IN CANDIDATES: To vote for a candidate whose name is not printed on the ballot, write or place the name of that candidate in the blank space provided and complete the arrow. This must be done even if you cast a straight party vote. Do not cast a write-in vote for a candidate whose name is already printed on the ballot for that office.

CHECK BOTH SIDES OF BALLOT: This ballot has two sides. Be certain to check the reverse side of the ballot.

WHEN YOU HAVE COMPLETED VOTING: Place the ballot in the secrecy sleeve so that votes cannot be seen and the numbered stub is visible. Return the ballot to the election official stationed at the tabulator. (If voting by absentee ballot, follow the instructions provided by the clerk for returning the ballot.)

NOTE: If you make a mistake, return your ballot to the election official and obtain a new ballot. Do not attempt to erase or correct any marks made in error.



VOTE BOTH FRONT AND BACK OF BALLOT

Run Date:

» RunDate

Last Printed: 9/10/\*

Trin

Optech

Trim

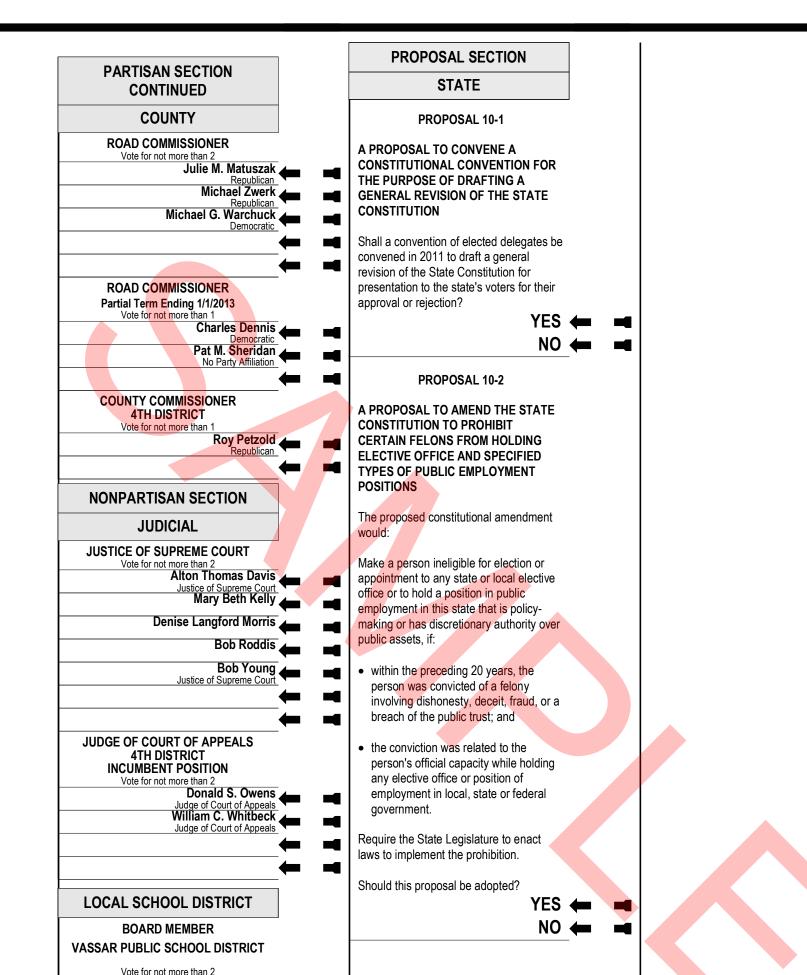
Score 3


Score 2

JrsNme

RunDate: RunDate

Last Printed: 9/10/1





Trin

## **OFFICIAL BALLOT** General Election Tuesday, November 2, 2010 Tuscola County, Michigan Vassar Township, Precinct 2B

TO VOTE: Complete the arrow opposite each choice as shown:

Trim

PER

Page-

IMPORTANT: To mark your ballot, use only a black or blue ink pen. DO NOT USE ANY OTHER INK COLOR!

- PARTISAN SECTION: To vote the partisan section of the ballot, you may cast a "straight ticket," a "split ticket" or a "mixed ticket."
- Straight Ticket: Vote the party of your choice. Nothing further need be done in the partisan section.
- Split Ticket: You may vote a straight ticket AND vote for individual candidates of your choice.

Mixed Ticket: Vote for the individual candidates of your choice in each office.

NONPARTISAN and PROPOSAL SECTIONS of the ballot (if any) must be voted separately.

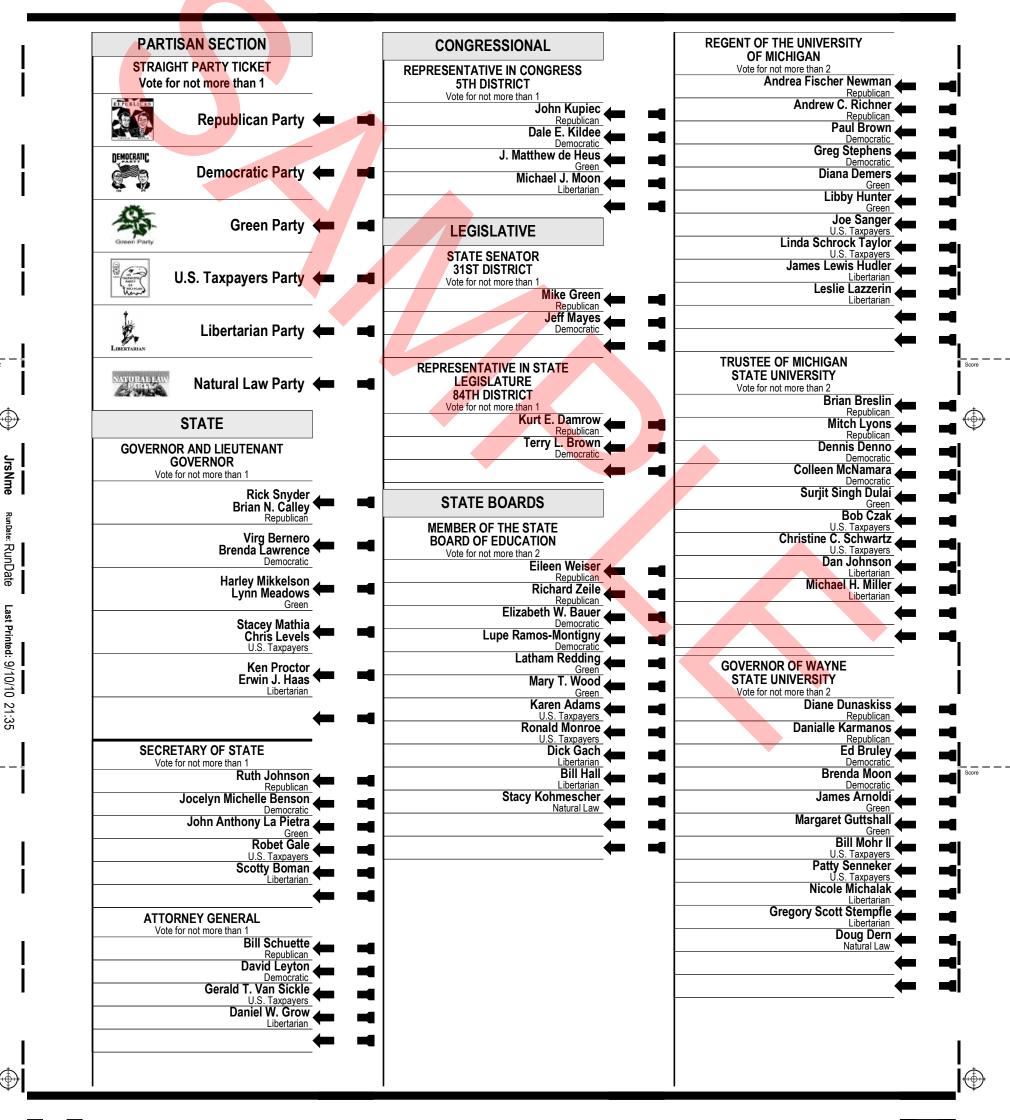
DO NOT vote for more candidates than indicated under each office title.

WRITE-IN CANDIDATES: To vote for a candidate whose name is not printed on the ballot, write or place the name of that candidate in the blank space provided and complete the arrow. This must be done even if you cast a straight party vote. Do not cast a write-in vote for a candidate whose name is already printed on the ballot for that office.

CHECK BOTH SIDES OF BALLOT: This ballot has two sides. Be certain to check the reverse side of the ballot.

WHEN YOU HAVE COMPLETED VOTING: Place the ballot in the secrecy sleeve so that votes cannot be seen and the numbered stub is visible. Return the ballot to the election official stationed at the tabulator. (If voting by absentee ballot, follow the instructions provided by the clerk for returning the ballot.)

NOTE: If you make a mistake, return your ballot to the election official and obtain a new ballot. Do not attempt to erase or correct any marks made in error.



VOTE BOTH FRONT AND BACK OF BALLOT

Run Date:

Last Printed: 9/10/\*

Trim

PER

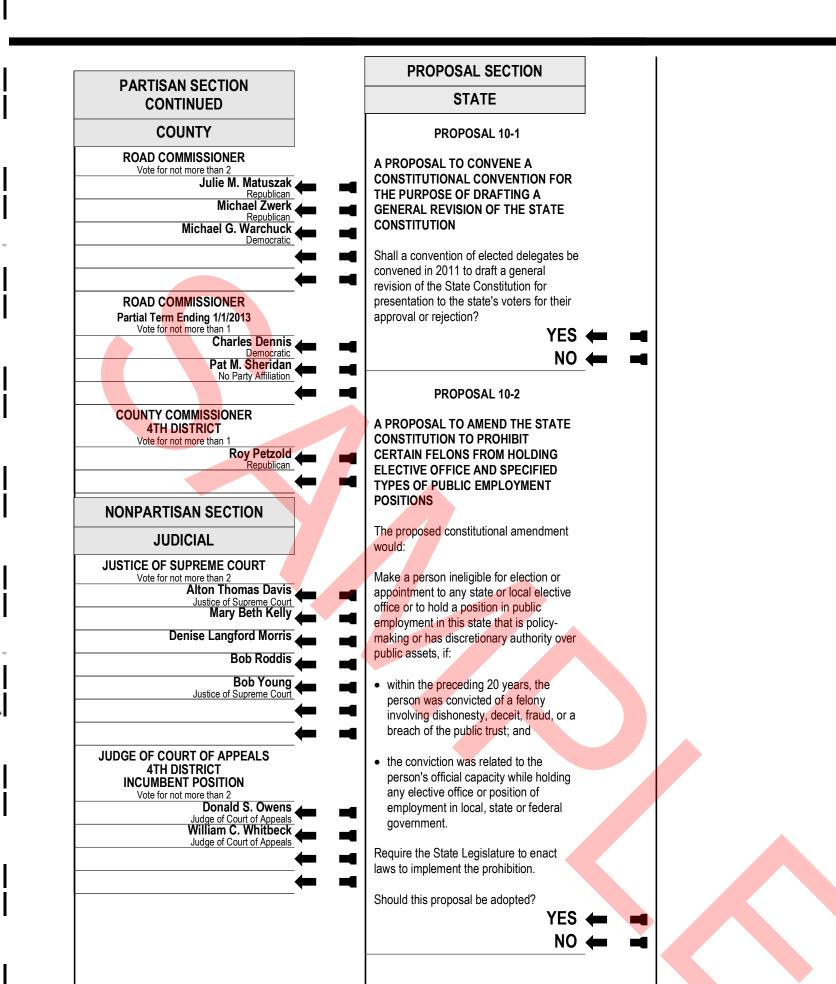
Score 3

Score 2


JrsNme

RunDate: RunDate

Last Printed: 9/10/\*



Trim



Trin

## **OFFICIAL BALLOT** General Election Tuesday, November 2, 2010 Tuscola County, Michigan Watertown Township, Precinct 1

TO VOTE: Complete the arrow opposite each choice as shown: -----

Trim

PER

Page-

IMPORTANT: To mark your ballot, use only a black or blue ink pen. DO NOT USE ANY OTHER INK COLOR!

- PARTISAN SECTION: To vote the partisan section of the ballot, you may cast a "straight ticket," a "split ticket" or a "mixed ticket."
  - Straight Ticket: Vote the party of your choice. Nothing further need be done in the partisan section.
- Split Ticket: You may vote a straight ticket AND vote for individual candidates of your choice.

Mixed Ticket: Vote for the individual candidates of your choice in each office.

NONPARTISAN and PROPOSAL SECTIONS of the ballot (if any) must be voted separately.

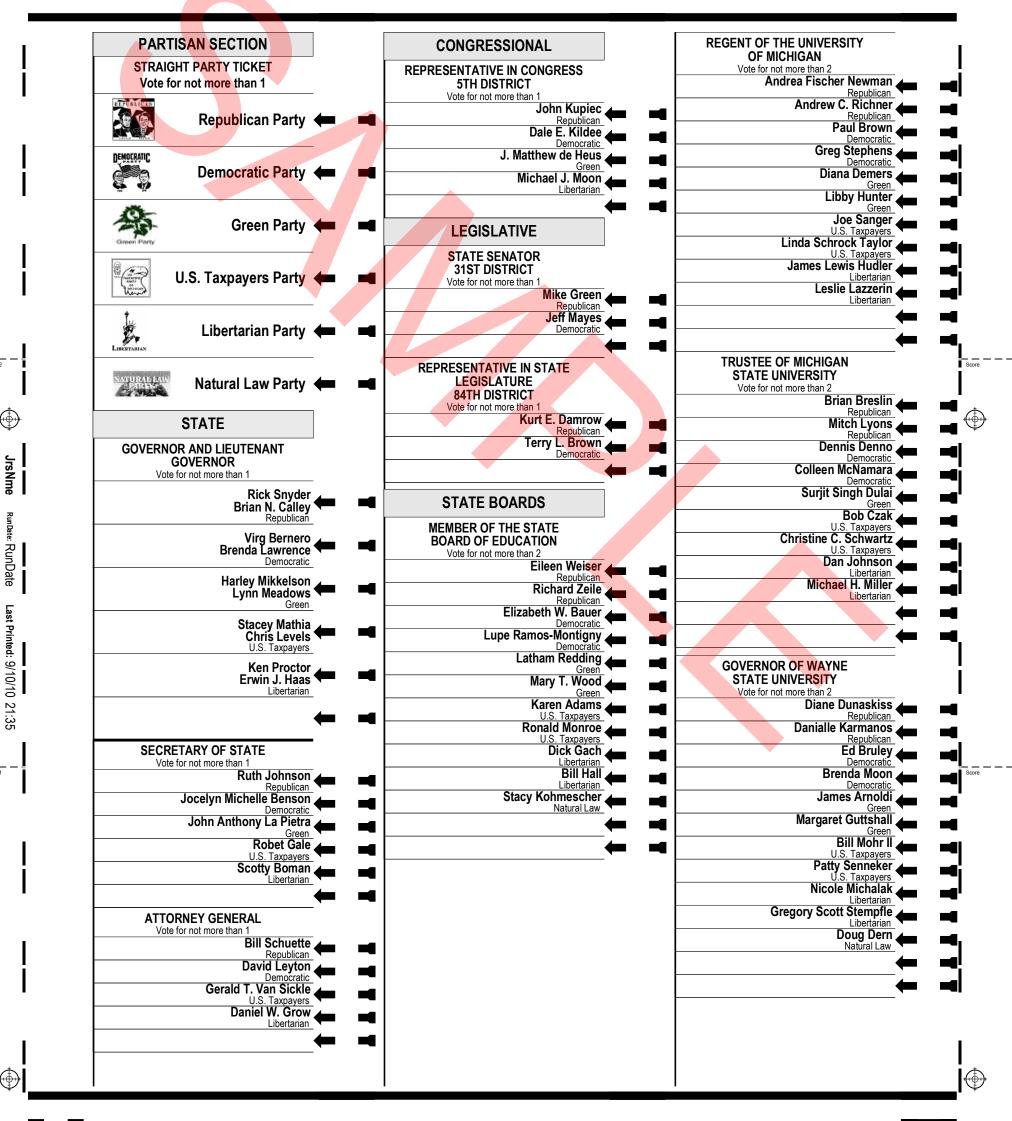
DO NOT vote for more candidates than indicated under each office title.

WRITE-IN CANDIDATES: To vote for a candidate whose name is not printed on the ballot, write or place the name of that candidate in the blank space provided and complete the arrow. This must be done even if you cast a straight party vote. Do not cast a write-in vote for a candidate whose name is already printed on the ballot for that office.

CHECK BOTH SIDES OF BALLOT: This ballot has two sides. Be certain to check the reverse side of the ballot.

WHEN YOU HAVE COMPLETED VOTING: Place the ballot in the secrecy sleeve so that votes cannot be seen and the numbered stub is visible. Return the ballot to the election official stationed at the tabulator. (If voting by absentee ballot, follow the instructions provided by the clerk for returning the ballot.)

NOTE: If you make a mistake, return your ballot to the election official and obtain a new ballot. Do not attempt to erase or correct any marks made in error.



VOTE BOTH FRONT AND BACK OF BALLOT

Run Date:

Trim

PER

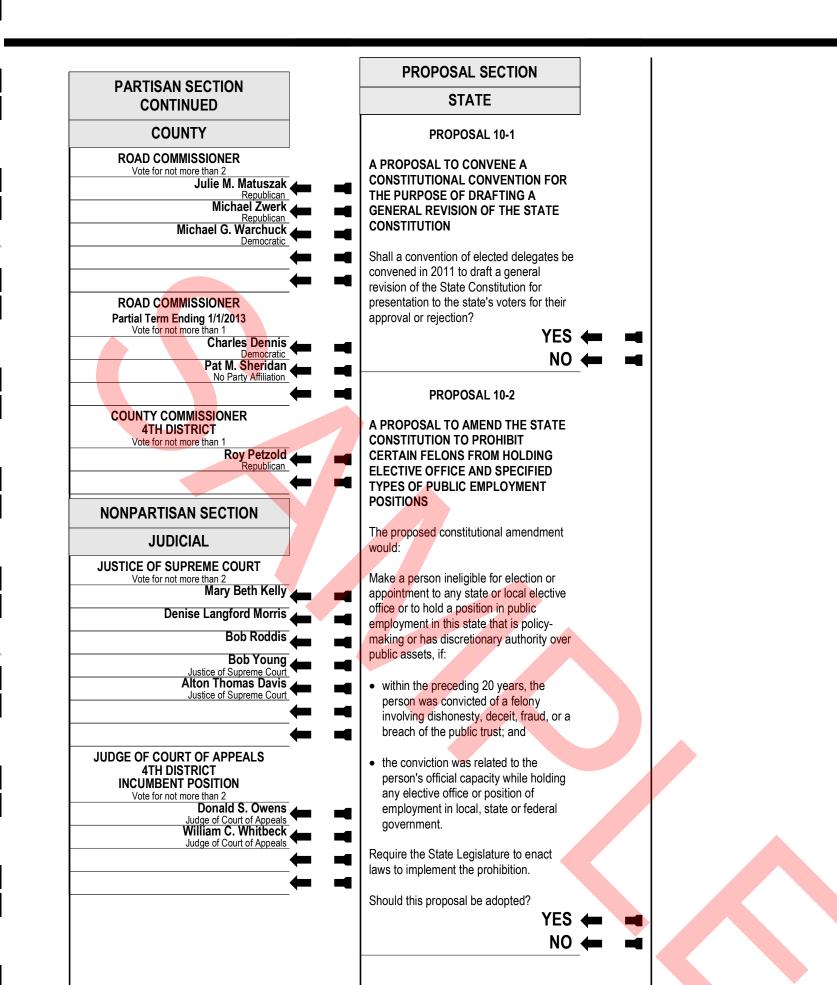
Score 3

Score 2


JrsNme

RunDate: RunDate

Last Printed: 9/10/\*



Trim



**OFFICIAL BALLOT** General Election Tuesday, November 2, 2010 Tuscola County, Michigan Wells Township, Precinct 1

TO VOTE: Complete the arrow opposite each choice as shown:

Trim

PER

Page-

IMPORTANT: To mark your ballot, use only a black or blue ink pen. DO NOT USE ANY OTHER INK COLOR!

- PARTISAN SECTION: To vote the partisan section of the ballot, you may cast a "straight ticket," a "split ticket" or a "mixed ticket."
- Straight Ticket: Vote the party of your choice. Nothing further need be done in the partisan section.
- Split Ticket: You may vote a straight ticket AND vote for individual candidates of your choice.

Mixed Ticket: Vote for the individual candidates of your choice in each office.

NONPARTISAN and PROPOSAL SECTIONS of the ballot (if any) must be voted separately.

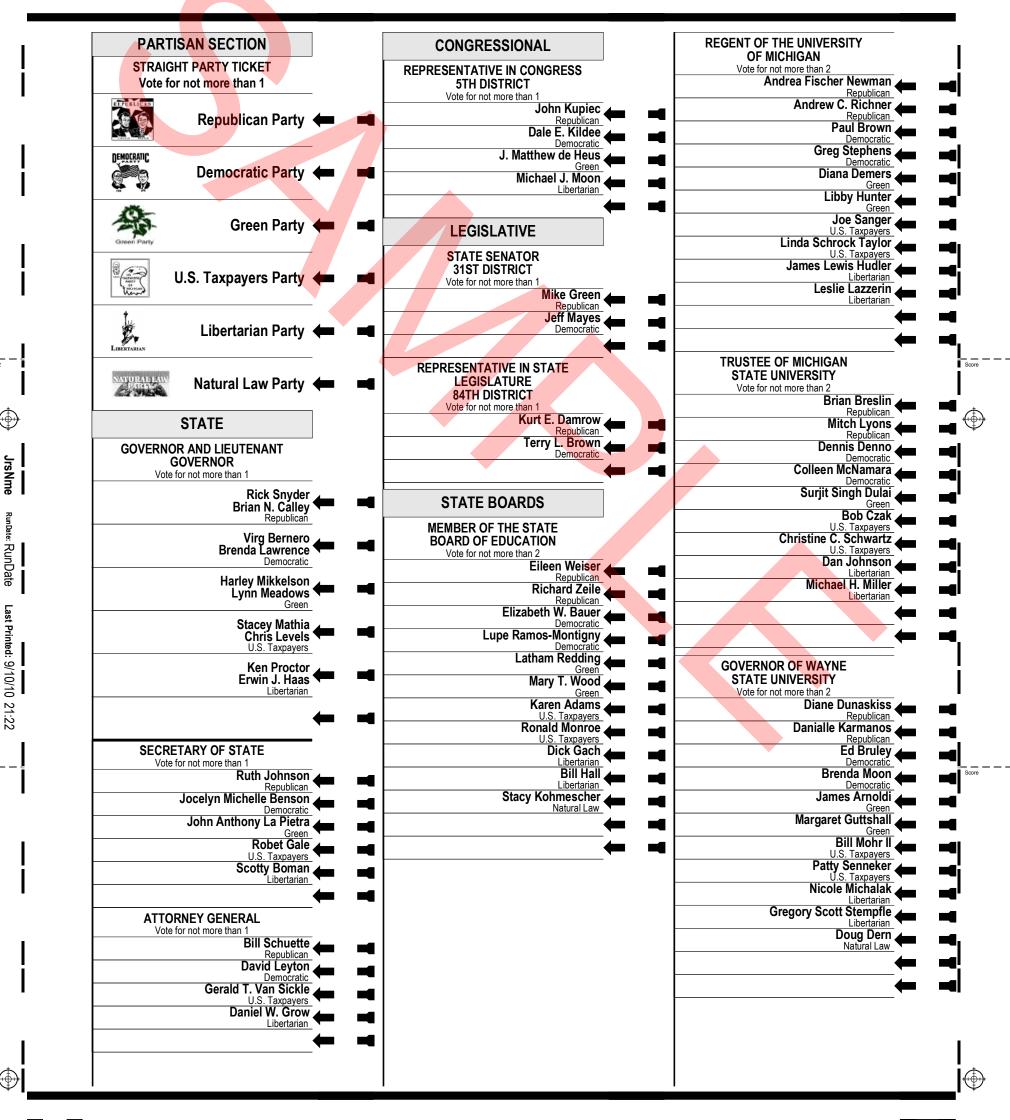
DO NOT vote for more candidates than indicated under each office title.

WRITE-IN CANDIDATES: To vote for a candidate whose name is not printed on the ballot, write or place the name of that candidate in the blank space provided and complete the arrow. This must be done even if you cast a straight party vote. Do not cast a write-in vote for a candidate whose name is already printed on the ballot for that office.

CHECK BOTH SIDES OF BALLOT: This ballot has two sides. Be certain to check the reverse side of the ballot.

WHEN YOU HAVE COMPLETED VOTING: Place the ballot in the secrecy sleeve so that votes cannot be seen and the numbered stub is visible. Return the ballot to the election official stationed at the tabulator. (If voting by absentee ballot, follow the instructions provided by the clerk for returning the ballot.)

NOTE: If you make a mistake, return your ballot to the election official and obtain a new ballot. Do not attempt to erase or correct any marks made in error.



Trin

VOTE BOTH FRONT AND BACK OF BALLOT

Run Date:

» RunDate

Last Printed: 9/10/\*

2

Trin

Optech

Trim

PER


Score 3


Score 2

JrsNme

RunDate: RunDate

Last Printed: 9/10/\*





Trin

Đ ō

റ

## **OFFICIAL BALLOT** General Election Tuesday, November 2, 2010 Tuscola County, Michigan Wisner Township, Precinct 1

TO VOTE: Complete the arrow opposite each choice as shown: -----

IMPORTANT: To mark your ballot, use only a black or blue ink pen. DO NOT USE ANY OTHER INK COLOR!

- PARTISAN SECTION: To vote the partisan section of the ballot, you may cast a "straight ticket," a "split ticket" or a "mixed ticket."
- Straight Ticket: Vote the party of your choice. Nothing further need be done in the partisan section.
- Split Ticket: You may vote a straight ticket AND vote for individual candidates of your choice.

Mixed Ticket: Vote for the individual candidates of your choice in each office.

NONPARTISAN and PROPOSAL SECTIONS of the ballot (if any) must be voted separately.


DO NOT vote for more candidates than indicated under each office title.

WRITE-IN CANDIDATES: To vote for a candidate whose name is not printed on the ballot, write or place the name of that candidate in the blank space provided and complete the arrow. This must be done even if you cast a straight party vote. Do not cast a write-in vote for a candidate whose name is already printed on the ballot for that office.

CHECK BOTH SIDES OF BALLOT: This ballot has two sides. Be certain to check the reverse side of the ballot.

WHEN YOU HAVE COMPLETED VOTING: Place the ballot in the secrecy sleeve so that votes cannot be seen and the numbered stub is visible. Return the ballot to the election official stationed at the tabulator. (If voting by absentee ballot, follow the instructions provided by the clerk for returning the ballot.)

NOTE: If you make a mistake, return your ballot to the election official and obtain a new ballot. Do not attempt to erase or correct any marks made in error.



Run Date:

Trim

PER

Page-

VOTE BOTH FRONT AND BACK OF BALLOT

Trim

PER


Score 3

Score 2


JrsNme

RunDate: RunDate

Last Printed: 9/10/\*



Trim



Trin

C

**OFFICIAL BALLOT** General Election Tuesday, November 2, 2010 Tuscola County, Michigan City of Caro, Precinct 1

TO VOTE: Complete the arrow opposite each choice as shown: -----

Trim

PER

Page-

IMPORTANT: To mark your ballot, use only a black or blue ink pen. DO NOT USE ANY OTHER INK COLOR!

PARTISAN SECTION: To vote the partisan section of the ballot, you may cast a "straight ticket," a "split ticket" or a "mixed ticket."

Straight Ticket: Vote the party of your choice. Nothing further need be done in the partisan section.

Split Ticket: You may vote a straight ticket AND vote for individual candidates of your choice.

Mixed Ticket: Vote for the individual candidates of your choice in each office.

NONPARTISAN and PROPOSAL SECTIONS of the ballot (if any) must be voted separately.

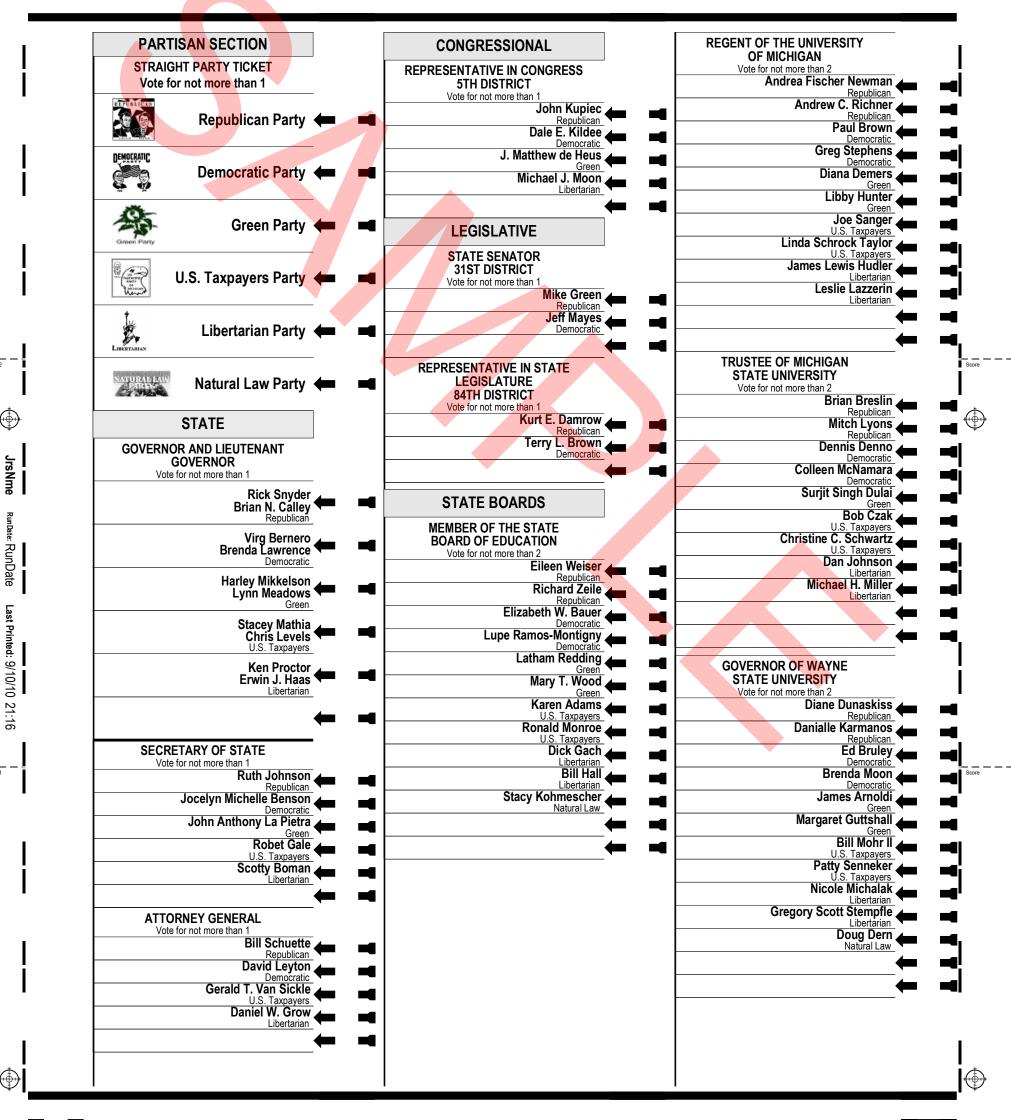
DO NOT vote for more candidates than indicated under each office title.

WRITE-IN CANDIDATES: To vote for a candidate whose name is not printed on the ballot, write or place the name of that candidate in the blank space provided and complete the arrow. This must be done even if you cast a straight party vote. Do not cast a write-in vote for a candidate whose name is already printed on the ballot for that office.

CHECK BOTH SIDES OF BALLOT: This ballot has two sides. Be certain to check the reverse side of the ballot.

WHEN YOU HAVE COMPLETED VOTING: Place the ballot in the secrecy sleeve so that votes cannot be seen and the numbered stub is visible. Return the ballot to the election official stationed at the tabulator. (If voting by absentee ballot, follow the instructions provided by the clerk for returning the ballot.)

NOTE: If you make a mistake, return your ballot to the election official and obtain a new ballot. Do not attempt to erase or correct any marks made in error.



VOTE BOTH FRONT AND BACK OF BALLOT

Run Date:

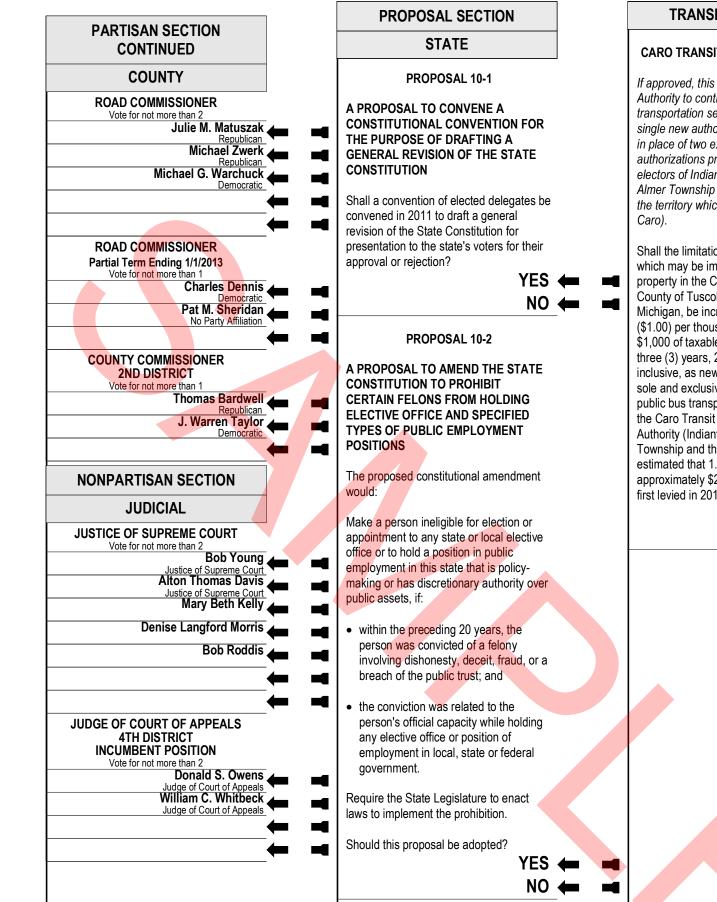
Trim

Score 3

Score 2

JrsNme

RunDate: RunDate



# TRANSIT AUTHORITY

Trin

Optech

## CARO TRANSIT MILLAGE PROPOSAL


If approved, this proposal will permit the Authority to continue to fund public transportation services by substituting a single new authorization in place of two existing millage authorizations previously approved by the electors of Indianfields Township and Almer Township (which included the territory which was the Village of Caro).

Shall the limitation on the amount of taxes which may be imposed on taxable property in the Caro Transit Authority, County of Tuscola, Michigan, be increased by One Dollar (\$1.00) per thousand dollars (\$1.00 per \$1,000 of taxable value) for a period of three (3) years, 2010 to 2012,

inclusive, as new additional millage for the sole and exclusive purpose of providing public bus transportation services within the Caro Transit

Authority (Indianfields Township, Almer Township and the City of Caro)? It is estimated that 1.00 mill would raise approximately \$231,524 when first levied in 2010.

YES



Trin

C

**OFFICIAL BALLOT** General Election Tuesday, November 2, 2010 Tuscola County, Michigan City of Caro, Precinct 2

TO VOTE: Complete the arrow opposite each choice as shown: -----

Trim

PER

Page-

IMPORTANT: To mark your ballot, use only a black or blue ink pen. DO NOT USE ANY OTHER INK COLOR!

PARTISAN SECTION: To vote the partisan section of the ballot, you may cast a "straight ticket," a "split ticket" or a "mixed ticket."

Straight Ticket: Vote the party of your choice. Nothing further need be done in the partisan section.

Split Ticket: You may vote a straight ticket AND vote for individual candidates of your choice.

Mixed Ticket: Vote for the individual candidates of your choice in each office.

NONPARTISAN and PROPOSAL SECTIONS of the ballot (if any) must be voted separately.


DO NOT vote for more candidates than indicated under each office title.

WRITE-IN CANDIDATES: To vote for a candidate whose name is not printed on the ballot, write or place the name of that candidate in the blank space provided and complete the arrow. This must be done even if you cast a straight party vote. Do not cast a write-in vote for a candidate whose name is already printed on the ballot for that office.

CHECK BOTH SIDES OF BALLOT: This ballot has two sides. Be certain to check the reverse side of the ballot.

WHEN YOU HAVE COMPLETED VOTING: Place the ballot in the secrecy sleeve so that votes cannot be seen and the numbered stub is visible. Return the ballot to the election official stationed at the tabulator. (If voting by absentee ballot, follow the instructions provided by the clerk for returning the ballot.)

NOTE: If you make a mistake, return your ballot to the election official and obtain a new ballot. Do not attempt to erase or correct any marks made in error.



VOTE BOTH FRONT AND BACK OF BALLOT

Run Date:

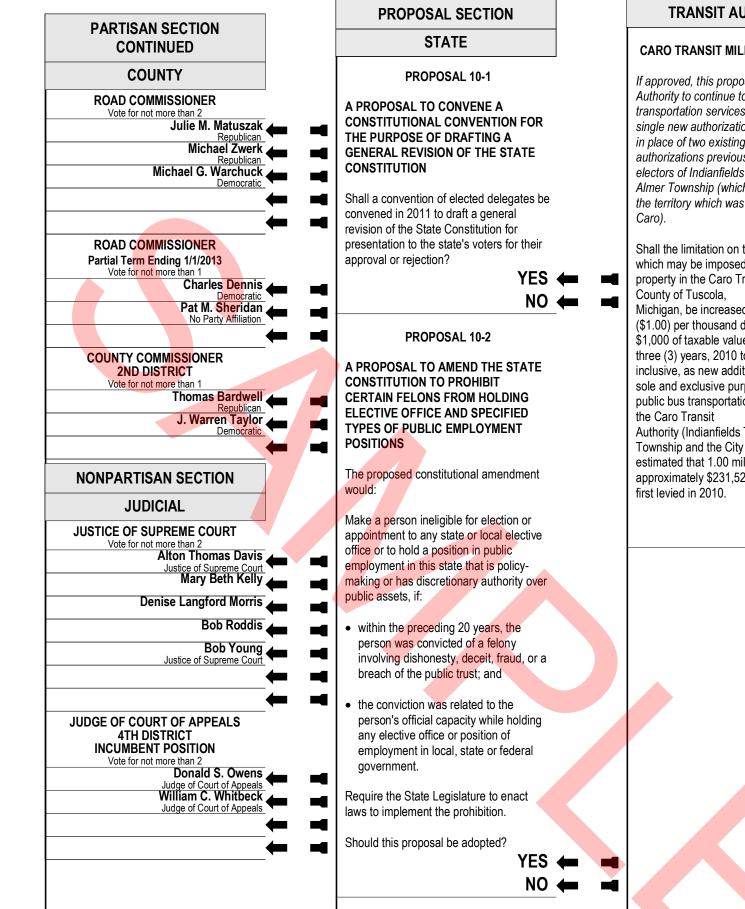
Trim

Score 3

Score 2

JrsNme

RunDate: RunDate



# **TRANSIT AUTHORITY**

Trin

Optech

## CARO TRANSIT MILLAGE PROPOSAL


If approved, this proposal will permit the Authority to continue to fund public transportation services by substituting a single new authorization in place of two existing millage authorizations previously approved by the electors of Indianfields Township and Almer Township (which included the territory which was the Village of

Shall the limitation on the amount of taxes which may be imposed on taxable property in the Caro Transit Authority, Michigan, be increased by One Dollar (\$1.00) per thousand dollars (\$1.00 per \$1,000 of taxable value) for a period of

three (3) years, 2010 to 2012, inclusive, as new additional millage for the sole and exclusive purpose of providing public bus transportation services within

Authority (Indianfields Township, Almer Township and the City of Caro)? It is estimated that 1.00 mill would raise approximately \$231,524 when

YES



**OFFICIAL BALLOT** General Election Tuesday, November 2, 2010 Tuscola County, Michigan City of Vassar, Precinct 1

TO VOTE: Complete the arrow opposite each choice as shown: -----

Trim

PER

Page-

IMPORTANT: To mark your ballot, use only a black or blue ink pen. DO NOT USE ANY OTHER INK COLOR!

PARTISAN SECTION: To vote the partisan section of the ballot, you may cast a "straight ticket," a "split ticket" or a "mixed ticket."

Straight Ticket: Vote the party of your choice. Nothing further need be done in the partisan section.

Split Ticket: You may vote a straight ticket AND vote for individual candidates of your choice.

Mixed Ticket: Vote for the individual candidates of your choice in each office.

NONPARTISAN and PROPOSAL SECTIONS of the ballot (if any) must be voted separately.


DO NOT vote for more candidates than indicated under each office title.

WRITE-IN CANDIDATES: To vote for a candidate whose name is not printed on the ballot, write or place the name of that candidate in the blank space provided and complete the arrow. This must be done even if you cast a straight party vote. Do not cast a write-in vote for a candidate whose name is already printed on the ballot for that office.

CHECK BOTH SIDES OF BALLOT: This ballot has two sides. Be certain to check the reverse side of the ballot.

WHEN YOU HAVE COMPLETED VOTING: Place the ballot in the secrecy sleeve so that votes cannot be seen and the numbered stub is visible. Return the ballot to the election official stationed at the tabulator. (If voting by absentee ballot, follow the instructions provided by the clerk for returning the ballot.)

NOTE: If you make a mistake, return your ballot to the election official and obtain a new ballot. Do not attempt to erase or correct any marks made in error.



C

Trin

VOTE BOTH FRONT AND BACK OF BALLOT

Run Date:

Last Printed: 9/10/\*

Trin

Optech

Trim

PER

Score 3

Score 2

JrsNme

RunDate: RunDate

Last Printed: 9/10/1

